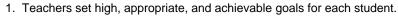
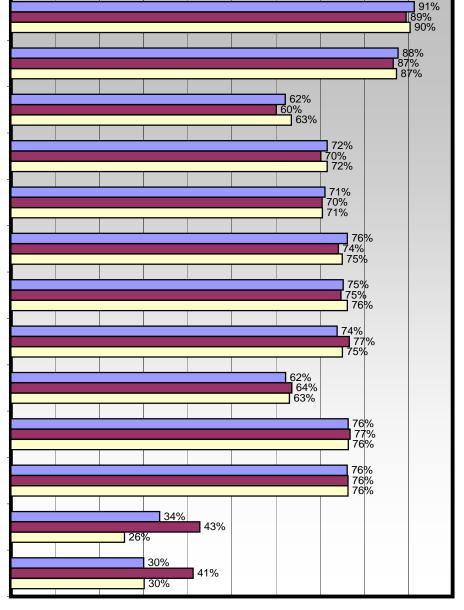
Climate Survey Results: for the Years 2006, 2007 and 2008 Items 1 to 13 for All Schools

Percentage Who Responded Strongly Agree or Agree





- 2. School personnel sent good example for students at this school.
- 3. An atmosphere of respect, trust, and pride towards adult exists and this school.
- 4. There is open communication among parents/guardians, faculty and administrators.
 - 5. Teachers and administrators work well together at this school.
 - 6. We have fully implemented Professional Learning Communities.
 - 7. This school campus safe.
 - 8. This school campuses is kept clean and attractive.
 - 9. Schoolwide rules are enforced with fairness by school administrators.
 - 10. Principal and assistant principals listen to my concerns.
 - 11. Adequate instructional materials are available in the school.
 - 12. Quality leadership is provided by the Superintendent.
 - 13. Quality leadership is provided by the School Board.



■ Year 2006 ■ Year 2007 □ Year 2008 School Years

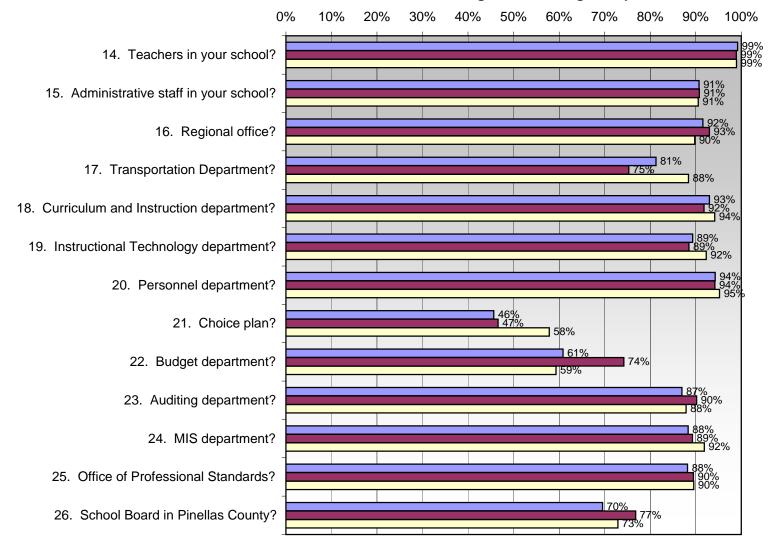
Climate Survey Results: for the Years 2006, 2007 and 2008 Items 14 to 26 for All Schools

■ Year 2006

■ Year 2007

□ Year 2008

Percentage Who Responded A, B, or C When Grading the Following Groups



SUMMARY RESULTS for ALL SCHOOLS

	Strong	ly Agree	Ag	ree	Neı	ıtral	Disa	igree	Strongly	Disagree
	Count	Row N %	Count	Row N %	Count	Row N %	Count	Row N %	Count	Row N %
1. Teachers set high, appropriate, and achievable goals for each student.	4,254	49.0%	3,597	41.4%	606	7.0%	197	2.3%	34	0.4%
2. School personnel sent good example for students at this school.	3,765	43.1%	3,856	44.2%	750	8.6%	302	3.5%	58	0.7%
3. An atmosphere of respect, trust, and pride towards adult exists and this school.	2,382	27.4%	3,141	36.1%	1,373	15.8%	1,264	14.5%	539	6.2%
4. There is open communication among parents/guardians, faculty and administrators.	2,459	28.3%	3,756	43.3%	1,373	15.8%	819	9.4%	274	3.2%
5. Teachers and administrators work well together at this school.	2,665	30.7%	3,465	39.9%	1,397	16.1%	811	9.3%	356	4.1%
6. We have fully implemented Professional Learning Communities.	2,983	35.0%	3,414	40.0%	1,365	16.0%	566	6.6%	201	2.4%
7. This school campus safe.	2,986	34.2%	3,662	42.0%	1,060	12.1%	739	8.5%	280	3.2%
8. This school campuses is kept clean and attractive.	3,336	38.1%	3,233	36.9%	1,023	11.7%	809	9.2%	351	4.0%
9. Schoolwide rules are enforced with fairness by school administrators.	2,289	26.4%	3,182	36.7%	1,330	15.3%	1,282	14.8%	594	6.8%
10. Principal and assistant principals listen to my concerns.	3,450	39.7%	3,194	36.7%	1,052	12.1%	653	7.5%	349	4.0%
11. Adequate instructional materials are available in the school.	2,970	34.9%	3,528	41.4%	1,207	14.2%	651	7.6%	158	1.9%
12. Quality leadership is provided by the Superintendent.	554	6.5%	1,637	19.2%	2,758	32.4%	1,941	22.8%	1,626	19.1%
13. Quality leadership is provided by the School Board.	511	6.0%	2,060	24.2%	3,384	39.7%	1,644	19.3%	922	10.8%

		A		В		C]	D		F
	Count	Row N %								
14. Teachers in your school?	4,926	56.6%	2,986	34.3%	701	8.1%	77	0.9%	16	0.2%
15. Administrative staff in your school?	3,735	43.1%	2,719	31.4%	1,395	16.1%	548	6.3%	271	3.1%
16. Regional office?	1,193	15.3%	2,837	36.5%	2,950	37.9%	586	7.5%	209	2.7%
17. Transportation Department?	993	12.6%	2,927	37.1%	3,060	38.8%	669	8.5%	245	3.1%
18. Curriculum and Instruction department?	1,799	22.4%	3,584	44.7%	2,164	27.0%	379	4.7%	89	1.1%
19. Instructional Technology department?	1,963	24.5%	3,303	41.3%	2,119	26.5%	466	5.8%	151	1.9%
20. Personnel department?	1,936	24.3%	3,583	44.9%	2,071	26.0%	260	3.3%	122	1.5%
21. Choice plan?	419	5.3%	1,339	16.8%	2,849	35.8%	1,669	20.9%	1,692	21.2%
22. Budget department?	467	6.1%	1,244	16.1%	2,863	37.1%	1,597	20.7%	1,539	20.0%
23. Auditing department?	719	10.1%	1,889	26.5%	3,650	51.3%	517	7.3%	346	4.9%
24. MIS department?	763	11.2%	1,974	29.1%	3,505	51.6%	346	5.1%	206	3.0%
25. Office of Professional Standards?	1,073	14.5%	2,619	35.5%	2,925	39.6%	464	6.3%	306	4.1%
26. School Board in Pinellas County?	566	6.9%	2,172	26.5%	3,230	39.5%	1,366	16.7%	853	10.4%

	Very Well		W	ell	Unsatist	actorily	Very Unsatisfactorily	
	Count	Row N %	Count	Row N %	Count	Row N %	Count	Row N %
27. If you're school was included in year one of the "refresh" how well did the process go at your school?	1,668	26.4%	3,858	60.9%	633	10.0%	171	2.7%

	Very Extensively		Exten	sively	Some	ewhat	Not A	At All
	Count	Row N %	Count	Row N %	Count	Row N %	Count	Row N %
28. To what extent does your school use currently available technology	1,865	22.4%	4,158	50.0%	2,259	27.2%	32	0.4%
29. Is the behavior of your students on campus better?	549	6.8%	2,272	28.1%	3,695	45.7%	1,574	19.5%
30. To what extent has faculty and staff morale improved on your campus?	498	6.3%	2,210	27.9%	2,923	36.9%	2,297	29.0%

SCHOOL	ANONA	Count
SCHOOL	ELEM	35

	Strong	gly Agree	A	gree	Ne	utral	Dis	sagree	Strongl	y Disagree
	Count	Row N %	Count	Row N %	Count	Row N %	Count	Row N %	Count	Row N %
1. Teachers set high, appropriate, and achievable goals for each student.	27	79.4%	7	20.6%	0	0.0%	0	0.0%	0	0.0%
2. School personnel sent good example for students at this school.	27	79.4%	7	20.6%	0	0.0%	0	0.0%	0	0.0%
3. An atmosphere of respect, trust, and pride towards adult exists and this school.	20	58.8%	12	35.3%	1	2.9%	1	2.9%	0	0.0%
4. There is open communication among parents/guardians, faculty and administrators.	22	64.7%	8	23.5%	3	8.8%	1	2.9%	0	0.0%
5. Teachers and administrators work well together at this school.	23	69.7%	8	24.2%	1	3.0%	1	3.0%	0	0.0%
6. We have fully implemented Professional Learning Communities.	20	60.6%	9	27.3%	3	9.1%	1	3.0%	0	0.0%
7. This school campus safe.	21	61.8%	13	38.2%	0	0.0%	0	0.0%	0	0.0%
8. This school campuses is kept clean and attractive.	26	74.3%	8	22.9%	0	0.0%	1	2.9%	0	0.0%
9. Schoolwide rules are enforced with fairness by school administrators.	19	55.9%	12	35.3%	0	0.0%	2	5.9%	1	2.9%
10. Principal and assistant principals listen to my concerns.	22	66.7%	9	27.3%	2	6.1%	0	0.0%	0	0.0%
11. Adequate instructional materials are available in the school.	14	43.8%	15	46.9%	2	6.3%	1	3.1%	0	0.0%
12. Quality leadership is provided by the Superintendent.	2	5.9%	5	14.7%	17	50.0%	7	20.6%	3	8.8%
13. Quality leadership is provided by the School Board.	2	5.9%	9	26.5%	16	47.1%	7	20.6%	0	0.0%

		A		В		C		D		F
	Count	Row N %								
14. Teachers in your school?	29	85.3%	4	11.8%	1	2.9%	0	0.0%	0	0.0%
15. Administrative staff in your school?	25	73.5%	4	11.8%	4	11.8%	1	2.9%	0	0.0%
16. Regional office?	9	29.0%	13	41.9%	8	25.8%	1	3.2%	0	0.0%
17. Transportation Department?	3	10.0%	14	46.7%	12	40.0%	1	3.3%	0	0.0%
18. Curriculum and Instruction department?	6	20.0%	14	46.7%	9	30.0%	1	3.3%	0	0.0%
19. Instructional Technology department?	6	19.4%	11	35.5%	9	29.0%	5	16.1%	0	0.0%
20. Personnel department?	6	18.8%	18	56.3%	8	25.0%	0	0.0%	0	0.0%
21. Choice plan?	1	3.2%	7	22.6%	13	41.9%	5	16.1%	5	16.1%
22. Budget department?	3	10.3%	7	24.1%	16	55.2%	3	10.3%	0	0.0%
23. Auditing department?	4	14.8%	10	37.0%	12	44.4%	1	3.7%	0	0.0%
24. MIS department?	5	20.0%	5	20.0%	14	56.0%	1	4.0%	0	0.0%
25. Office of Professional Standards?	7	24.1%	10	34.5%	11	37.9%	1	3.4%	0	0.0%
26. School Board in Pinellas County?	3	10.0%	6	20.0%	18	60.0%	3	10.0%	0	0.0%

	Ver	y Well	1	Vell	Unsatisfactorily		Very Uns	atisfactorily
	Count	Row N %	Count	Row N %	Count	Row N %	Count	Row N %
27. If you're school was included in year one of the "refresh" how well did the process go at your school?	4	17.4%	18	78.3%	0	0.0%	1	4.3%

	Very Extensively		Exte	ensively	Som	ewhat	Not At All	
	Count	Row N %	Count	Row N %	Count	Row N %	Count	Row N %
28. To what extent does your school use currently available technology	2	6.7%	20	66.7%	8	26.7%	0	0.0%
29. Is the behavior of your students on campus better?	1	3.6%	11	39.3%	14	50.0%	2	7.1%
30. To what extent has faculty and staff morale improved on your campus?	1	3.7%	10	37.0%	12	44.4%	4	14.8%

SCHOOL	AZALEA	Count
SCHOOL	ELEM	44

	Strong	ly Agree	A	gree	Ne	utral	Dis	sagree	Strongl	y Disagree
	Count	Row N %	Count	Row N %	Count	Row N %	Count	Row N %	Count	Row N %
1. Teachers set high, appropriate, and achievable goals for each student.	26	60.5%	15	34.9%	1	2.3%	1	2.3%	0	0.0%
2. School personnel sent good example for students at this school.	28	63.6%	12	27.3%	3	6.8%	1	2.3%	0	0.0%
3. An atmosphere of respect, trust, and pride towards adult exists and this school.	16	36.4%	21	47.7%	5	11.4%	1	2.3%	1	2.3%
4. There is open communication among parents/guardians, faculty and administrators.	15	34.1%	23	52.3%	5	11.4%	0	0.0%	1	2.3%
5. Teachers and administrators work well together at this school.	23	52.3%	17	38.6%	3	6.8%	0	0.0%	1	2.3%
6. We have fully implemented Professional Learning Communities.	22	51.2%	18	41.9%	1	2.3%	2	4.7%	0	0.0%
7. This school campus safe.	21	47.7%	20	45.5%	3	6.8%	0	0.0%	0	0.0%
8. This school campuses is kept clean and attractive.	20	45.5%	16	36.4%	4	9.1%	3	6.8%	1	2.3%
9. Schoolwide rules are enforced with fairness by school administrators.	18	41.9%	18	41.9%	4	9.3%	3	7.0%	0	0.0%
10. Principal and assistant principals listen to my concerns.	29	65.9%	11	25.0%	3	6.8%	0	0.0%	1	2.3%
11. Adequate instructional materials are available in the school.	19	43.2%	17	38.6%	6	13.6%	2	4.5%	0	0.0%
12. Quality leadership is provided by the Superintendent.	0	0.0%	7	15.9%	14	31.8%	13	29.5%	10	22.7%
13. Quality leadership is provided by the School Board.	0	0.0%	10	22.7%	18	40.9%	12	27.3%	4	9.1%

		A		В		C		D		F
	Count	Row N %								
14. Teachers in your school?	30	68.2%	13	29.5%	1	2.3%	0	0.0%	0	0.0%
15. Administrative staff in your school?	31	70.5%	11	25.0%	1	2.3%	1	2.3%	0	0.0%
16. Regional office?	7	17.5%	13	32.5%	19	47.5%	1	2.5%	0	0.0%
17. Transportation Department?	6	16.2%	9	24.3%	16	43.2%	5	13.5%	1	2.7%
18. Curriculum and Instruction department?	2	4.9%	19	46.3%	17	41.5%	3	7.3%	0	0.0%
19. Instructional Technology department?	8	21.1%	17	44.7%	10	26.3%	3	7.9%	0	0.0%
20. Personnel department?	8	21.6%	16	43.2%	12	32.4%	1	2.7%	0	0.0%
21. Choice plan?	1	2.6%	5	13.2%	21	55.3%	7	18.4%	4	10.5%
22. Budget department?	3	7.9%	4	10.5%	20	52.6%	7	18.4%	4	10.5%
23. Auditing department?	3	8.1%	6	16.2%	23	62.2%	4	10.8%	1	2.7%
24. MIS department?	2	6.1%	5	15.2%	24	72.7%	1	3.0%	1	3.0%
25. Office of Professional Standards?	4	11.4%	9	25.7%	18	51.4%	2	5.7%	2	5.7%
26. School Board in Pinellas County?	0	0.0%	8	19.5%	18	43.9%	9	22.0%	6	14.6%

	Ver	y Well Well		Unsatisfactorily		Very Unsatisfactor		
	Count	Row N %	Count	Row N %	Count	Row N %	Count	Row N %
27. If you're school was included in year one of the "refresh" how well did the process go at your school?	15	36.6%	24	58.5%	2	4.9%	0	0.0%

	Very E	xtensively	Exte	ensively	Som	ewhat	Not At All	
	Count	Row N %	Count	Row N %	Count	Row N %	Count	Row N %
28. To what extent does your school use currently available technology	12	27.9%	29	67.4%	2	4.7%	0	0.0%
29. Is the behavior of your students on campus better?	2	4.5%	19	43.2%	21	47.7%	2	4.5%
30. To what extent has faculty and staff morale improved on your campus?	1	2.5%	13	32.5%	18	45.0%	8	20.0%

SCHOOL	AZALEA	Count
SCHOOL	MIDDLE	55

	Strong	gly Agree	A	gree	Ne	utral	Dis	sagree	Strongl	y Disagree
	Count	Row N %	Count	Row N %	Count	Row N %	Count	Row N %	Count	Row N %
1. Teachers set high, appropriate, and achievable goals for each student.	13	23.6%	31	56.4%	6	10.9%	5	9.1%	0	0.0%
2. School personnel sent good example for students at this school.	7	12.7%	28	50.9%	14	25.5%	4	7.3%	2	3.6%
3. An atmosphere of respect, trust, and pride towards adult exists and this school.	5	9.1%	9	16.4%	12	21.8%	20	36.4%	9	16.4%
4. There is open communication among parents/guardians, faculty and administrators.	3	5.5%	14	25.5%	17	30.9%	17	30.9%	4	7.3%
5. Teachers and administrators work well together at this school.	2	3.6%	13	23.6%	17	30.9%	17	30.9%	6	10.9%
6. We have fully implemented Professional Learning Communities.	5	9.1%	21	38.2%	14	25.5%	13	23.6%	2	3.6%
7. This school campus safe.	4	7.3%	15	27.3%	15	27.3%	19	34.5%	2	3.6%
8. This school campuses is kept clean and attractive.	18	32.7%	26	47.3%	5	9.1%	5	9.1%	1	1.8%
9. Schoolwide rules are enforced with fairness by school administrators.	1	1.8%	12	21.8%	10	18.2%	20	36.4%	12	21.8%
10. Principal and assistant principals listen to my concerns.	3	5.5%	18	32.7%	20	36.4%	8	14.5%	6	10.9%
11. Adequate instructional materials are available in the school.	5	9.3%	18	33.3%	12	22.2%	16	29.6%	3	5.6%
12. Quality leadership is provided by the Superintendent.	1	1.8%	5	9.1%	22	40.0%	10	18.2%	17	30.9%
13. Quality leadership is provided by the School Board.	1	1.8%	6	10.9%	27	49.1%	10	18.2%	11	20.0%

		A		В		C		D		F
	Count	Row N %								
14. Teachers in your school?	17	30.9%	25	45.5%	12	21.8%	1	1.8%	0	0.0%
15. Administrative staff in your school?	6	10.9%	13	23.6%	19	34.5%	12	21.8%	5	9.1%
16. Regional office?	3	6.0%	13	26.0%	27	54.0%	4	8.0%	3	6.0%
17. Transportation Department?	4	8.2%	18	36.7%	22	44.9%	4	8.2%	1	2.0%
18. Curriculum and Instruction department?	5	10.0%	25	50.0%	14	28.0%	4	8.0%	2	4.0%
19. Instructional Technology department?	6	11.5%	14	26.9%	21	40.4%	8	15.4%	3	5.8%
20. Personnel department?	10	19.6%	22	43.1%	18	35.3%	0	0.0%	1	2.0%
21. Choice plan?	2	3.9%	6	11.8%	18	35.3%	13	25.5%	12	23.5%
22. Budget department?	2	4.0%	3	6.0%	15	30.0%	10	20.0%	20	40.0%
23. Auditing department?	2	4.2%	9	18.8%	27	56.3%	2	4.2%	8	16.7%
24. MIS department?	3	6.4%	9	19.1%	25	53.2%	3	6.4%	7	14.9%
25. Office of Professional Standards?	5	9.8%	9	17.6%	23	45.1%	7	13.7%	7	13.7%
26. School Board in Pinellas County?	3	5.7%	8	15.1%	28	52.8%	7	13.2%	7	13.2%

	Ver	y Well						
	Count	Row N %						
27. If you're school was included in year one of the "refresh" how well did the process go at your school?	7	16.3%	19	44.2%	8	18.6%	9	20.9%

	Very E	xtensively	Exte	ensively	Som	ewhat	Not At All	
	Count	Row N %	Count	Row N %	Count	Row N %	Count	Row N %
28. To what extent does your school use currently available technology	3	5.6%	12	22.2%	38	70.4%	1	1.9%
29. Is the behavior of your students on campus better?	0	0.0%	4	7.4%	21	38.9%	29	53.7%
30. To what extent has faculty and staff morale improved on your campus?	1	2.0%	6	12.0%	17	34.0%	26	52.0%

SCHOOL BARDMOOR ELEM 53

	Strong	gly Agree	A	gree	Ne	utral	Dis	sagree	Strongl	y Disagree
	Count	Row N %	Count	Row N %	Count	Row N %	Count	Row N %	Count	Row N %
1. Teachers set high, appropriate, and achievable goals for each student.	35	66.0%	16	30.2%	2	3.8%	0	0.0%	0	0.0%
2. School personnel sent good example for students at this school.	23	43.4%	28	52.8%	1	1.9%	1	1.9%	0	0.0%
3. An atmosphere of respect, trust, and pride towards adult exists and this school.	15	28.3%	22	41.5%	9	17.0%	4	7.5%	3	5.7%
4. There is open communication among parents/guardians, faculty and administrators.	10	18.9%	27	50.9%	9	17.0%	5	9.4%	2	3.8%
5. Teachers and administrators work well together at this school.	8	15.4%	24	46.2%	11	21.2%	5	9.6%	4	7.7%
6. We have fully implemented Professional Learning Communities.	28	52.8%	17	32.1%	7	13.2%	0	0.0%	1	1.9%
7. This school campus safe.	29	54.7%	21	39.6%	0	0.0%	2	3.8%	1	1.9%
8. This school campuses is kept clean and attractive.	15	28.3%	25	47.2%	6	11.3%	4	7.5%	3	5.7%
9. Schoolwide rules are enforced with fairness by school administrators.	10	18.9%	19	35.8%	9	17.0%	11	20.8%	4	7.5%
10. Principal and assistant principals listen to my concerns.	12	22.6%	27	50.9%	5	9.4%	7	13.2%	2	3.8%
11. Adequate instructional materials are available in the school.	14	26.4%	31	58.5%	5	9.4%	2	3.8%	1	1.9%
12. Quality leadership is provided by the Superintendent.	2	3.8%	20	38.5%	16	30.8%	10	19.2%	4	7.7%
13. Quality leadership is provided by the School Board.	3	5.8%	21	40.4%	19	36.5%	7	13.5%	2	3.8%

		A		В		C		D		F
	Count	Row N %								
14. Teachers in your school?	30	56.6%	22	41.5%	1	1.9%	0	0.0%	0	0.0%
15. Administrative staff in your school?	13	24.5%	22	41.5%	14	26.4%	3	5.7%	1	1.9%
16. Regional office?	2	4.4%	17	37.8%	25	55.6%	0	0.0%	1	2.2%
17. Transportation Department?	6	12.5%	23	47.9%	15	31.3%	4	8.3%	0	0.0%
18. Curriculum and Instruction department?	9	18.4%	25	51.0%	15	30.6%	0	0.0%	0	0.0%
19. Instructional Technology department?	6	13.3%	15	33.3%	18	40.0%	2	4.4%	4	8.9%
20. Personnel department?	15	31.3%	18	37.5%	15	31.3%	0	0.0%	0	0.0%
21. Choice plan?	4	9.1%	10	22.7%	19	43.2%	6	13.6%	5	11.4%
22. Budget department?	2	4.9%	9	22.0%	22	53.7%	7	17.1%	1	2.4%
23. Auditing department?	3	9.1%	10	30.3%	18	54.5%	2	6.1%	0	0.0%
24. MIS department?	3	10.3%	8	27.6%	18	62.1%	0	0.0%	0	0.0%
25. Office of Professional Standards?	7	18.4%	19	50.0%	12	31.6%	0	0.0%	0	0.0%
26. School Board in Pinellas County?	4	8.5%	14	29.8%	20	42.6%	9	19.1%	0	0.0%

	Ver	y Well	1	Vell	Unsatis	sfactorily	Very Unsa	atisfactorily
	Count	Row N %	Count	Row N %	Count	Row N %	Count	Row N %
27. If you're school was included in year one of the "refresh" how well did the process go at your school?	20	43.5%	25	54.3%	1	2.2%	0	0.0%

	Very E	xtensively	Exte	ensively	Som	ewhat	Not At All	
	Count	Row N %	Count	Row N %	Count	Row N %	Count	Row N %
28. To what extent does your school use currently available technology	10	19.6%	26	51.0%	15	29.4%	0	0.0%
29. Is the behavior of your students on campus better?	0	0.0%	10	19.6%	25	49.0%	16	31.4%
30. To what extent has faculty and staff morale improved on your campus?	1	2.0%	9	18.4%	18	36.7%	21	42.9%

SCHOOL	LARGO	Count
SCHOOL	MID	87

	Strong	ly Agree	A	gree	Ne	utral	Dis	sagree	Strongl	y Disagree
	Count	Row N %	Count	Row N %	Count	Row N %	Count	Row N %	Count	Row N %
1. Teachers set high, appropriate, and achievable goals for each student.	38	43.7%	43	49.4%	6	6.9%	0	0.0%	0	0.0%
2. School personnel sent good example for students at this school.	43	49.4%	41	47.1%	3	3.4%	0	0.0%	0	0.0%
3. An atmosphere of respect, trust, and pride towards adult exists and this school.	26	30.2%	50	58.1%	7	8.1%	2	2.3%	1	1.2%
4. There is open communication among parents/guardians, faculty and administrators.	34	39.1%	45	51.7%	6	6.9%	2	2.3%	0	0.0%
5. Teachers and administrators work well together at this school.	36	41.4%	44	50.6%	7	8.0%	0	0.0%	0	0.0%
6. We have fully implemented Professional Learning Communities.	30	34.5%	40	46.0%	15	17.2%	1	1.1%	1	1.1%
7. This school campus safe.	36	41.4%	40	46.0%	7	8.0%	3	3.4%	1	1.1%
8. This school campuses is kept clean and attractive.	55	63.2%	29	33.3%	1	1.1%	2	2.3%	0	0.0%
9. Schoolwide rules are enforced with fairness by school administrators.	28	32.2%	49	56.3%	4	4.6%	4	4.6%	2	2.3%
10. Principal and assistant principals listen to my concerns.	37	42.5%	48	55.2%	0	0.0%	2	2.3%	0	0.0%
11. Adequate instructional materials are available in the school.	33	37.9%	38	43.7%	15	17.2%	1	1.1%	0	0.0%
12. Quality leadership is provided by the Superintendent.	2	2.3%	15	17.4%	23	26.7%	13	15.1%	33	38.4%
13. Quality leadership is provided by the School Board.	3	3.5%	21	24.4%	28	32.6%	21	24.4%	13	15.1%

		A		В		C		D		F
	Count	Row N %								
14. Teachers in your school?	58	66.7%	26	29.9%	3	3.4%	0	0.0%	0	0.0%
15. Administrative staff in your school?	48	55.2%	33	37.9%	6	6.9%	0	0.0%	0	0.0%
16. Regional office?	13	16.0%	28	34.6%	27	33.3%	9	11.1%	4	4.9%
17. Transportation Department?	16	20.3%	28	35.4%	27	34.2%	6	7.6%	2	2.5%
18. Curriculum and Instruction department?	25	31.6%	33	41.8%	18	22.8%	3	3.8%	0	0.0%
19. Instructional Technology department?	25	30.9%	29	35.8%	23	28.4%	3	3.7%	1	1.2%
20. Personnel department?	23	28.0%	37	45.1%	17	20.7%	4	4.9%	1	1.2%
21. Choice plan?	7	8.9%	13	16.5%	19	24.1%	19	24.1%	21	26.6%
22. Budget department?	6	7.9%	9	11.8%	18	23.7%	20	26.3%	23	30.3%
23. Auditing department?	10	15.2%	14	21.2%	30	45.5%	6	9.1%	6	9.1%
24. MIS department?	15	23.4%	16	25.0%	24	37.5%	6	9.4%	3	4.7%
25. Office of Professional Standards?	12	16.9%	23	32.4%	24	33.8%	9	12.7%	3	4.2%
26. School Board in Pinellas County?	5	6.1%	16	19.5%	32	39.0%	19	23.2%	10	12.2%

	Very Well			Well	Unsatis	sfactorily	Very Uns	atisfactorily
	Count	Row N %	Count	Row N %	Count	Row N %	Count	Row N %
27. If you're school was included in year one of the "refresh" how well did the process go at your school?	16	23.9%	39	58.2%	8	11.9%	4	6.0%

	Very Extensively		Exte	ensively	Som	ewhat	Not At All	
	Count	Row N %	Count	Row N %	Count	Row N %	Count	Row N %
28. To what extent does your school use currently available technology	28	32.2%	48	55.2%	11	12.6%	0	0.0%
29. Is the behavior of your students on campus better?	16	18.4%	46	52.9%	22	25.3%	3	3.4%
30. To what extent has faculty and staff morale improved on your campus?	9	10.5%	52	60.5%	10	11.6%	15	17.4%

LOOLOS	BAUDER	Count
SCHOOL	ELEM	65

	Strong	gly Agree	A	gree	Ne	utral	Dis	sagree	Strongl	y Disagree
	Count	Row N %	Count	Row N %	Count	Row N %	Count	Row N %	Count	Row N %
1. Teachers set high, appropriate, and achievable goals for each student.	52	80.0%	13	20.0%	0	0.0%	0	0.0%	0	0.0%
2. School personnel sent good example for students at this school.	49	75.4%	14	21.5%	2	3.1%	0	0.0%	0	0.0%
3. An atmosphere of respect, trust, and pride towards adult exists and this school.	38	58.5%	17	26.2%	7	10.8%	3	4.6%	0	0.0%
4. There is open communication among parents/guardians, faculty and administrators.	31	47.7%	31	47.7%	2	3.1%	1	1.5%	0	0.0%
5. Teachers and administrators work well together at this school.	29	45.3%	28	43.8%	3	4.7%	4	6.3%	0	0.0%
6. We have fully implemented Professional Learning Communities.	34	54.8%	23	37.1%	3	4.8%	2	3.2%	0	0.0%
7. This school campus safe.	30	46.2%	29	44.6%	2	3.1%	4	6.2%	0	0.0%
8. This school campuses is kept clean and attractive.	15	23.1%	15	23.1%	16	24.6%	16	24.6%	3	4.6%
9. Schoolwide rules are enforced with fairness by school administrators.	32	49.2%	23	35.4%	6	9.2%	3	4.6%	1	1.5%
10. Principal and assistant principals listen to my concerns.	32	49.2%	23	35.4%	6	9.2%	2	3.1%	2	3.1%
11. Adequate instructional materials are available in the school.	28	43.8%	25	39.1%	9	14.1%	2	3.1%	0	0.0%
12. Quality leadership is provided by the Superintendent.	2	3.1%	17	26.2%	19	29.2%	19	29.2%	8	12.3%
13. Quality leadership is provided by the School Board.	2	3.1%	24	36.9%	25	38.5%	10	15.4%	4	6.2%

		A		В		C		D		F
	Count	Row N %								
14. Teachers in your school?	58	89.2%	7	10.8%	0	0.0%	0	0.0%	0	0.0%
15. Administrative staff in your school?	44	68.8%	13	20.3%	4	6.3%	2	3.1%	1	1.6%
16. Regional office?	15	24.6%	27	44.3%	18	29.5%	0	0.0%	1	1.6%
17. Transportation Department?	11	18.0%	22	36.1%	24	39.3%	2	3.3%	2	3.3%
18. Curriculum and Instruction department?	24	38.7%	27	43.5%	10	16.1%	0	0.0%	1	1.6%
19. Instructional Technology department?	15	24.6%	20	32.8%	21	34.4%	3	4.9%	2	3.3%
20. Personnel department?	18	29.0%	28	45.2%	15	24.2%	1	1.6%	0	0.0%
21. Choice plan?	4	6.7%	10	16.7%	32	53.3%	11	18.3%	3	5.0%
22. Budget department?	7	11.5%	12	19.7%	24	39.3%	14	23.0%	4	6.6%
23. Auditing department?	8	14.0%	21	36.8%	26	45.6%	1	1.8%	1	1.8%
24. MIS department?	10	17.9%	19	33.9%	25	44.6%	1	1.8%	1	1.8%
25. Office of Professional Standards?	11	19.3%	33	57.9%	12	21.1%	0	0.0%	1	1.8%
26. School Board in Pinellas County?	7	10.9%	23	35.9%	20	31.3%	12	18.8%	2	3.1%

	Very Well		1	Vell	Unsatis	sfactorily	Very Unsa	atisfactorily
	Count	Row N %	Count	Row N %	Count	Row N %	Count	Row N %
27. If you're school was included in year one of the "refresh" how well did the process go at your school?	7	30.4%	14	60.9%	1	4.3%	1	4.3%

	Very Extensively		Exte	ensively	Som	ewhat	Not At All	
	Count	Row N %	Count	Row N %	Count	Row N %	Count	Row N %
28. To what extent does your school use currently available technology	6	9.4%	36	56.3%	21	32.8%	1	1.6%
29. Is the behavior of your students on campus better?	6	9.5%	24	38.1%	31	49.2%	2	3.2%
30. To what extent has faculty and staff morale improved on your campus?	8	13.1%	28	45.9%	21	34.4%	4	6.6%

SCHOOL BAY POINT ELEM Con

	Strong	gly Agree	A	gree	Ne	utral	Dis	sagree	Strongl	y Disagree
	Count	Row N %	Count	Row N %	Count	Row N %	Count	Row N %	Count	Row N %
1. Teachers set high, appropriate, and achievable goals for each student.	32	68.1%	14	29.8%	0	0.0%	1	2.1%	0	0.0%
2. School personnel sent good example for students at this school.	29	63.0%	15	32.6%	1	2.2%	1	2.2%	0	0.0%
3. An atmosphere of respect, trust, and pride towards adult exists and this school.	21	44.7%	16	34.0%	6	12.8%	2	4.3%	2	4.3%
4. There is open communication among parents/guardians, faculty and administrators.	21	45.7%	20	43.5%	1	2.2%	4	8.7%	0	0.0%
5. Teachers and administrators work well together at this school.	24	51.1%	17	36.2%	4	8.5%	2	4.3%	0	0.0%
6. We have fully implemented Professional Learning Communities.	25	54.3%	17	37.0%	2	4.3%	2	4.3%	0	0.0%
7. This school campus safe.	31	67.4%	14	30.4%	1	2.2%	0	0.0%	0	0.0%
8. This school campuses is kept clean and attractive.	22	48.9%	15	33.3%	6	13.3%	2	4.4%	0	0.0%
9. Schoolwide rules are enforced with fairness by school administrators.	16	34.8%	23	50.0%	5	10.9%	1	2.2%	1	2.2%
10. Principal and assistant principals listen to my concerns.	24	54.5%	18	40.9%	1	2.3%	1	2.3%	0	0.0%
11. Adequate instructional materials are available in the school.	27	61.4%	13	29.5%	4	9.1%	0	0.0%	0	0.0%
12. Quality leadership is provided by the Superintendent.	7	15.2%	3	6.5%	20	43.5%	10	21.7%	6	13.0%
13. Quality leadership is provided by the School Board.	6	13.0%	13	28.3%	23	50.0%	2	4.3%	2	4.3%

		A		В		C		D		F
	Count	Row N %								
14. Teachers in your school?	37	78.7%	10	21.3%	0	0.0%	0	0.0%	0	0.0%
15. Administrative staff in your school?	28	62.2%	13	28.9%	2	4.4%	2	4.4%	0	0.0%
16. Regional office?	11	24.4%	20	44.4%	14	31.1%	0	0.0%	0	0.0%
17. Transportation Department?	12	26.7%	13	28.9%	18	40.0%	2	4.4%	0	0.0%
18. Curriculum and Instruction department?	15	34.1%	21	47.7%	8	18.2%	0	0.0%	0	0.0%
19. Instructional Technology department?	17	37.0%	16	34.8%	10	21.7%	3	6.5%	0	0.0%
20. Personnel department?	15	32.6%	23	50.0%	7	15.2%	0	0.0%	1	2.2%
21. Choice plan?	4	8.7%	12	26.1%	16	34.8%	10	21.7%	4	8.7%
22. Budget department?	5	11.1%	7	15.6%	21	46.7%	9	20.0%	3	6.7%
23. Auditing department?	7	15.9%	11	25.0%	22	50.0%	4	9.1%	0	0.0%
24. MIS department?	14	31.8%	14	31.8%	15	34.1%	1	2.3%	0	0.0%
25. Office of Professional Standards?	13	28.9%	19	42.2%	12	26.7%	1	2.2%	0	0.0%
26. School Board in Pinellas County?	6	13.0%	14	30.4%	21	45.7%	4	8.7%	1	2.2%

	Ver	y Well	1	Vell	Unsatis	sfactorily	Very Unsa	atisfactorily
	Count	Row N %	Count	Row N %	Count	Row N %	Count	Row N %
27. If you're school was included in year one of the "refresh" how well did the process go at your school?	15	34.1%	26	59.1%	2	4.5%	1	2.3%

	Very E	xtensively	Exte	ensively	Som	ewhat	Not	At All
	Count	Row N %	Count	Row N %	Count	Row N %	Count	Row N %
28. To what extent does your school use currently available technology	20	44.4%	17	37.8%	7	15.6%	1	2.2%
29. Is the behavior of your students on campus better?	0	0.0%	16	35.6%	23	51.1%	6	13.3%
30. To what extent has faculty and staff morale improved on your campus?	4	9.1%	18	40.9%	17	38.6%	5	11.4%

SCHOOL BAY POINT MID Count 104

	Strong	gly Agree	A	gree	Ne	utral	Dis	sagree	Strongl	y Disagree
	Count	Row N %	Count	Row N %	Count	Row N %	Count	Row N %	Count	Row N %
1. Teachers set high, appropriate, and achievable goals for each student.	37	35.9%	54	52.4%	9	8.7%	3	2.9%	0	0.0%
2. School personnel sent good example for students at this school.	24	23.1%	61	58.7%	15	14.4%	4	3.8%	0	0.0%
3. An atmosphere of respect, trust, and pride towards adult exists and this school.	10	9.7%	18	17.5%	17	16.5%	31	30.1%	27	26.2%
4. There is open communication among parents/guardians, faculty and administrators.	13	12.7%	29	28.4%	27	26.5%	25	24.5%	8	7.8%
5. Teachers and administrators work well together at this school.	13	12.5%	31	29.8%	31	29.8%	21	20.2%	8	7.7%
6. We have fully implemented Professional Learning Communities.	24	23.8%	46	45.5%	21	20.8%	7	6.9%	3	3.0%
7. This school campus safe.	6	5.9%	24	23.5%	19	18.6%	26	25.5%	27	26.5%
8. This school campuses is kept clean and attractive.	19	18.4%	45	43.7%	17	16.5%	17	16.5%	5	4.9%
9. Schoolwide rules are enforced with fairness by school administrators.	7	6.9%	18	17.6%	22	21.6%	33	32.4%	22	21.6%
10. Principal and assistant principals listen to my concerns.	12	11.9%	43	42.6%	26	25.7%	9	8.9%	11	10.9%
11. Adequate instructional materials are available in the school.	27	26.5%	44	43.1%	18	17.6%	11	10.8%	2	2.0%
12. Quality leadership is provided by the Superintendent.	1	1.0%	19	18.3%	15	14.4%	29	27.9%	40	38.5%
13. Quality leadership is provided by the School Board.	1	1.0%	24	23.1%	27	26.0%	27	26.0%	25	24.0%

		A		В		C		D		F
	Count	Row N %								
14. Teachers in your school?	45	43.3%	44	42.3%	14	13.5%	1	1.0%	0	0.0%
15. Administrative staff in your school?	13	12.6%	40	38.8%	29	28.2%	16	15.5%	5	4.9%
16. Regional office?	6	6.7%	22	24.4%	46	51.1%	12	13.3%	4	4.4%
17. Transportation Department?	9	9.9%	36	39.6%	31	34.1%	10	11.0%	5	5.5%
18. Curriculum and Instruction department?	20	20.8%	38	39.6%	29	30.2%	6	6.3%	3	3.1%
19. Instructional Technology department?	32	32.7%	44	44.9%	19	19.4%	2	2.0%	1	1.0%
20. Personnel department?	27	28.1%	38	39.6%	27	28.1%	2	2.1%	2	2.1%
21. Choice plan?	5	5.3%	23	24.2%	24	25.3%	18	18.9%	25	26.3%
22. Budget department?	7	8.0%	15	17.0%	19	21.6%	17	19.3%	30	34.1%
23. Auditing department?	10	11.6%	22	25.6%	39	45.3%	10	11.6%	5	5.8%
24. MIS department?	12	14.0%	23	26.7%	41	47.7%	7	8.1%	3	3.5%
25. Office of Professional Standards?	13	14.1%	33	35.9%	34	37.0%	6	6.5%	6	6.5%
26. School Board in Pinellas County?	8	8.4%	26	27.4%	23	24.2%	24	25.3%	14	14.7%

	Ver	y Well	1	Vell	Unsatis	sfactorily	Very Unsa	atisfactorily
	Count	Row N %	Count	Row N %	Count	Row N %	Count	Row N %
27. If you're school was included in year one of the "refresh" how well did the process go at your school?	27	30.7%	55	62.5%	4	4.5%	2	2.3%

	Very E	xtensively	Exte	ensively	Som	ewhat	Not	At All
	Count	Row N %	Count	Row N %	Count	Row N %	Count	Row N %
28. To what extent does your school use currently available technology	35	35.4%	55	55.6%	9	9.1%	0	0.0%
29. Is the behavior of your students on campus better?	2	2.0%	10	9.8%	28	27.5%	62	60.8%
30. To what extent has faculty and staff morale improved on your campus?	1	1.0%	13	13.0%	36	36.0%	50	50.0%

51

	Strong	gly Agree	A	gree	Ne	utral	Dis	sagree	Strongl	y Disagree
	Count	Row N %	Count	Row N %	Count	Row N %	Count	Row N %	Count	Row N %
1. Teachers set high, appropriate, and achievable goals for each student.	41	80.4%	9	17.6%	1	2.0%	0	0.0%	0	0.0%
2. School personnel sent good example for students at this school.	35	68.6%	15	29.4%	1	2.0%	0	0.0%	0	0.0%
3. An atmosphere of respect, trust, and pride towards adult exists and this school.	32	62.7%	14	27.5%	3	5.9%	2	3.9%	0	0.0%
4. There is open communication among parents/guardians, faculty and administrators.	27	52.9%	19	37.3%	3	5.9%	2	3.9%	0	0.0%
5. Teachers and administrators work well together at this school.	31	62.0%	15	30.0%	2	4.0%	2	4.0%	0	0.0%
6. We have fully implemented Professional Learning Communities.	33	64.7%	16	31.4%	2	3.9%	0	0.0%	0	0.0%
7. This school campus safe.	35	68.6%	16	31.4%	0	0.0%	0	0.0%	0	0.0%
8. This school campuses is kept clean and attractive.	30	58.8%	18	35.3%	3	5.9%	0	0.0%	0	0.0%
9. Schoolwide rules are enforced with fairness by school administrators.	26	51.0%	17	33.3%	3	5.9%	5	9.8%	0	0.0%
10. Principal and assistant principals listen to my concerns.	32	62.7%	13	25.5%	2	3.9%	3	5.9%	1	2.0%
11. Adequate instructional materials are available in the school.	21	41.2%	23	45.1%	4	7.8%	2	3.9%	1	2.0%
12. Quality leadership is provided by the Superintendent.	5	9.8%	11	21.6%	13	25.5%	13	25.5%	9	17.6%
13. Quality leadership is provided by the School Board.	4	7.8%	13	25.5%	24	47.1%	6	11.8%	4	7.8%

		A		В		C		D		F
	Count	Row N %								
14. Teachers in your school?	49	96.1%	2	3.9%	0	0.0%	0	0.0%	0	0.0%
15. Administrative staff in your school?	35	68.6%	9	17.6%	6	11.8%	1	2.0%	0	0.0%
16. Regional office?	7	14.9%	24	51.1%	14	29.8%	2	4.3%	0	0.0%
17. Transportation Department?	4	9.5%	13	31.0%	16	38.1%	7	16.7%	2	4.8%
18. Curriculum and Instruction department?	8	16.7%	30	62.5%	9	18.8%	1	2.1%	0	0.0%
19. Instructional Technology department?	2	4.3%	23	48.9%	13	27.7%	6	12.8%	3	6.4%
20. Personnel department?	10	20.4%	22	44.9%	14	28.6%	2	4.1%	1	2.0%
21. Choice plan?	2	4.4%	9	20.0%	21	46.7%	5	11.1%	8	17.8%
22. Budget department?	4	8.2%	8	16.3%	19	38.8%	10	20.4%	8	16.3%
23. Auditing department?	3	6.7%	13	28.9%	24	53.3%	5	11.1%	0	0.0%
24. MIS department?	2	5.3%	13	34.2%	21	55.3%	2	5.3%	0	0.0%
25. Office of Professional Standards?	6	14.3%	18	42.9%	18	42.9%	0	0.0%	0	0.0%
26. School Board in Pinellas County?	2	4.0%	19	38.0%	20	40.0%	7	14.0%	2	4.0%

	Ver	y Well	7	Vell	Unsatis	sfactorily	Very Uns	atisfactorily
	Count	Row N %	Count	Row N %	Count	Row N %	Count	Row N %
27. If you're school was included in year one of the "refresh" how well did the process go at your school?	5	12.5%	25	62.5%	7	17.5%	3	7.5%

	Very E	xtensively	Exte	ensively	Som	ewhat	Not	At All
	Count	Row N %	Count	Row N %	Count	Row N %	Count	Row N %
28. To what extent does your school use currently available technology	5	10.2%	31	63.3%	13	26.5%	0	0.0%
29. Is the behavior of your students on campus better?	5	10.9%	24	52.2%	15	32.6%	2	4.3%
30. To what extent has faculty and staff morale improved on your campus?	3	6.5%	20	43.5%	13	28.3%	10	21.7%

SCHOOL BAYSIDE HIGH

	Strong	gly Agree	A	gree	Ne	utral	Disagree		Strongly Disagree	
	Count	Row N %	Count	Row N %	Count	Row N %	Count	Row N %	Count	Row N %
1. Teachers set high, appropriate, and achievable goals for each student.	8	16.7%	23	47.9%	9	18.8%	7	14.6%	1	2.1%
2. School personnel sent good example for students at this school.	5	10.4%	31	64.6%	7	14.6%	5	10.4%	0	0.0%
3. An atmosphere of respect, trust, and pride towards adult exists and this school.	2	4.2%	11	22.9%	12	25.0%	19	39.6%	4	8.3%
4. There is open communication among parents/guardians, faculty and administrators.	1	2.1%	22	45.8%	15	31.3%	8	16.7%	2	4.2%
5. Teachers and administrators work well together at this school.	7	14.6%	22	45.8%	10	20.8%	7	14.6%	2	4.2%
6. We have fully implemented Professional Learning Communities.	7	14.9%	17	36.2%	15	31.9%	6	12.8%	2	4.3%
7. This school campus safe.	11	22.9%	26	54.2%	5	10.4%	6	12.5%	0	0.0%
8. This school campuses is kept clean and attractive.	25	52.1%	21	43.8%	1	2.1%	0	0.0%	1	2.1%
9. Schoolwide rules are enforced with fairness by school administrators.	5	10.4%	19	39.6%	12	25.0%	8	16.7%	4	8.3%
10. Principal and assistant principals listen to my concerns.	18	38.3%	16	34.0%	5	10.6%	4	8.5%	4	8.5%
11. Adequate instructional materials are available in the school.	15	31.3%	16	33.3%	12	25.0%	3	6.3%	2	4.2%
12. Quality leadership is provided by the Superintendent.	1	2.1%	4	8.5%	16	34.0%	11	23.4%	15	31.9%
13. Quality leadership is provided by the School Board.	0	0.0%	10	21.3%	14	29.8%	14	29.8%	9	19.1%

		A		В		C		D		F
	Count	Row N %								
14. Teachers in your school?	12	25.5%	21	44.7%	8	17.0%	5	10.6%	1	2.1%
15. Administrative staff in your school?	14	29.2%	20	41.7%	10	20.8%	1	2.1%	3	6.3%
16. Regional office?	5	11.1%	12	26.7%	20	44.4%	5	11.1%	3	6.7%
17. Transportation Department?	13	28.3%	15	32.6%	13	28.3%	3	6.5%	2	4.3%
18. Curriculum and Instruction department?	8	17.0%	14	29.8%	20	42.6%	2	4.3%	3	6.4%
19. Instructional Technology department?	10	22.2%	13	28.9%	18	40.0%	2	4.4%	2	4.4%
20. Personnel department?	6	12.8%	22	46.8%	16	34.0%	1	2.1%	2	4.3%
21. Choice plan?	1	2.3%	5	11.4%	17	38.6%	9	20.5%	12	27.3%
22. Budget department?	2	4.4%	3	6.7%	23	51.1%	6	13.3%	11	24.4%
23. Auditing department?	3	7.0%	5	11.6%	28	65.1%	3	7.0%	4	9.3%
24. MIS department?	3	6.8%	16	36.4%	21	47.7%	2	4.5%	2	4.5%
25. Office of Professional Standards?	5	11.4%	15	34.1%	17	38.6%	4	9.1%	3	6.8%
26. School Board in Pinellas County?	1	2.2%	5	10.9%	22	47.8%	10	21.7%	8	17.4%

	Ver	y Well		Well	Unsatis	factorily	Very Uns	atisfactorily
	Count	Row N %	Count	Row N %	Count	Row N %	Count	Row N %
27. If you're school was included in year one of the "refresh" how well did the process go at your school?	3	12.0%	16	64.0%	3	12.0%	3	12.0%

	Very E	xtensively	Exte	ensively	Som	ewhat	Not	At All
	Count	Row N %	Count	Row N %	Count	Row N %	Count	Row N %
28. To what extent does your school use currently available technology	10	21.7%	22	47.8%	14	30.4%	0	0.0%
29. Is the behavior of your students on campus better?	0	0.0%	5	10.9%	29	63.0%	12	26.1%
30. To what extent has faculty and staff morale improved on your campus?	1	2.2%	8	17.8%	18	40.0%	18	40.0%

SCHOOL BEAR CREEK ELEM 60

	Strong	gly Agree	A	gree	Ne	utral	Dis	sagree	Strongl	y Disagree
	Count	Row N %	Count	Row N %	Count	Row N %	Count	Row N %	Count	Row N %
1. Teachers set high, appropriate, and achievable goals for each student.	19	31.7%	38	63.3%	2	3.3%	1	1.7%	0	0.0%
2. School personnel sent good example for students at this school.	17	28.3%	36	60.0%	6	10.0%	0	0.0%	1	1.7%
3. An atmosphere of respect, trust, and pride towards adult exists and this school.	3	5.0%	28	46.7%	9	15.0%	16	26.7%	4	6.7%
4. There is open communication among parents/guardians, faculty and administrators.	8	13.8%	34	58.6%	10	17.2%	5	8.6%	1	1.7%
5. Teachers and administrators work well together at this school.	15	25.0%	34	56.7%	8	13.3%	2	3.3%	1	1.7%
6. We have fully implemented Professional Learning Communities.	18	30.0%	34	56.7%	8	13.3%	0	0.0%	0	0.0%
7. This school campus safe.	7	11.7%	27	45.0%	17	28.3%	7	11.7%	2	3.3%
8. This school campuses is kept clean and attractive.	8	13.3%	29	48.3%	13	21.7%	7	11.7%	3	5.0%
9. Schoolwide rules are enforced with fairness by school administrators.	12	20.0%	29	48.3%	9	15.0%	7	11.7%	3	5.0%
10. Principal and assistant principals listen to my concerns.	21	35.0%	28	46.7%	7	11.7%	2	3.3%	2	3.3%
11. Adequate instructional materials are available in the school.	25	41.7%	25	41.7%	6	10.0%	4	6.7%	0	0.0%
12. Quality leadership is provided by the Superintendent.	4	6.7%	17	28.3%	22	36.7%	9	15.0%	8	13.3%
13. Quality leadership is provided by the School Board.	3	5.1%	15	25.4%	24	40.7%	8	13.6%	9	15.3%

		A		В		C		D		F
	Count	Row N %								
14. Teachers in your school?	31	51.7%	25	41.7%	4	6.7%	0	0.0%	0	0.0%
15. Administrative staff in your school?	30	50.0%	21	35.0%	6	10.0%	2	3.3%	1	1.7%
16. Regional office?	11	20.0%	23	41.8%	18	32.7%	3	5.5%	0	0.0%
17. Transportation Department?	4	6.9%	14	24.1%	34	58.6%	3	5.2%	3	5.2%
18. Curriculum and Instruction department?	22	37.9%	27	46.6%	8	13.8%	1	1.7%	0	0.0%
19. Instructional Technology department?	23	39.7%	26	44.8%	8	13.8%	1	1.7%	0	0.0%
20. Personnel department?	20	36.4%	20	36.4%	13	23.6%	1	1.8%	1	1.8%
21. Choice plan?	5	8.6%	12	20.7%	28	48.3%	4	6.9%	9	15.5%
22. Budget department?	6	11.1%	14	25.9%	23	42.6%	8	14.8%	3	5.6%
23. Auditing department?	8	14.8%	15	27.8%	29	53.7%	2	3.7%	0	0.0%
24. MIS department?	7	13.0%	15	27.8%	31	57.4%	1	1.9%	0	0.0%
25. Office of Professional Standards?	9	16.7%	19	35.2%	23	42.6%	2	3.7%	1	1.9%
26. School Board in Pinellas County?	5	8.6%	10	17.2%	31	53.4%	5	8.6%	7	12.1%

	Ver	y Well	1	Vell	Unsatis	factorily	Very Unsa	atisfactorily
	Count	Row N %	Count	Row N %	Count	Row N %	Count	Row N %
27. If you're school was included in year one of the "refresh" how well did the process go at your school?	20	37.0%	30	55.6%	4	7.4%	0	0.0%

	Very E	xtensively	Exte	ensively	Som	ewhat	Not	At All
	Count	Row N %	Count	Row N %	Count	Row N %	Count	Row N %
28. To what extent does your school use currently available technology	14	24.6%	32	56.1%	11	19.3%	0	0.0%
29. Is the behavior of your students on campus better?	5	8.8%	6	10.5%	38	66.7%	8	14.0%
30. To what extent has faculty and staff morale improved on your campus?	3	5.5%	18	32.7%	27	49.1%	7	12.7%

SCHOOL BELCHER ELEM Count 85

	Strong	gly Agree	A	gree	Ne	utral	Dis	sagree	Strongl	y Disagree
	Count	Row N %	Count	Row N %	Count	Row N %	Count	Row N %	Count	Row N %
1. Teachers set high, appropriate, and achievable goals for each student.	45	53.6%	34	40.5%	5	6.0%	0	0.0%	0	0.0%
2. School personnel sent good example for students at this school.	35	41.2%	42	49.4%	5	5.9%	3	3.5%	0	0.0%
3. An atmosphere of respect, trust, and pride towards adult exists and this school.	19	22.6%	44	52.4%	9	10.7%	9	10.7%	3	3.6%
4. There is open communication among parents/guardians, faculty and administrators.	18	21.4%	47	56.0%	7	8.3%	12	14.3%	0	0.0%
5. Teachers and administrators work well together at this school.	18	21.2%	40	47.1%	18	21.2%	9	10.6%	0	0.0%
6. We have fully implemented Professional Learning Communities.	22	26.2%	42	50.0%	14	16.7%	4	4.8%	2	2.4%
7. This school campus safe.	30	35.3%	37	43.5%	10	11.8%	7	8.2%	1	1.2%
8. This school campuses is kept clean and attractive.	34	40.0%	43	50.6%	4	4.7%	4	4.7%	0	0.0%
9. Schoolwide rules are enforced with fairness by school administrators.	23	27.1%	40	47.1%	15	17.6%	6	7.1%	1	1.2%
10. Principal and assistant principals listen to my concerns.	31	36.9%	36	42.9%	6	7.1%	8	9.5%	3	3.6%
11. Adequate instructional materials are available in the school.	28	33.7%	39	47.0%	13	15.7%	3	3.6%	0	0.0%
12. Quality leadership is provided by the Superintendent.	4	4.8%	28	33.3%	33	39.3%	13	15.5%	6	7.1%
13. Quality leadership is provided by the School Board.	3	3.6%	26	31.0%	38	45.2%	13	15.5%	4	4.8%

		A		В		C		D		F
	Count	Row N %								
14. Teachers in your school?	56	65.9%	24	28.2%	5	5.9%	0	0.0%	0	0.0%
15. Administrative staff in your school?	30	35.3%	40	47.1%	9	10.6%	5	5.9%	1	1.2%
16. Regional office?	8	9.5%	40	47.6%	31	36.9%	5	6.0%	0	0.0%
17. Transportation Department?	10	11.9%	37	44.0%	24	28.6%	9	10.7%	4	4.8%
18. Curriculum and Instruction department?	21	25.6%	42	51.2%	18	22.0%	1	1.2%	0	0.0%
19. Instructional Technology department?	22	26.8%	44	53.7%	15	18.3%	1	1.2%	0	0.0%
20. Personnel department?	19	22.9%	43	51.8%	20	24.1%	1	1.2%	0	0.0%
21. Choice plan?	5	6.0%	24	28.6%	25	29.8%	21	25.0%	9	10.7%
22. Budget department?	9	11.4%	21	26.6%	29	36.7%	15	19.0%	5	6.3%
23. Auditing department?	12	15.4%	24	30.8%	35	44.9%	6	7.7%	1	1.3%
24. MIS department?	15	19.7%	27	35.5%	29	38.2%	5	6.6%	0	0.0%
25. Office of Professional Standards?	16	19.8%	33	40.7%	23	28.4%	9	11.1%	0	0.0%
26. School Board in Pinellas County?	6	7.1%	30	35.7%	33	39.3%	10	11.9%	5	6.0%

	Ver	y Well	1	Vell	Unsatis	sfactorily	Very Unsatisfactorily	
	Count	Row N %	Count	Row N %	Count	Row N %	Count	Row N %
27. If you're school was included in year one of the "refresh" how well did the process go at your school?	28	37.8%	43	58.1%	2	2.7%	1	1.4%

	Very E	Very Extensively		ensively	Som	ewhat	Not At All	
	Count	Row N %	Count	Row N %	Count	Row N %	Count	Row N %
28. To what extent does your school use currently available technology	14	17.5%	54	67.5%	12	15.0%	0	0.0%
29. Is the behavior of your students on campus better?	7	8.5%	38	46.3%	32	39.0%	5	6.1%
30. To what extent has faculty and staff morale improved on your campus?	7	8.5%	30	36.6%	34	41.5%	11	13.4%

SCHOOL BELLEAIR ELEM 53

	Strong	ly Agree	A	gree	Ne	utral	Dis	agree	Strongl	y Disagree
	Count	Row N %	Count	Row N %	Count	Row N %	Count	Row N %	Count	Row N %
1. Teachers set high, appropriate, and achievable goals for each student.	33	62.3%	19	35.8%	1	1.9%	0	0.0%	0	0.0%
2. School personnel sent good example for students at this school.	24	45.3%	22	41.5%	7	13.2%	0	0.0%	0	0.0%
3. An atmosphere of respect, trust, and pride towards adult exists and this school.	13	25.0%	21	40.4%	9	17.3%	8	15.4%	1	1.9%
4. There is open communication among parents/guardians, faculty and administrators.	6	11.3%	24	45.3%	15	28.3%	8	15.1%	0	0.0%
5. Teachers and administrators work well together at this school.	7	13.5%	30	57.7%	13	25.0%	2	3.8%	0	0.0%
6. We have fully implemented Professional Learning Communities.	4	7.8%	24	47.1%	14	27.5%	7	13.7%	2	3.9%
7. This school campus safe.	18	35.3%	23	45.1%	3	5.9%	6	11.8%	1	2.0%
8. This school campuses is kept clean and attractive.	1	1.9%	12	23.1%	5	9.6%	16	30.8%	18	34.6%
9. Schoolwide rules are enforced with fairness by school administrators.	2	3.8%	17	32.7%	15	28.8%	14	26.9%	4	7.7%
10. Principal and assistant principals listen to my concerns.	9	17.3%	27	51.9%	13	25.0%	3	5.8%	0	0.0%
11. Adequate instructional materials are available in the school.	7	13.5%	22	42.3%	13	25.0%	10	19.2%	0	0.0%
12. Quality leadership is provided by the Superintendent.	2	3.8%	8	15.4%	23	44.2%	12	23.1%	7	13.5%
13. Quality leadership is provided by the School Board.	1	1.9%	9	17.0%	30	56.6%	9	17.0%	4	7.5%

		A		В		C		D		F
	Count	Row N %								
14. Teachers in your school?	39	73.6%	13	24.5%	1	1.9%	0	0.0%	0	0.0%
15. Administrative staff in your school?	9	17.3%	29	55.8%	13	25.0%	0	0.0%	1	1.9%
16. Regional office?	5	10.9%	13	28.3%	26	56.5%	1	2.2%	1	2.2%
17. Transportation Department?	7	14.0%	16	32.0%	21	42.0%	6	12.0%	0	0.0%
18. Curriculum and Instruction department?	4	8.3%	21	43.8%	19	39.6%	4	8.3%	0	0.0%
19. Instructional Technology department?	3	6.4%	17	36.2%	15	31.9%	10	21.3%	2	4.3%
20. Personnel department?	5	10.2%	19	38.8%	21	42.9%	2	4.1%	2	4.1%
21. Choice plan?	2	3.8%	5	9.6%	14	26.9%	14	26.9%	17	32.7%
22. Budget department?	2	4.1%	4	8.2%	17	34.7%	6	12.2%	20	40.8%
23. Auditing department?	2	4.4%	10	22.2%	28	62.2%	2	4.4%	3	6.7%
24. MIS department?	2	5.1%	8	20.5%	27	69.2%	1	2.6%	1	2.6%
25. Office of Professional Standards?	3	6.5%	12	26.1%	25	54.3%	4	8.7%	2	4.3%
26. School Board in Pinellas County?	4	8.3%	14	29.2%	17	35.4%	8	16.7%	5	10.4%

	Ver	Very Well		Well				atisfactorily
	Count	Row N %	Count	Row N %	Count	Row N %	Count	Row N %
27. If you're school was included in year one of the "refresh" how well did the process go at your school?	1	2.6%	29	76.3%	7	18.4%	1	2.6%

	Very E	xtensively	Exte	ensively	Som	ewhat	Not At All	
	Count	Row N %	Count	Row N %	Count	Row N %	Count	Row N %
28. To what extent does your school use currently available technology	1	2.0%	26	52.0%	22	44.0%	1	2.0%
29. Is the behavior of your students on campus better?	1	1.9%	9	17.0%	23	43.4%	20	37.7%
30. To what extent has faculty and staff morale improved on your campus?	3	5.9%	14	27.5%	25	49.0%	9	17.6%

31

	Strong	gly Agree	A	gree	Ne	utral	Dis	sagree	Strongl	y Disagree
	Count	Row N %	Count	Row N %	Count	Row N %	Count	Row N %	Count	Row N %
1. Teachers set high, appropriate, and achievable goals for each student.	45	88.2%	6	11.8%	0	0.0%	0	0.0%	0	0.0%
2. School personnel sent good example for students at this school.	43	84.3%	8	15.7%	0	0.0%	0	0.0%	0	0.0%
3. An atmosphere of respect, trust, and pride towards adult exists and this school.	40	78.4%	10	19.6%	0	0.0%	1	2.0%	0	0.0%
4. There is open communication among parents/guardians, faculty and administrators.	32	64.0%	18	36.0%	0	0.0%	0	0.0%	0	0.0%
5. Teachers and administrators work well together at this school.	40	78.4%	11	21.6%	0	0.0%	0	0.0%	0	0.0%
6. We have fully implemented Professional Learning Communities.	40	78.4%	11	21.6%	0	0.0%	0	0.0%	0	0.0%
7. This school campus safe.	31	60.8%	20	39.2%	0	0.0%	0	0.0%	0	0.0%
8. This school campuses is kept clean and attractive.	37	72.5%	14	27.5%	0	0.0%	0	0.0%	0	0.0%
9. Schoolwide rules are enforced with fairness by school administrators.	32	62.7%	19	37.3%	0	0.0%	0	0.0%	0	0.0%
10. Principal and assistant principals listen to my concerns.	37	72.5%	13	25.5%	0	0.0%	1	2.0%	0	0.0%
11. Adequate instructional materials are available in the school.	30	58.8%	21	41.2%	0	0.0%	0	0.0%	0	0.0%
12. Quality leadership is provided by the Superintendent.	7	14.3%	14	28.6%	19	38.8%	7	14.3%	2	4.1%
13. Quality leadership is provided by the School Board.	5	10.2%	13	26.5%	25	51.0%	6	12.2%	0	0.0%

		A		В		C		D		F
	Count	Row N %								
14. Teachers in your school?	46	90.2%	5	9.8%	0	0.0%	0	0.0%	0	0.0%
15. Administrative staff in your school?	42	84.0%	7	14.0%	1	2.0%	0	0.0%	0	0.0%
16. Regional office?	8	16.0%	12	24.0%	23	46.0%	7	14.0%	0	0.0%
17. Transportation Department?	4	8.0%	15	30.0%	23	46.0%	8	16.0%	0	0.0%
18. Curriculum and Instruction department?	16	32.0%	20	40.0%	14	28.0%	0	0.0%	0	0.0%
19. Instructional Technology department?	16	32.0%	23	46.0%	11	22.0%	0	0.0%	0	0.0%
20. Personnel department?	15	30.0%	13	26.0%	20	40.0%	2	4.0%	0	0.0%
21. Choice plan?	3	6.0%	2	4.0%	40	80.0%	5	10.0%	0	0.0%
22. Budget department?	3	6.0%	2	4.0%	33	66.0%	7	14.0%	5	10.0%
23. Auditing department?	6	12.0%	8	16.0%	34	68.0%	2	4.0%	0	0.0%
24. MIS department?	12	24.0%	10	20.0%	28	56.0%	0	0.0%	0	0.0%
25. Office of Professional Standards?	7	14.0%	12	24.0%	29	58.0%	2	4.0%	0	0.0%
26. School Board in Pinellas County?	3	6.0%	9	18.0%	32	64.0%	5	10.0%	1	2.0%

	Very Well					sfactorily	Very Unsatisfactori	
	Count	Row N %	Count	Row N %	Count	Row N %	Count	Row N %
27. If you're school was included in year one of the "refresh" how well did the process go at your school?	7	20.0%	28	80.0%	0	0.0%	0	0.0%

	Very Extensively		Exte	ensively	Som	ewhat	Not At All	
	Count	Row N %	Count	Row N %	Count	Row N %	Count	Row N %
28. To what extent does your school use currently available technology	27	52.9%	22	43.1%	2	3.9%	0	0.0%
29. Is the behavior of your students on campus better?	9	17.6%	33	64.7%	9	17.6%	0	0.0%
30. To what extent has faculty and staff morale improved on your campus?	13	26.5%	25	51.0%	11	22.4%	0	0.0%

	Strong	gly Agree	A	gree	Ne	utral	Disagree		Strongl	y Disagree
	Count	Row N %	Count	Row N %	Count	Row N %	Count	Row N %	Count	Row N %
1. Teachers set high, appropriate, and achievable goals for each student.	14	12.4%	58	51.3%	29	25.7%	9	8.0%	3	2.7%
2. School personnel sent good example for students at this school.	9	8.1%	66	59.5%	21	18.9%	13	11.7%	2	1.8%
3. An atmosphere of respect, trust, and pride towards adult exists and this school.	1	0.9%	21	18.4%	12	10.5%	51	44.7%	29	25.4%
4. There is open communication among parents/guardians, faculty and administrators.	4	3.6%	36	32.7%	36	32.7%	26	23.6%	8	7.3%
5. Teachers and administrators work well together at this school.	3	2.7%	42	37.8%	26	23.4%	30	27.0%	10	9.0%
6. We have fully implemented Professional Learning Communities.	8	7.1%	39	34.5%	33	29.2%	26	23.0%	7	6.2%
7. This school campus safe.	5	4.5%	30	26.8%	31	27.7%	31	27.7%	15	13.4%
8. This school campuses is kept clean and attractive.	3	2.6%	18	15.8%	26	22.8%	39	34.2%	28	24.6%
9. Schoolwide rules are enforced with fairness by school administrators.	4	3.6%	22	19.6%	20	17.9%	34	30.4%	32	28.6%
10. Principal and assistant principals listen to my concerns.	13	11.7%	51	45.9%	18	16.2%	21	18.9%	8	7.2%
11. Adequate instructional materials are available in the school.	3	2.7%	38	34.5%	32	29.1%	29	26.4%	8	7.3%
12. Quality leadership is provided by the Superintendent.	3	2.7%	14	12.5%	27	24.1%	34	30.4%	34	30.4%
13. Quality leadership is provided by the School Board.	3	2.7%	23	20.5%	31	27.7%	31	27.7%	24	21.4%

		A		В		C		D		F
	Count	Row N %								
14. Teachers in your school?	16	14.3%	47	42.0%	41	36.6%	8	7.1%	0	0.0%
15. Administrative staff in your school?	7	6.2%	37	32.7%	44	38.9%	17	15.0%	8	7.1%
16. Regional office?	2	2.1%	30	30.9%	48	49.5%	11	11.3%	6	6.2%
17. Transportation Department?	5	5.0%	36	35.6%	44	43.6%	12	11.9%	4	4.0%
18. Curriculum and Instruction department?	7	6.7%	36	34.3%	45	42.9%	14	13.3%	3	2.9%
19. Instructional Technology department?	22	21.2%	44	42.3%	32	30.8%	5	4.8%	1	1.0%
20. Personnel department?	10	9.5%	49	46.7%	34	32.4%	7	6.7%	5	4.8%
21. Choice plan?	2	1.9%	17	16.2%	30	28.6%	19	18.1%	37	35.2%
22. Budget department?	0	0.0%	15	14.9%	29	28.7%	23	22.8%	34	33.7%
23. Auditing department?	1	1.1%	19	20.4%	56	60.2%	9	9.7%	8	8.6%
24. MIS department?	18	18.8%	32	33.3%	38	39.6%	5	5.2%	3	3.1%
25. Office of Professional Standards?	9	8.9%	33	32.7%	39	38.6%	11	10.9%	9	8.9%
26. School Board in Pinellas County?	4	3.7%	24	22.0%	29	26.6%	30	27.5%	22	20.2%

	Very Well		J		Unsatisfactorily		Very Unsatisfactor	
	Count	Row N %	Count	Row N %	Count	Row N %	Count	Row N %
27. If you're school was included in year one of the "refresh" how well did the process go at	22	30.6%	37	51.4%	13	18.1%	0	0.0%
your school?								*****

	Very Extensively		Exte	ensively	Som	ewhat	Not At All	
	Count	Row N %	Count	Row N %	Count	Row N %	Count	Row N %
28. To what extent does your school use currently available technology	10	9.3%	37	34.3%	60	55.6%	1	0.9%
29. Is the behavior of your students on campus better?	3	2.8%	12	11.0%	57	52.3%	37	33.9%
30. To what extent has faculty and staff morale improved on your campus?	0	0.0%	14	13.2%	34	32.1%	58	54.7%

ELEM 50

	Strong	gly Agree	A	gree	Ne	utral	Dis	sagree	Strongl	y Disagree
	Count	Row N %	Count	Row N %	Count	Row N %	Count	Row N %	Count	Row N %
1. Teachers set high, appropriate, and achievable goals for each student.	47	94.0%	3	6.0%	0	0.0%	0	0.0%	0	0.0%
2. School personnel sent good example for students at this school.	43	86.0%	7	14.0%	0	0.0%	0	0.0%	0	0.0%
3. An atmosphere of respect, trust, and pride towards adult exists and this school.	41	82.0%	8	16.0%	1	2.0%	0	0.0%	0	0.0%
4. There is open communication among parents/guardians, faculty and administrators.	43	86.0%	7	14.0%	0	0.0%	0	0.0%	0	0.0%
5. Teachers and administrators work well together at this school.	46	92.0%	3	6.0%	1	2.0%	0	0.0%	0	0.0%
6. We have fully implemented Professional Learning Communities.	42	84.0%	8	16.0%	0	0.0%	0	0.0%	0	0.0%
7. This school campus safe.	36	72.0%	12	24.0%	2	4.0%	0	0.0%	0	0.0%
8. This school campuses is kept clean and attractive.	7	14.0%	11	22.0%	11	22.0%	16	32.0%	5	10.0%
9. Schoolwide rules are enforced with fairness by school administrators.	42	84.0%	6	12.0%	1	2.0%	1	2.0%	0	0.0%
10. Principal and assistant principals listen to my concerns.	46	92.0%	2	4.0%	1	2.0%	1	2.0%	0	0.0%
11. Adequate instructional materials are available in the school.	39	81.3%	8	16.7%	0	0.0%	1	2.1%	0	0.0%
12. Quality leadership is provided by the Superintendent.	6	12.8%	8	17.0%	21	44.7%	9	19.1%	3	6.4%
13. Quality leadership is provided by the School Board.	7	14.9%	6	12.8%	22	46.8%	10	21.3%	2	4.3%

		A		В		C		D		F
	Count	Row N %								
14. Teachers in your school?	46	92.0%	4	8.0%	0	0.0%	0	0.0%	0	0.0%
15. Administrative staff in your school?	45	93.8%	2	4.2%	1	2.1%	0	0.0%	0	0.0%
16. Regional office?	11	25.0%	20	45.5%	12	27.3%	1	2.3%	0	0.0%
17. Transportation Department?	7	16.7%	16	38.1%	16	38.1%	3	7.1%	0	0.0%
18. Curriculum and Instruction department?	11	25.6%	14	32.6%	12	27.9%	4	9.3%	2	4.7%
19. Instructional Technology department?	15	35.7%	15	35.7%	9	21.4%	3	7.1%	0	0.0%
20. Personnel department?	15	36.6%	18	43.9%	7	17.1%	0	0.0%	1	2.4%
21. Choice plan?	3	6.7%	7	15.6%	13	28.9%	8	17.8%	14	31.1%
22. Budget department?	7	17.9%	6	15.4%	15	38.5%	4	10.3%	7	17.9%
23. Auditing department?	4	12.5%	11	34.4%	14	43.8%	2	6.3%	1	3.1%
24. MIS department?	4	13.8%	7	24.1%	18	62.1%	0	0.0%	0	0.0%
25. Office of Professional Standards?	7	20.0%	9	25.7%	19	54.3%	0	0.0%	0	0.0%
26. School Board in Pinellas County?	6	13.3%	8	17.8%	21	46.7%	8	17.8%	2	4.4%

	Very Well					sfactorily	Very Unsatisfactoril	
	Count	Row N %	Count	Row N %	Count	Row N %	Count	Row N %
27. If you're school was included in year one of the "refresh" how well did the process go at your school?	12	27.9%	24	55.8%	6	14.0%	1	2.3%

	Very Extensively		Exte	ensively	Som	ewhat	Not At All	
	Count	Row N %	Count	Row N %	Count	Row N %	Count	Row N %
28. To what extent does your school use currently available technology	14	28.6%	33	67.3%	2	4.1%	0	0.0%
29. Is the behavior of your students on campus better?	9	19.6%	22	47.8%	11	23.9%	4	8.7%
30. To what extent has faculty and staff morale improved on your campus?	7	15.6%	20	44.4%	12	26.7%	6	13.3%

68

	Strong	ly Agree	A	gree	Ne	utral	Dis	agree	Strongl	y Disagree
	Count	Row N %	Count	Row N %	Count	Row N %	Count	Row N %	Count	Row N %
1. Teachers set high, appropriate, and achievable goals for each student.	25	37.3%	39	58.2%	2	3.0%	1	1.5%	0	0.0%
2. School personnel sent good example for students at this school.	28	41.2%	36	52.9%	4	5.9%	0	0.0%	0	0.0%
3. An atmosphere of respect, trust, and pride towards adult exists and this school.	20	29.4%	31	45.6%	12	17.6%	4	5.9%	1	1.5%
4. There is open communication among parents/guardians, faculty and administrators.	9	13.2%	39	57.4%	18	26.5%	2	2.9%	0	0.0%
5. Teachers and administrators work well together at this school.	19	27.9%	39	57.4%	9	13.2%	1	1.5%	0	0.0%
6. We have fully implemented Professional Learning Communities.	21	31.3%	34	50.7%	12	17.9%	0	0.0%	0	0.0%
7. This school campus safe.	24	36.4%	35	53.0%	6	9.1%	1	1.5%	0	0.0%
8. This school campuses is kept clean and attractive.	59	86.8%	7	10.3%	1	1.5%	1	1.5%	0	0.0%
9. Schoolwide rules are enforced with fairness by school administrators.	13	19.7%	39	59.1%	10	15.2%	3	4.5%	1	1.5%
10. Principal and assistant principals listen to my concerns.	17	25.8%	39	59.1%	8	12.1%	1	1.5%	1	1.5%
11. Adequate instructional materials are available in the school.	30	46.2%	28	43.1%	7	10.8%	0	0.0%	0	0.0%
12. Quality leadership is provided by the Superintendent.	3	4.5%	16	24.2%	34	51.5%	7	10.6%	6	9.1%
13. Quality leadership is provided by the School Board.	2	3.0%	21	31.8%	36	54.5%	3	4.5%	4	6.1%

		A		В		C		D		F
	Count	Row N %								
14. Teachers in your school?	40	64.5%	21	33.9%	1	1.6%	0	0.0%	0	0.0%
15. Administrative staff in your school?	25	38.5%	30	46.2%	10	15.4%	0	0.0%	0	0.0%
16. Regional office?	7	11.1%	28	44.4%	28	44.4%	0	0.0%	0	0.0%
17. Transportation Department?	3	4.8%	25	40.3%	29	46.8%	5	8.1%	0	0.0%
18. Curriculum and Instruction department?	9	14.5%	37	59.7%	16	25.8%	0	0.0%	0	0.0%
19. Instructional Technology department?	15	24.2%	36	58.1%	9	14.5%	2	3.2%	0	0.0%
20. Personnel department?	17	27.0%	34	54.0%	10	15.9%	1	1.6%	1	1.6%
21. Choice plan?	3	4.8%	15	24.2%	29	46.8%	11	17.7%	4	6.5%
22. Budget department?	2	3.3%	7	11.5%	20	32.8%	19	31.1%	13	21.3%
23. Auditing department?	3	5.1%	17	28.8%	37	62.7%	2	3.4%	0	0.0%
24. MIS department?	4	7.0%	16	28.1%	37	64.9%	0	0.0%	0	0.0%
25. Office of Professional Standards?	8	14.3%	24	42.9%	24	42.9%	0	0.0%	0	0.0%
26. School Board in Pinellas County?	3	4.5%	19	28.4%	34	50.7%	8	11.9%	3	4.5%

	Very Well		1	Vell	Unsati	sfactorily	Very Unsatisfactori	
	Count	Row N %	Count	Row N %	Count	Row N %	Count	Row N %
27. If you're school was included in year one of the "refresh" how well did the process go at your school?	8	18.6%	34	79.1%	1	2.3%	0	0.0%

	Very E	Very Extensively		Extensively		ewhat	Not At All	
	Count	Row N %	Count	Row N %	Count	Row N %	Count	Row N %
28. To what extent does your school use currently available technology	20	32.8%	33	54.1%	8	13.1%	0	0.0%
29. Is the behavior of your students on campus better?	1	1.7%	12	20.0%	35	58.3%	12	20.0%
30. To what extent has faculty and staff morale improved on your campus?	1	1.7%	22	37.9%	19	32.8%	16	27.6%

SCHOOL CARWISE MID Count 75

	Strong	gly Agree	A	gree	Ne	utral	Dis	agree	Strongl	y Disagree
	Count	Row N %	Count	Row N %	Count	Row N %	Count	Row N %	Count	Row N %
1. Teachers set high, appropriate, and achievable goals for each student.	38	50.7%	35	46.7%	1	1.3%	0	0.0%	1	1.3%
2. School personnel sent good example for students at this school.	36	48.0%	33	44.0%	4	5.3%	0	0.0%	2	2.7%
3. An atmosphere of respect, trust, and pride towards adult exists and this school.	14	18.7%	30	40.0%	16	21.3%	12	16.0%	3	4.0%
4. There is open communication among parents/guardians, faculty and administrators.	16	21.3%	37	49.3%	15	20.0%	4	5.3%	3	4.0%
5. Teachers and administrators work well together at this school.	25	33.3%	34	45.3%	13	17.3%	1	1.3%	2	2.7%
6. We have fully implemented Professional Learning Communities.	26	34.7%	31	41.3%	8	10.7%	8	10.7%	2	2.7%
7. This school campus safe.	31	41.3%	35	46.7%	7	9.3%	1	1.3%	1	1.3%
8. This school campuses is kept clean and attractive.	28	37.3%	31	41.3%	6	8.0%	7	9.3%	3	4.0%
9. Schoolwide rules are enforced with fairness by school administrators.	20	27.0%	36	48.6%	11	14.9%	4	5.4%	3	4.1%
10. Principal and assistant principals listen to my concerns.	28	37.3%	33	44.0%	8	10.7%	3	4.0%	3	4.0%
11. Adequate instructional materials are available in the school.	23	31.1%	26	35.1%	13	17.6%	9	12.2%	3	4.1%
12. Quality leadership is provided by the Superintendent.	4	5.3%	6	8.0%	24	32.0%	22	29.3%	19	25.3%
13. Quality leadership is provided by the School Board.	2	2.7%	8	10.7%	34	45.3%	17	22.7%	14	18.7%

		A		В		C		D		F
	Count	Row N %								
14. Teachers in your school?	52	69.3%	22	29.3%	1	1.3%	0	0.0%	0	0.0%
15. Administrative staff in your school?	42	56.0%	23	30.7%	7	9.3%	1	1.3%	2	2.7%
16. Regional office?	11	16.9%	23	35.4%	21	32.3%	8	12.3%	2	3.1%
17. Transportation Department?	4	6.1%	22	33.3%	25	37.9%	10	15.2%	5	7.6%
18. Curriculum and Instruction department?	13	18.3%	28	39.4%	24	33.8%	6	8.5%	0	0.0%
19. Instructional Technology department?	12	17.4%	32	46.4%	18	26.1%	5	7.2%	2	2.9%
20. Personnel department?	13	18.3%	33	46.5%	16	22.5%	7	9.9%	2	2.8%
21. Choice plan?	2	2.7%	11	15.1%	19	26.0%	21	28.8%	20	27.4%
22. Budget department?	2	2.9%	13	18.8%	14	20.3%	25	36.2%	15	21.7%
23. Auditing department?	9	13.4%	17	25.4%	33	49.3%	5	7.5%	3	4.5%
24. MIS department?	5	8.3%	17	28.3%	31	51.7%	4	6.7%	3	5.0%
25. Office of Professional Standards?	6	8.7%	27	39.1%	28	40.6%	2	2.9%	6	8.7%
26. School Board in Pinellas County?	3	4.2%	14	19.7%	26	36.6%	20	28.2%	8	11.3%

	Very Well		7	Vell	Unsatis	sfactorily	Very Unsatisfactoril	
	Count	Row N %	Count	Row N %	Count	Row N %	Count	Row N %
27. If you're school was included in year one of the "refresh" how well did the process go at your school?	11	16.4%	48	71.6%	6	9.0%	2	3.0%

	Very Extensively		Extensively		Somewhat		Not At All	
	Count	Row N %	Count	Row N %	Count	Row N %	Count	Row N %
28. To what extent does your school use currently available technology	12	16.2%	50	67.6%	12	16.2%	0	0.0%
29. Is the behavior of your students on campus better?	4	5.7%	31	44.3%	24	34.3%	11	15.7%
30. To what extent has faculty and staff morale improved on your campus?	0	0.0%	13	18.3%	28	39.4%	30	42.3%

TOOLOG	CLEARVIEW AVE.	Count
SCHOOL	ELEM	31

	Strong	gly Agree	A	gree	Ne	utral	Dis	sagree	Strongl	y Disagree
	Count	Row N %	Count	Row N %	Count	Row N %	Count	Row N %	Count	Row N %
1. Teachers set high, appropriate, and achievable goals for each student.	22	71.0%	9	29.0%	0	0.0%	0	0.0%	0	0.0%
2. School personnel sent good example for students at this school.	21	67.7%	9	29.0%	1	3.2%	0	0.0%	0	0.0%
3. An atmosphere of respect, trust, and pride towards adult exists and this school.	15	48.4%	12	38.7%	2	6.5%	1	3.2%	1	3.2%
4. There is open communication among parents/guardians, faculty and administrators.	17	56.7%	12	40.0%	0	0.0%	1	3.3%	0	0.0%
5. Teachers and administrators work well together at this school.	24	77.4%	7	22.6%	0	0.0%	0	0.0%	0	0.0%
6. We have fully implemented Professional Learning Communities.	18	58.1%	12	38.7%	1	3.2%	0	0.0%	0	0.0%
7. This school campus safe.	21	70.0%	9	30.0%	0	0.0%	0	0.0%	0	0.0%
8. This school campuses is kept clean and attractive.	28	90.3%	2	6.5%	1	3.2%	0	0.0%	0	0.0%
9. Schoolwide rules are enforced with fairness by school administrators.	18	58.1%	11	35.5%	1	3.2%	1	3.2%	0	0.0%
10. Principal and assistant principals listen to my concerns.	26	83.9%	3	9.7%	1	3.2%	1	3.2%	0	0.0%
11. Adequate instructional materials are available in the school.	20	64.5%	10	32.3%	0	0.0%	1	3.2%	0	0.0%
12. Quality leadership is provided by the Superintendent.	3	9.7%	3	9.7%	17	54.8%	6	19.4%	2	6.5%
13. Quality leadership is provided by the School Board.	1	3.2%	8	25.8%	15	48.4%	6	19.4%	1	3.2%

		A		В		C		D		F
	Count	Row N %								
14. Teachers in your school?	24	77.4%	7	22.6%	0	0.0%	0	0.0%	0	0.0%
15. Administrative staff in your school?	23	76.7%	6	20.0%	1	3.3%	0	0.0%	0	0.0%
16. Regional office?	4	14.3%	15	53.6%	7	25.0%	2	7.1%	0	0.0%
17. Transportation Department?	4	13.8%	11	37.9%	12	41.4%	2	6.9%	0	0.0%
18. Curriculum and Instruction department?	10	33.3%	12	40.0%	7	23.3%	1	3.3%	0	0.0%
19. Instructional Technology department?	7	24.1%	11	37.9%	8	27.6%	2	6.9%	1	3.4%
20. Personnel department?	10	35.7%	9	32.1%	8	28.6%	1	3.6%	0	0.0%
21. Choice plan?	2	6.7%	7	23.3%	13	43.3%	6	20.0%	2	6.7%
22. Budget department?	1	3.7%	4	14.8%	15	55.6%	4	14.8%	3	11.1%
23. Auditing department?	2	8.0%	7	28.0%	12	48.0%	4	16.0%	0	0.0%
24. MIS department?	2	9.1%	7	31.8%	12	54.5%	1	4.5%	0	0.0%
25. Office of Professional Standards?	6	24.0%	5	20.0%	13	52.0%	0	0.0%	1	4.0%
26. School Board in Pinellas County?	3	10.3%	3	10.3%	19	65.5%	2	6.9%	2	6.9%

	Very Well		1	Vell	Unsatisfactorily		Very Unsatisfactor	
	Count	Row N %	Count	Row N %	Count	Row N %	Count	Row N %
27. If you're school was included in year one of the "refresh" how well did the process go at your school?	4	22.2%	13	72.2%	1	5.6%	0	0.0%

	Very E	Very Extensively		ensively	Som	ewhat	Not At All	
	Count	Row N %	Count	Row N %	Count	Row N %	Count	Row N %
28. To what extent does your school use currently available technology	9	31.0%	14	48.3%	6	20.7%	0	0.0%
29. Is the behavior of your students on campus better?	2	6.9%	8	27.6%	17	58.6%	2	6.9%
30. To what extent has faculty and staff morale improved on your campus?	7	26.9%	11	42.3%	6	23.1%	2	7.7%

SCHOOL STEPHENS EXCEP, CTR	Count
SCHOOL STEELS EACH CINC	113

	Strong	ly Agree	A	gree	Ne	utral	Disagree		Strongly Disagree	
	Count	Row N %	Count	Row N %	Count	Row N %	Count	Row N %	Count	Row N %
1. Teachers set high, appropriate, and achievable goals for each student.	64	57.7%	38	34.2%	3	2.7%	5	4.5%	1	0.9%
2. School personnel sent good example for students at this school.	64	57.1%	40	35.7%	4	3.6%	4	3.6%	0	0.0%
3. An atmosphere of respect, trust, and pride towards adult exists and this school.	51	45.5%	47	42.0%	5	4.5%	7	6.3%	2	1.8%
4. There is open communication among parents/guardians, faculty and administrators.	55	49.1%	42	37.5%	8	7.1%	7	6.3%	0	0.0%
5. Teachers and administrators work well together at this school.	52	46.4%	44	39.3%	10	8.9%	6	5.4%	0	0.0%
6. We have fully implemented Professional Learning Communities.	61	54.5%	31	27.7%	18	16.1%	0	0.0%	2	1.8%
7. This school campus safe.	84	74.3%	28	24.8%	1	0.9%	0	0.0%	0	0.0%
8. This school campuses is kept clean and attractive.	88	77.9%	22	19.5%	3	2.7%	0	0.0%	0	0.0%
9. Schoolwide rules are enforced with fairness by school administrators.	57	50.9%	34	30.4%	13	11.6%	6	5.4%	2	1.8%
10. Principal and assistant principals listen to my concerns.	65	58.0%	36	32.1%	5	4.5%	3	2.7%	3	2.7%
11. Adequate instructional materials are available in the school.	66	58.9%	43	38.4%	1	0.9%	2	1.8%	0	0.0%
12. Quality leadership is provided by the Superintendent.	9	8.0%	18	16.1%	47	42.0%	18	16.1%	20	17.9%
13. Quality leadership is provided by the School Board.	7	6.3%	26	23.2%	49	43.8%	21	18.8%	9	8.0%

		A		В		C		D		F
	Count	Row N %								
14. Teachers in your school?	69	61.6%	34	30.4%	6	5.4%	3	2.7%	0	0.0%
15. Administrative staff in your school?	68	60.2%	37	32.7%	6	5.3%	1	0.9%	1	0.9%
16. Regional office?	5	5.9%	21	24.7%	52	61.2%	5	5.9%	2	2.4%
17. Transportation Department?	12	11.1%	43	39.8%	37	34.3%	11	10.2%	5	4.6%
18. Curriculum and Instruction department?	24	23.1%	39	37.5%	35	33.7%	4	3.8%	2	1.9%
19. Instructional Technology department?	36	33.6%	48	44.9%	20	18.7%	2	1.9%	1	0.9%
20. Personnel department?	23	22.1%	40	38.5%	37	35.6%	4	3.8%	0	0.0%
21. Choice plan?	5	4.6%	11	10.2%	35	32.4%	25	23.1%	32	29.6%
22. Budget department?	2	1.9%	8	7.5%	46	43.4%	21	19.8%	29	27.4%
23. Auditing department?	6	6.4%	17	18.1%	59	62.8%	5	5.3%	7	7.4%
24. MIS department?	6	6.1%	26	26.5%	58	59.2%	3	3.1%	5	5.1%
25. Office of Professional Standards?	9	9.0%	30	30.0%	52	52.0%	7	7.0%	2	2.0%
26. School Board in Pinellas County?	3	2.8%	24	22.2%	53	49.1%	13	12.0%	15	13.9%

	Very Well		Well			sfactorily	Very Unsatisfactori	
	Count	Row N %	Count	Row N %	Count	Row N %	Count	Row N %
27. If you're school was included in year one of the "refresh" how well did the process go at your school?	28	28.6%	65	66.3%	5	5.1%	0	0.0%

	Very Extensively		Exte	ensively	Som	ewhat	Not At All	
	Count	Row N %	Count	Row N %	Count	Row N %	Count	Row N %
28. To what extent does your school use currently available technology	56	50.0%	45	40.2%	11	9.8%	0	0.0%
29. Is the behavior of your students on campus better?	18	17.0%	45	42.5%	37	34.9%	6	5.7%
30. To what extent has faculty and staff morale improved on your campus?	6	5.7%	39	37.1%	48	45.7%	12	11.4%

SCHOOL CLEARWATER HIGH Cou	2
----------------------------	---

	Strong	gly Agree	A	gree	Ne	utral		agree	Strongly Disagree	
	Count	Row N %	Count	Row N %	Count	Row N %	Count	Row N %	Count	Row N %
1. Teachers set high, appropriate, and achievable goals for each student.	51	50.5%	42	41.6%	7	6.9%	1	1.0%	0	0.0%
2. School personnel sent good example for students at this school.	38	37.3%	54	52.9%	8	7.8%	2	2.0%	0	0.0%
3. An atmosphere of respect, trust, and pride towards adult exists and this school.	29	28.7%	35	34.7%	19	18.8%	12	11.9%	6	5.9%
4. There is open communication among parents/guardians, faculty and administrators.	31	30.4%	50	49.0%	14	13.7%	4	3.9%	3	2.9%
5. Teachers and administrators work well together at this school.	31	30.7%	53	52.5%	11	10.9%	3	3.0%	3	3.0%
6. We have fully implemented Professional Learning Communities.	38	38.0%	43	43.0%	13	13.0%	4	4.0%	2	2.0%
7. This school campus safe.	22	22.2%	43	43.4%	17	17.2%	13	13.1%	4	4.0%
8. This school campuses is kept clean and attractive.	6	5.9%	26	25.7%	23	22.8%	26	25.7%	20	19.8%
9. Schoolwide rules are enforced with fairness by school administrators.	13	13.0%	43	43.0%	18	18.0%	22	22.0%	4	4.0%
10. Principal and assistant principals listen to my concerns.	36	36.0%	45	45.0%	12	12.0%	4	4.0%	3	3.0%
11. Adequate instructional materials are available in the school.	25	25.3%	49	49.5%	9	9.1%	12	12.1%	4	4.0%
12. Quality leadership is provided by the Superintendent.	5	5.0%	17	16.8%	22	21.8%	22	21.8%	35	34.7%
13. Quality leadership is provided by the School Board.	6	6.0%	17	17.0%	25	25.0%	27	27.0%	25	25.0%

		A		В		C		D		F
	Count	Row N %								
14. Teachers in your school?	51	51.0%	43	43.0%	6	6.0%	0	0.0%	0	0.0%
15. Administrative staff in your school?	31	31.0%	50	50.0%	14	14.0%	3	3.0%	2	2.0%
16. Regional office?	9	9.6%	33	35.1%	34	36.2%	12	12.8%	6	6.4%
17. Transportation Department?	11	11.8%	29	31.2%	39	41.9%	12	12.9%	2	2.2%
18. Curriculum and Instruction department?	17	17.7%	50	52.1%	23	24.0%	2	2.1%	4	4.2%
19. Instructional Technology department?	32	33.3%	35	36.5%	19	19.8%	9	9.4%	1	1.0%
20. Personnel department?	19	20.2%	38	40.4%	25	26.6%	7	7.4%	5	5.3%
21. Choice plan?	5	5.2%	15	15.5%	20	20.6%	18	18.6%	39	40.2%
22. Budget department?	7	7.4%	13	13.8%	21	22.3%	18	19.1%	35	37.2%
23. Auditing department?	12	14.1%	16	18.8%	39	45.9%	6	7.1%	12	14.1%
24. MIS department?	9	10.6%	24	28.2%	37	43.5%	3	3.5%	12	14.1%
25. Office of Professional Standards?	7	7.9%	31	34.8%	34	38.2%	7	7.9%	10	11.2%
26. School Board in Pinellas County?	6	6.1%	15	15.2%	32	32.3%	19	19.2%	27	27.3%

	Very Well		Well W		Unsatisfactorily		Very Unsa	atisfactorily
	Count	Row N %	Count	Row N %	Count	Row N %	Count	Row N %
27. If you're school was included in year one of the "refresh" how well did the process go at your school?	21	24.7%	51	60.0%	12	14.1%	1	1.2%

	Very E	xtensively	Exte	ensively	Som	ewhat	Not	At All
	Count	Row N %	Count	Row N %	Count	Row N %	Count	Row N %
28. To what extent does your school use currently available technology	15	15.3%	41	41.8%	40	40.8%	2	2.0%
29. Is the behavior of your students on campus better?	7	7.2%	17	17.5%	54	55.7%	19	19.6%
30. To what extent has faculty and staff morale improved on your campus?	12	12.8%	34	36.2%	31	33.0%	17	18.1%

SCHOOL CLRWTR EVENING Cou	nt
---------------------------	----

	Strong	gly Agree	A	gree	Ne	utral	Dis	agree	Strongl	y Disagree
	Count	Row N %	Count	Row N %	Count	Row N %	Count	Row N %	Count	Row N %
1. Teachers set high, appropriate, and achievable goals for each student.	23	69.7%	10	30.3%	0	0.0%	0	0.0%	0	0.0%
2. School personnel sent good example for students at this school.	22	66.7%	11	33.3%	0	0.0%	0	0.0%	0	0.0%
3. An atmosphere of respect, trust, and pride towards adult exists and this school.	22	66.7%	10	30.3%	1	3.0%	0	0.0%	0	0.0%
4. There is open communication among parents/guardians, faculty and administrators.	17	56.7%	12	40.0%	1	3.3%	0	0.0%	0	0.0%
5. Teachers and administrators work well together at this school.	21	65.6%	11	34.4%	0	0.0%	0	0.0%	0	0.0%
6. We have fully implemented Professional Learning Communities.	5	17.2%	10	34.5%	12	41.4%	1	3.4%	1	3.4%
7. This school campus safe.	11	35.5%	19	61.3%	1	3.2%	0	0.0%	0	0.0%
8. This school campuses is kept clean and attractive.	5	15.6%	20	62.5%	3	9.4%	3	9.4%	1	3.1%
9. Schoolwide rules are enforced with fairness by school administrators.	21	63.6%	12	36.4%	0	0.0%	0	0.0%	0	0.0%
10. Principal and assistant principals listen to my concerns.	23	71.9%	9	28.1%	0	0.0%	0	0.0%	0	0.0%
11. Adequate instructional materials are available in the school.	13	39.4%	20	60.6%	0	0.0%	0	0.0%	0	0.0%
12. Quality leadership is provided by the Superintendent.	2	6.5%	5	16.1%	7	22.6%	10	32.3%	7	22.6%
13. Quality leadership is provided by the School Board.	2	6.7%	5	16.7%	11	36.7%	6	20.0%	6	20.0%

		A		В		C		D		F
	Count	Row N %								
14. Teachers in your school?	22	66.7%	11	33.3%	0	0.0%	0	0.0%	0	0.0%
15. Administrative staff in your school?	25	78.1%	6	18.8%	1	3.1%	0	0.0%	0	0.0%
16. Regional office?	5	20.0%	8	32.0%	10	40.0%	2	8.0%	0	0.0%
17. Transportation Department?	1	4.5%	8	36.4%	13	59.1%	0	0.0%	0	0.0%
18. Curriculum and Instruction department?	10	34.5%	12	41.4%	7	24.1%	0	0.0%	0	0.0%
19. Instructional Technology department?	5	19.2%	13	50.0%	7	26.9%	0	0.0%	1	3.8%
20. Personnel department?	9	31.0%	10	34.5%	7	24.1%	3	10.3%	0	0.0%
21. Choice plan?	0	0.0%	6	22.2%	10	37.0%	6	22.2%	5	18.5%
22. Budget department?	2	7.7%	4	15.4%	11	42.3%	3	11.5%	6	23.1%
23. Auditing department?	2	8.0%	8	32.0%	12	48.0%	2	8.0%	1	4.0%
24. MIS department?	2	8.7%	7	30.4%	13	56.5%	1	4.3%	0	0.0%
25. Office of Professional Standards?	2	6.9%	11	37.9%	11	37.9%	3	10.3%	2	6.9%
26. School Board in Pinellas County?	0	0.0%	11	37.9%	7	24.1%	4	13.8%	7	24.1%

	Ver	y Well	7	Vell	Unsatis	factorily	Very Unsa	atisfactorily
	Count	Row N %	Count	Row N %	Count	Row N %	Count	Row N %
27. If you're school was included in year one of the "refresh" how well did the process go at your school?	0	0.0%	9	69.2%	3	23.1%	1	7.7%

	Very E	xtensively	Exte	ensively	Som	ewhat	Not	At All
	Count	Row N %	Count	Row N %	Count	Row N %	Count	Row N %
28. To what extent does your school use currently available technology	3	10.0%	15	50.0%	10	33.3%	2	6.7%
29. Is the behavior of your students on campus better?	2	9.1%	9	40.9%	10	45.5%	1	4.5%
30. To what extent has faculty and staff morale improved on your campus?	1	4.5%	9	40.9%	5	22.7%	7	31.8%

MID 39

	Strong	ly Agree	A	gree	Ne	utral	Dis	agree	Strongl	y Disagree
	Count	Row N %	Count	Row N %	Count	Row N %	Count	Row N %	Count	Row N %
1. Teachers set high, appropriate, and achievable goals for each student.	26	66.7%	10	25.6%	2	5.1%	1	2.6%	0	0.0%
2. School personnel sent good example for students at this school.	17	43.6%	18	46.2%	3	7.7%	1	2.6%	0	0.0%
3. An atmosphere of respect, trust, and pride towards adult exists and this school.	14	36.8%	16	42.1%	6	15.8%	2	5.3%	0	0.0%
4. There is open communication among parents/guardians, faculty and administrators.	16	42.1%	13	34.2%	7	18.4%	2	5.3%	0	0.0%
5. Teachers and administrators work well together at this school.	6	16.2%	19	51.4%	7	18.9%	4	10.8%	1	2.7%
6. We have fully implemented Professional Learning Communities.	20	51.3%	14	35.9%	4	10.3%	1	2.6%	0	0.0%
7. This school campus safe.	23	59.0%	11	28.2%	4	10.3%	1	2.6%	0	0.0%
8. This school campuses is kept clean and attractive.	18	46.2%	16	41.0%	4	10.3%	1	2.6%	0	0.0%
9. Schoolwide rules are enforced with fairness by school administrators.	3	7.7%	14	35.9%	10	25.6%	9	23.1%	3	7.7%
10. Principal and assistant principals listen to my concerns.	14	35.9%	15	38.5%	7	17.9%	1	2.6%	2	5.1%
11. Adequate instructional materials are available in the school.	25	65.8%	9	23.7%	4	10.5%	0	0.0%	0	0.0%
12. Quality leadership is provided by the Superintendent.	0	0.0%	3	7.9%	18	47.4%	9	23.7%	8	21.1%
13. Quality leadership is provided by the School Board.	0	0.0%	2	5.3%	21	55.3%	9	23.7%	6	15.8%

		A		В		C		D		F
	Coun	Row N %	Count	Row N %						
14. Teachers in your school?	27	71.1%	11	28.9%	0	0.0%	0	0.0%	0	0.0%
15. Administrative staff in your school?	18	47.4%	10	26.3%	8	21.1%	1	2.6%	1	2.6%
16. Regional office?	1	2.6%	13	34.2%	18	47.4%	4	10.5%	2	5.3%
17. Transportation Department?	3	9.4%	4	12.5%	23	71.9%	2	6.3%	0	0.0%
18. Curriculum and Instruction department?	5	14.7%	15	44.1%	11	32.4%	2	5.9%	1	2.9%
19. Instructional Technology department?	2	5.7%	20	57.1%	11	31.4%	2	5.7%	0	0.0%
20. Personnel department?	2	5.7%	20	57.1%	12	34.3%	1	2.9%	0	0.0%
21. Choice plan?	0	0.0%	1	2.9%	10	28.6%	18	51.4%	6	17.1%
22. Budget department?	0	0.0%	5	13.9%	15	41.7%	9	25.0%	7	19.4%
23. Auditing department?	0	0.0%	13	39.4%	16	48.5%	2	6.1%	2	6.1%
24. MIS department?	0	0.0%	8	28.6%	16	57.1%	2	7.1%	2	7.1%
25. Office of Professional Standards?	1	2.9%	14	41.2%	15	44.1%	3	8.8%	1	2.9%
26. School Board in Pinellas County?	1	2.9%	3	8.6%	17	48.6%	9	25.7%	5	14.3%

	Ver	y Well	1	Vell	Unsatis	sfactorily	Very Unsa	atisfactorily
	Count	Row N %	Count	Row N %	Count	Row N %	Count	Row N %
27. If you're school was included in year one of the "refresh" how well did the process go at your school?	10	43.5%	11	47.8%	2	8.7%	0	0.0%

	Very E	xtensively	Exte	ensively	Som	ewhat	Not	At All
	Count	Row N %	Count	Row N %	Count	Row N %	Count	Row N %
28. To what extent does your school use currently available technology	13	39.4%	19	57.6%	1	3.0%	0	0.0%
29. Is the behavior of your students on campus better?	5	15.6%	12	37.5%	11	34.4%	4	12.5%
30. To what extent has faculty and staff morale improved on your campus?	0	0.0%	3	9.4%	13	40.6%	16	50.0%

|--|

	Strong	ly Agree	A	gree	Ne	utral	Dis	agree	Strongl	y Disagree
	Count	Row N %	Count	Row N %	Count	Row N %	Count	Row N %	Count	Row N %
1. Teachers set high, appropriate, and achievable goals for each student.	25	28.4%	52	59.1%	11	12.5%	0	0.0%	0	0.0%
2. School personnel sent good example for students at this school.	27	30.7%	55	62.5%	5	5.7%	1	1.1%	0	0.0%
3. An atmosphere of respect, trust, and pride towards adult exists and this school.	20	22.7%	39	44.3%	12	13.6%	13	14.8%	4	4.5%
4. There is open communication among parents/guardians, faculty and administrators.	20	22.7%	47	53.4%	11	12.5%	9	10.2%	1	1.1%
5. Teachers and administrators work well together at this school.	21	23.9%	43	48.9%	13	14.8%	10	11.4%	1	1.1%
6. We have fully implemented Professional Learning Communities.	33	37.5%	34	38.6%	15	17.0%	5	5.7%	1	1.1%
7. This school campus safe.	28	31.5%	49	55.1%	5	5.6%	7	7.9%	0	0.0%
8. This school campuses is kept clean and attractive.	40	45.5%	43	48.9%	5	5.7%	0	0.0%	0	0.0%
9. Schoolwide rules are enforced with fairness by school administrators.	18	20.7%	34	39.1%	12	13.8%	18	20.7%	5	5.7%
10. Principal and assistant principals listen to my concerns.	34	38.2%	38	42.7%	12	13.5%	5	5.6%	0	0.0%
11. Adequate instructional materials are available in the school.	17	19.5%	34	39.1%	22	25.3%	12	13.8%	2	2.3%
12. Quality leadership is provided by the Superintendent.	13	14.9%	23	26.4%	22	25.3%	19	21.8%	10	11.5%
13. Quality leadership is provided by the School Board.	10	11.5%	25	28.7%	27	31.0%	20	23.0%	5	5.7%

				_		~		_		_
		A		В		C		D		F
	Count	Row N %								
14. Teachers in your school?	29	32.2%	54	60.0%	6	6.7%	1	1.1%	0	0.0%
15. Administrative staff in your school?	38	42.2%	34	37.8%	17	18.9%	1	1.1%	0	0.0%
16. Regional office?	25	31.6%	29	36.7%	22	27.8%	2	2.5%	1	1.3%
17. Transportation Department?	12	15.8%	24	31.6%	32	42.1%	8	10.5%	0	0.0%
18. Curriculum and Instruction department?	26	31.3%	33	39.8%	22	26.5%	1	1.2%	1	1.2%
19. Instructional Technology department?	29	35.8%	33	40.7%	18	22.2%	0	0.0%	1	1.2%
20. Personnel department?	31	38.8%	31	38.8%	13	16.3%	4	5.0%	1	1.3%
21. Choice plan?	8	9.8%	8	9.8%	21	25.6%	25	30.5%	20	24.4%
22. Budget department?	21	27.3%	16	20.8%	22	28.6%	11	14.3%	7	9.1%
23. Auditing department?	24	33.3%	20	27.8%	23	31.9%	2	2.8%	3	4.2%
24. MIS department?	25	37.3%	17	25.4%	22	32.8%	0	0.0%	3	4.5%
25. Office of Professional Standards?	29	38.2%	16	21.1%	22	28.9%	5	6.6%	4	5.3%
26. School Board in Pinellas County?	22	26.2%	21	25.0%	24	28.6%	14	16.7%	3	3.6%

	Ver	Very Well		ery Well Well		Unsatisfactorily		y Very Unsatisfactor	
	Count Row N %		Count	Row N %	Count Row N %		Count	Row N %	
27. If you're school was included in year one of the "refresh" how well did the process go at your school?	26	43.3%	33	55.0%	1	1.7%	0	0.0%	

	Very E	xtensively	Exte	ensively	Somewhat		Not	At All
	Count Row N %		Count	Row N %	Count Row N %		Count	Row N %
28. To what extent does your school use currently available technology	12	14.3%	48	57.1%	24	28.6%	0	0.0%
29. Is the behavior of your students on campus better?	2	2.4%	37	43.5%	33	38.8%	13	15.3%
30. To what extent has faculty and staff morale improved on your campus?	1	1.2%	28	34.6%	32	39.5%	20	24.7%

|--|

	Strong	gly Agree	A	gree	Ne	utral	Dis	agree	Strongl	y Disagree
	Count	Row N %	Count	Row N %	Count	Row N %	Count	Row N %	Count	Row N %
1. Teachers set high, appropriate, and achievable goals for each student.	45	77.6%	12	20.7%	1	1.7%	0	0.0%	0	0.0%
2. School personnel sent good example for students at this school.	41	70.7%	15	25.9%	2	3.4%	0	0.0%	0	0.0%
3. An atmosphere of respect, trust, and pride towards adult exists and this school.	35	60.3%	18	31.0%	5	8.6%	0	0.0%	0	0.0%
4. There is open communication among parents/guardians, faculty and administrators.	25	43.9%	29	50.9%	3	5.3%	0	0.0%	0	0.0%
5. Teachers and administrators work well together at this school.	24	42.1%	26	45.6%	6	10.5%	1	1.8%	0	0.0%
6. We have fully implemented Professional Learning Communities.	38	65.5%	15	25.9%	5	8.6%	0	0.0%	0	0.0%
7. This school campus safe.	40	69.0%	11	19.0%	4	6.9%	2	3.4%	1	1.7%
8. This school campuses is kept clean and attractive.	36	62.1%	20	34.5%	2	3.4%	0	0.0%	0	0.0%
9. Schoolwide rules are enforced with fairness by school administrators.	30	51.7%	22	37.9%	3	5.2%	3	5.2%	0	0.0%
10. Principal and assistant principals listen to my concerns.	31	53.4%	16	27.6%	5	8.6%	5	8.6%	1	1.7%
11. Adequate instructional materials are available in the school.	29	53.7%	19	35.2%	5	9.3%	1	1.9%	0	0.0%
12. Quality leadership is provided by the Superintendent.	7	12.7%	13	23.6%	23	41.8%	10	18.2%	2	3.6%
13. Quality leadership is provided by the School Board.	6	10.7%	27	48.2%	20	35.7%	2	3.6%	1	1.8%

		A		В		C		D		F
	Count	Row N %								
14. Teachers in your school?	45	80.4%	11	19.6%	0	0.0%	0	0.0%	0	0.0%
15. Administrative staff in your school?	36	63.2%	15	26.3%	6	10.5%	0	0.0%	0	0.0%
16. Regional office?	17	34.7%	18	36.7%	14	28.6%	0	0.0%	0	0.0%
17. Transportation Department?	11	22.0%	25	50.0%	13	26.0%	1	2.0%	0	0.0%
18. Curriculum and Instruction department?	19	36.5%	29	55.8%	3	5.8%	1	1.9%	0	0.0%
19. Instructional Technology department?	19	35.8%	25	47.2%	9	17.0%	0	0.0%	0	0.0%
20. Personnel department?	21	40.4%	23	44.2%	7	13.5%	1	1.9%	0	0.0%
21. Choice plan?	7	14.3%	18	36.7%	13	26.5%	7	14.3%	4	8.2%
22. Budget department?	5	9.8%	16	31.4%	19	37.3%	7	13.7%	4	7.8%
23. Auditing department?	8	17.8%	15	33.3%	20	44.4%	2	4.4%	0	0.0%
24. MIS department?	9	20.9%	16	37.2%	15	34.9%	2	4.7%	1	2.3%
25. Office of Professional Standards?	14	29.8%	22	46.8%	11	23.4%	0	0.0%	0	0.0%
26. School Board in Pinellas County?	10	18.9%	24	45.3%	15	28.3%	3	5.7%	1	1.9%

	Ver	y Well	1	Vell	Unsatis	sfactorily	Very Unsa	atisfactorily
	Count	Row N %	Count	Row N %	Count	Row N %	Count	Row N %
27. If you're school was included in year one of the "refresh" how well did the process go at your school?	6	15.4%	29	74.4%	3	7.7%	1	2.6%

	Very E	xtensively	Exte	ensively	Som	ewhat	Not	At All
	Count	Row N %	Count Row N %		Count Row N %		Count	Row N %
28. To what extent does your school use currently available technology	17	30.9%	31	56.4%	7	12.7%	0	0.0%
29. Is the behavior of your students on campus better?	21	40.4%	22	42.3%	9	17.3%	0	0.0%
30. To what extent has faculty and staff morale improved on your campus?	2	4.2%	25	52.1%	17	35.4%	4	8.3%

SCHOOL CURLEW CREEK ELEM $\frac{Count}{63}$

	Strong	gly Agree	A	gree	Ne	utral	Dis	agree	Strongl	y Disagree
	Count	Row N %	Count	Row N %	Count	Row N %	Count	Row N %	Count	Row N %
1. Teachers set high, appropriate, and achievable goals for each student.	44	73.3%	15	25.0%	1	1.7%	0	0.0%	0	0.0%
2. School personnel sent good example for students at this school.	40	63.5%	22	34.9%	1	1.6%	0	0.0%	0	0.0%
3. An atmosphere of respect, trust, and pride towards adult exists and this school.	22	34.9%	30	47.6%	8	12.7%	3	4.8%	0	0.0%
4. There is open communication among parents/guardians, faculty and administrators.	22	34.9%	29	46.0%	10	15.9%	2	3.2%	0	0.0%
5. Teachers and administrators work well together at this school.	26	41.3%	26	41.3%	10	15.9%	1	1.6%	0	0.0%
6. We have fully implemented Professional Learning Communities.	40	65.6%	19	31.1%	1	1.6%	1	1.6%	0	0.0%
7. This school campus safe.	37	59.7%	21	33.9%	2	3.2%	1	1.6%	1	1.6%
8. This school campuses is kept clean and attractive.	28	44.4%	24	38.1%	5	7.9%	5	7.9%	1	1.6%
9. Schoolwide rules are enforced with fairness by school administrators.	28	45.2%	21	33.9%	9	14.5%	3	4.8%	1	1.6%
10. Principal and assistant principals listen to my concerns.	26	41.3%	30	47.6%	4	6.3%	3	4.8%	0	0.0%
11. Adequate instructional materials are available in the school.	25	42.4%	33	55.9%	1	1.7%	0	0.0%	0	0.0%
12. Quality leadership is provided by the Superintendent.	2	3.5%	14	24.6%	21	36.8%	17	29.8%	3	5.3%
13. Quality leadership is provided by the School Board.	6	10.5%	15	26.3%	29	50.9%	7	12.3%	0	0.0%

		A		В		C		D		F
	Count	Row N %								
14. Teachers in your school?	49	77.8%	12	19.0%	1	1.6%	1	1.6%	0	0.0%
15. Administrative staff in your school?	38	62.3%	17	27.9%	5	8.2%	1	1.6%	0	0.0%
16. Regional office?	15	28.8%	21	40.4%	16	30.8%	0	0.0%	0	0.0%
17. Transportation Department?	13	24.1%	19	35.2%	19	35.2%	1	1.9%	2	3.7%
18. Curriculum and Instruction department?	13	22.8%	29	50.9%	15	26.3%	0	0.0%	0	0.0%
19. Instructional Technology department?	14	24.1%	32	55.2%	11	19.0%	1	1.7%	0	0.0%
20. Personnel department?	18	32.1%	24	42.9%	13	23.2%	1	1.8%	0	0.0%
21. Choice plan?	3	5.3%	11	19.3%	19	33.3%	15	26.3%	9	15.8%
22. Budget department?	2	3.8%	7	13.5%	23	44.2%	11	21.2%	9	17.3%
23. Auditing department?	6	12.0%	18	36.0%	22	44.0%	3	6.0%	1	2.0%
24. MIS department?	8	15.4%	21	40.4%	21	40.4%	2	3.8%	0	0.0%
25. Office of Professional Standards?	8	16.0%	22	44.0%	16	32.0%	4	8.0%	0	0.0%
26. School Board in Pinellas County?	7	12.7%	19	34.5%	23	41.8%	5	9.1%	1	1.8%

	Ver	y Well	1	Well	Unsatisfactorily		Very Unsatisfactor	
	Count	Row N %	Count	Row N %	Count	Row N %	Count	Row N %
27. If you're school was included in year one of the "refresh" how well did the process go at your school?	21	39.6%	32	60.4%	0	0.0%	0	0.0%

	Very E	xtensively	Exte	ensively	Som	ewhat	Not	At All
	Count	Row N %	Count	Row N %	Count	Row N %	Count	Row N %
28. To what extent does your school use currently available technology	19	31.7%	36	60.0%	5	8.3%	0	0.0%
29. Is the behavior of your students on campus better?	4	6.8%	19	32.2%	29	49.2%	7	11.9%
30. To what extent has faculty and staff morale improved on your campus?	2	3.8%	17	32.1%	21	39.6%	13	24.5%

	Strong	gly Agree	A	gree	Ne	utral	Dis	agree	Strongl	y Disagree
	Count	Row N %	Count	Row N %	Count	Row N %	Count	Row N %	Count	Row N %
1. Teachers set high, appropriate, and achievable goals for each student.	3	5.1%	30	50.8%	17	28.8%	7	11.9%	2	3.4%
2. School personnel sent good example for students at this school.	1	1.7%	25	42.4%	18	30.5%	12	20.3%	3	5.1%
3. An atmosphere of respect, trust, and pride towards adult exists and this school.	1	1.7%	12	20.3%	13	22.0%	21	35.6%	12	20.3%
4. There is open communication among parents/guardians, faculty and administrators.	5	8.5%	22	37.3%	16	27.1%	12	20.3%	4	6.8%
5. Teachers and administrators work well together at this school.	6	10.3%	19	32.8%	16	27.6%	13	22.4%	4	6.9%
6. We have fully implemented Professional Learning Communities.	8	13.8%	25	43.1%	15	25.9%	8	13.8%	2	3.4%
7. This school campus safe.	3	5.2%	16	27.6%	13	22.4%	15	25.9%	11	19.0%
8. This school campuses is kept clean and attractive.	11	18.6%	21	35.6%	18	30.5%	7	11.9%	2	3.4%
9. Schoolwide rules are enforced with fairness by school administrators.	4	6.8%	13	22.0%	20	33.9%	14	23.7%	8	13.6%
10. Principal and assistant principals listen to my concerns.	12	20.7%	27	46.6%	12	20.7%	7	12.1%	0	0.0%
11. Adequate instructional materials are available in the school.	7	12.3%	31	54.4%	13	22.8%	4	7.0%	2	3.5%
12. Quality leadership is provided by the Superintendent.	1	1.7%	8	13.6%	21	35.6%	19	32.2%	10	16.9%
13. Quality leadership is provided by the School Board.	2	3.4%	9	15.5%	25	43.1%	15	25.9%	7	12.1%

		A		В	C		D			F
	Count	Row N %								
14. Teachers in your school?	5	8.5%	24	40.7%	19	32.2%	8	13.6%	3	5.1%
15. Administrative staff in your school?	11	18.6%	20	33.9%	16	27.1%	9	15.3%	3	5.1%
16. Regional office?	4	7.4%	16	29.6%	27	50.0%	6	11.1%	1	1.9%
17. Transportation Department?	5	8.6%	23	39.7%	23	39.7%	5	8.6%	2	3.4%
18. Curriculum and Instruction department?	4	6.9%	26	44.8%	20	34.5%	5	8.6%	3	5.2%
19. Instructional Technology department?	12	21.1%	21	36.8%	15	26.3%	9	15.8%	0	0.0%
20. Personnel department?	8	14.0%	30	52.6%	14	24.6%	4	7.0%	1	1.8%
21. Choice plan?	1	2.0%	10	20.0%	20	40.0%	12	24.0%	7	14.0%
22. Budget department?	2	3.7%	8	14.8%	18	33.3%	13	24.1%	13	24.1%
23. Auditing department?	2	3.8%	11	21.2%	31	59.6%	3	5.8%	5	9.6%
24. MIS department?	3	6.1%	8	16.3%	29	59.2%	5	10.2%	4	8.2%
25. Office of Professional Standards?	4	7.3%	19	34.5%	22	40.0%	4	7.3%	6	10.9%
26. School Board in Pinellas County?	2	3.5%	16	28.1%	19	33.3%	9	15.8%	11	19.3%

	Ver	Very Well Well			Unsatis	sfactorily	Very Unsatisfactori	
	Count	Row N %	Count	Row N %	Count	Row N %	Count	Row N %
27. If you're school was included in year one of the "refresh" how well did the process go at your school?	5	10.2%	29	59.2%	13	26.5%	2	4.1%

	Very Extensively		Exte	ensively	Som	ewhat	Not At All	
	Count	Row N %	Count	Row N %	Count	Row N %	Count	Row N %
28. To what extent does your school use currently available technology	9	15.5%	15	25.9%	33	56.9%	1	1.7%
29. Is the behavior of your students on campus better?	0	0.0%	9	15.8%	28	49.1%	20	35.1%
30. To what extent has faculty and staff morale improved on your campus?	0	0.0%	10	17.9%	28	50.0%	18	32.1%

SCHOOL	DAVIS	Count
SCHOOL	ELEM	60

	Strong	ly Agree	A	gree	Ne	utral	Dis	agree	Strongl	y Disagree
	Count	Row N %	Count	Row N %	Count	Row N %	Count	Row N %	Count	Row N %
1. Teachers set high, appropriate, and achievable goals for each student.	44	74.6%	14	23.7%	0	0.0%	1	1.7%	0	0.0%
2. School personnel sent good example for students at this school.	39	67.2%	17	29.3%	2	3.4%	0	0.0%	0	0.0%
3. An atmosphere of respect, trust, and pride towards adult exists and this school.	35	59.3%	22	37.3%	2	3.4%	0	0.0%	0	0.0%
4. There is open communication among parents/guardians, faculty and administrators.	32	54.2%	24	40.7%	2	3.4%	1	1.7%	0	0.0%
5. Teachers and administrators work well together at this school.	34	56.7%	24	40.0%	2	3.3%	0	0.0%	0	0.0%
6. We have fully implemented Professional Learning Communities.	33	56.9%	20	34.5%	5	8.6%	0	0.0%	0	0.0%
7. This school campus safe.	26	44.1%	29	49.2%	3	5.1%	1	1.7%	0	0.0%
8. This school campuses is kept clean and attractive.	13	22.0%	23	39.0%	6	10.2%	11	18.6%	6	10.2%
9. Schoolwide rules are enforced with fairness by school administrators.	30	50.8%	21	35.6%	3	5.1%	4	6.8%	1	1.7%
10. Principal and assistant principals listen to my concerns.	41	69.5%	15	25.4%	2	3.4%	1	1.7%	0	0.0%
11. Adequate instructional materials are available in the school.	27	49.1%	21	38.2%	6	10.9%	1	1.8%	0	0.0%
12. Quality leadership is provided by the Superintendent.	6	10.7%	14	25.0%	23	41.1%	10	17.9%	3	5.4%
13. Quality leadership is provided by the School Board.	4	6.9%	16	27.6%	30	51.7%	8	13.8%	0	0.0%

		A		В		C		D		F
	Count	Row N %								
14. Teachers in your school?	42	76.4%	13	23.6%	0	0.0%	0	0.0%	0	0.0%
15. Administrative staff in your school?	39	70.9%	12	21.8%	4	7.3%	0	0.0%	0	0.0%
16. Regional office?	6	13.6%	26	59.1%	11	25.0%	1	2.3%	0	0.0%
17. Transportation Department?	7	14.6%	19	39.6%	20	41.7%	2	4.2%	0	0.0%
18. Curriculum and Instruction department?	8	16.3%	22	44.9%	18	36.7%	1	2.0%	0	0.0%
19. Instructional Technology department?	9	18.8%	24	50.0%	14	29.2%	1	2.1%	0	0.0%
20. Personnel department?	11	23.4%	23	48.9%	12	25.5%	0	0.0%	1	2.1%
21. Choice plan?	4	7.5%	4	7.5%	9	17.0%	19	35.8%	17	32.1%
22. Budget department?	4	8.7%	7	15.2%	13	28.3%	15	32.6%	7	15.2%
23. Auditing department?	4	9.8%	10	24.4%	27	65.9%	0	0.0%	0	0.0%
24. MIS department?	5	12.2%	11	26.8%	24	58.5%	0	0.0%	1	2.4%
25. Office of Professional Standards?	5	12.2%	17	41.5%	19	46.3%	0	0.0%	0	0.0%
26. School Board in Pinellas County?	3	5.9%	15	29.4%	26	51.0%	7	13.7%	0	0.0%

	Ver	Very Well Well			Unsatis	sfactorily	Very Unsatisfactor	
	Count	Row N %	Count	Row N %	Count	Row N %	Count	Row N %
27. If you're school was included in year one of the "refresh" how well did the process go at your school?	18	37.5%	28	58.3%	2	4.2%	0	0.0%

	Very Extensively		Exte	ensively	Son	newhat	Not	At All
	Count	Row N %	Count	Row N %	Count	Row N %	Count	Row N %
28. To what extent does your school use currently available technology	16	28.1%	32	56.1%	9	15.8%	0	0.0%
29. Is the behavior of your students on campus better?	3	5.7%	17	32.1%	27	50.9%	6	11.3%
30. To what extent has faculty and staff morale improved on your campus?	4	7.4%	19	35.2%	21	38.9%	10	18.5%

SCHOOL DIXIE HOLLINS HIGH Cou	1
-------------------------------	---

	Strong	gly Agree	A	gree	Ne	utral	Disagree		Strongl	y Disagree
	Count	Row N %	Count	Row N %	Count	Row N %	Count	Row N %	Count	Row N %
1. Teachers set high, appropriate, and achievable goals for each student.	23	21.1%	60	55.0%	20	18.3%	6	5.5%	0	0.0%
2. School personnel sent good example for students at this school.	19	17.3%	58	52.7%	24	21.8%	8	7.3%	1	0.9%
3. An atmosphere of respect, trust, and pride towards adult exists and this school.	12	11.0%	34	31.2%	26	23.9%	28	25.7%	9	8.3%
4. There is open communication among parents/guardians, faculty and administrators.	9	8.3%	41	37.6%	32	29.4%	17	15.6%	10	9.2%
5. Teachers and administrators work well together at this school.	13	11.8%	38	34.5%	34	30.9%	20	18.2%	5	4.5%
6. We have fully implemented Professional Learning Communities.	11	10.1%	23	21.1%	36	33.0%	24	22.0%	15	13.8%
7. This school campus safe.	11	10.1%	57	52.3%	29	26.6%	10	9.2%	2	1.8%
8. This school campuses is kept clean and attractive.	9	8.2%	47	42.7%	26	23.6%	17	15.5%	11	10.0%
9. Schoolwide rules are enforced with fairness by school administrators.	8	7.3%	40	36.7%	22	20.2%	27	24.8%	12	11.0%
10. Principal and assistant principals listen to my concerns.	14	12.8%	42	38.5%	26	23.9%	21	19.3%	6	5.5%
11. Adequate instructional materials are available in the school.	13	12.1%	40	37.4%	30	28.0%	17	15.9%	7	6.5%
12. Quality leadership is provided by the Superintendent.	4	3.6%	9	8.2%	37	33.6%	34	30.9%	26	23.6%
13. Quality leadership is provided by the School Board.	3	2.8%	15	13.8%	41	37.6%	32	29.4%	18	16.5%

		A		В		C		D		F
_	Count	Row N %								
14. Teachers in your school?	31	29.2%	56	52.8%	18	17.0%	1	0.9%	0	0.0%
15. Administrative staff in your school?	20	18.2%	44	40.0%	27	24.5%	14	12.7%	5	4.5%
16. Regional office?	9	8.5%	26	24.5%	56	52.8%	9	8.5%	6	5.7%
17. Transportation Department?	6	5.8%	35	34.0%	40	38.8%	16	15.5%	6	5.8%
18. Curriculum and Instruction department?	13	12.5%	43	41.3%	38	36.5%	9	8.7%	1	1.0%
19. Instructional Technology department?	16	15.4%	36	34.6%	44	42.3%	4	3.8%	4	3.8%
20. Personnel department?	9	8.8%	48	47.1%	36	35.3%	8	7.8%	1	1.0%
21. Choice plan?	1	1.0%	16	15.2%	36	34.3%	22	21.0%	30	28.6%
22. Budget department?	2	1.9%	16	15.2%	41	39.0%	26	24.8%	20	19.0%
23. Auditing department?	3	3.0%	23	23.0%	59	59.0%	8	8.0%	7	7.0%
24. MIS department?	2	2.2%	17	18.5%	58	63.0%	8	8.7%	7	7.6%
25. Office of Professional Standards?	8	7.8%	35	34.0%	44	42.7%	8	7.8%	8	7.8%
26. School Board in Pinellas County?	6	5.6%	21	19.4%	44	40.7%	21	19.4%	16	14.8%

	Very Well		1	Well	Unsatis	factorily	Very Unsatisfacto	
	Count	Row N %	Count	Row N %	Count	Row N %	Count	Row N %
27. If you're school was included in year one of the "refresh" how well did the process go at your school?	22	26.5%	48	57.8%	8	9.6%	5	6.0%

	Very E	Very Extensively		ensively	Som	ewhat	Not	At All
	Count	Row N %	Count	Row N %	Count	Row N %	Count	Row N %
28. To what extent does your school use currently available technology	12	11.5%	44	42.3%	47	45.2%	1	1.0%
29. Is the behavior of your students on campus better?	2	1.9%	19	17.9%	69	65.1%	16	15.1%
30. To what extent has faculty and staff morale improved on your campus?	0	0.0%	19	18.3%	44	42.3%	41	39.4%

|--|

	Strong	gly Agree	A	gree	Ne	utral	Disagree		Strongl	y Disagree
	Count	Row N %	Count	Row N %	Count	Row N %	Count	Row N %	Count	Row N %
1. Teachers set high, appropriate, and achievable goals for each student.	10	83.3%	2	16.7%	0	0.0%	0	0.0%	0	0.0%
2. School personnel sent good example for students at this school.	11	91.7%	1	8.3%	0	0.0%	0	0.0%	0	0.0%
3. An atmosphere of respect, trust, and pride towards adult exists and this school.	10	83.3%	1	8.3%	1	8.3%	0	0.0%	0	0.0%
4. There is open communication among parents/guardians, faculty and administrators.	9	75.0%	2	16.7%	0	0.0%	1	8.3%	0	0.0%
5. Teachers and administrators work well together at this school.	10	83.3%	0	0.0%	0	0.0%	2	16.7%	0	0.0%
6. We have fully implemented Professional Learning Communities.	8	66.7%	1	8.3%	2	16.7%	1	8.3%	0	0.0%
7. This school campus safe.	8	66.7%	3	25.0%	1	8.3%	0	0.0%	0	0.0%
8. This school campuses is kept clean and attractive.	7	58.3%	3	25.0%	2	16.7%	0	0.0%	0	0.0%
9. Schoolwide rules are enforced with fairness by school administrators.	9	75.0%	2	16.7%	0	0.0%	1	8.3%	0	0.0%
10. Principal and assistant principals listen to my concerns.	11	91.7%	1	8.3%	0	0.0%	0	0.0%	0	0.0%
11. Adequate instructional materials are available in the school.	11	91.7%	1	8.3%	0	0.0%	0	0.0%	0	0.0%
12. Quality leadership is provided by the Superintendent.	7	58.3%	0	0.0%	5	41.7%	0	0.0%	0	0.0%
13. Quality leadership is provided by the School Board.	7	58.3%	0	0.0%	5	41.7%	0	0.0%	0	0.0%

		A		В		C	D			F
	Count	Row N %								
14. Teachers in your school?	9	75.0%	3	25.0%	0	0.0%	0	0.0%	0	0.0%
15. Administrative staff in your school?	10	83.3%	1	8.3%	1	8.3%	0	0.0%	0	0.0%
16. Regional office?	4	33.3%	6	50.0%	2	16.7%	0	0.0%	0	0.0%
17. Transportation Department?	3	30.0%	4	40.0%	2	20.0%	1	10.0%	0	0.0%
18. Curriculum and Instruction department?	3	27.3%	5	45.5%	3	27.3%	0	0.0%	0	0.0%
19. Instructional Technology department?	3	25.0%	7	58.3%	2	16.7%	0	0.0%	0	0.0%
20. Personnel department?	3	27.3%	7	63.6%	1	9.1%	0	0.0%	0	0.0%
21. Choice plan?	2	18.2%	4	36.4%	5	45.5%	0	0.0%	0	0.0%
22. Budget department?	1	9.1%	5	45.5%	4	36.4%	1	9.1%	0	0.0%
23. Auditing department?	1	10.0%	6	60.0%	2	20.0%	1	10.0%	0	0.0%
24. MIS department?	1	11.1%	6	66.7%	2	22.2%	0	0.0%	0	0.0%
25. Office of Professional Standards?	2	20.0%	6	60.0%	2	20.0%	0	0.0%	0	0.0%
26. School Board in Pinellas County?	2	18.2%	5	45.5%	4	36.4%	0	0.0%	0	0.0%

	Very Well		Well Well			factorily	y Very Unsatisfactor	
	Count	Row N %	Count	Row N %	Count	Row N %	Count	Row N %
27. If you're school was included in year one of the "refresh" how well did the process go at your school?	0	0.0%	4	100.0%	0	0.0%	0	0.0%

	Very Extensively		Exte	ensively	Som	ewhat	Not At All	
	Count	Row N %	Count	Row N %	Count	Row N %	Count	Row N %
28. To what extent does your school use currently available technology	5	45.5%	6	54.5%	0	0.0%	0	0.0%
29. Is the behavior of your students on campus better?	2	20.0%	4	40.0%	3	30.0%	1	10.0%
30. To what extent has faculty and staff morale improved on your campus?	1	9.1%	7	63.6%	1	9.1%	2	18.2%

	Stron	gly Agree	A	Agree	Ne	eutral	Disagree		Strong	ly Disagree
	Count	Row N %	Count	Row N %	Count	Row N %	Count	Row N %	Count	Row N %
1. Teachers set high, appropriate, and achievable goals for each student.	25	56.8%	16	36.4%	3	6.8%	0	0.0%	0	0.0%
2. School personnel sent good example for students at this school.	25	56.8%	13	29.5%	3	6.8%	3	6.8%	0	0.0%
3. An atmosphere of respect, trust, and pride towards adult exists and this school.	7	15.9%	11	25.0%	5	11.4%	14	31.8%	7	15.9%
4. There is open communication among parents/guardians, faculty and administrators.	7	15.9%	25	56.8%	7	15.9%	5	11.4%	0	0.0%
5. Teachers and administrators work well together at this school.	15	34.1%	15	34.1%	9	20.5%	4	9.1%	1	2.3%
6. We have fully implemented Professional Learning Communities.	11	26.2%	21	50.0%	5	11.9%	4	9.5%	1	2.4%
7. This school campus safe.	13	31.0%	19	45.2%	7	16.7%	1	2.4%	2	4.8%
8. This school campuses is kept clean and attractive.	31	70.5%	10	22.7%	1	2.3%	1	2.3%	1	2.3%
9. Schoolwide rules are enforced with fairness by school administrators.	11	25.0%	10	22.7%	11	25.0%	7	15.9%	5	11.4%
10. Principal and assistant principals listen to my concerns.	21	46.7%	16	35.6%	4	8.9%	2	4.4%	2	4.4%
11. Adequate instructional materials are available in the school.	23	53.5%	19	44.2%	1	2.3%	0	0.0%	0	0.0%
12. Quality leadership is provided by the Superintendent.	7	16.3%	7	16.3%	15	34.9%	8	18.6%	6	14.0%
13. Quality leadership is provided by the School Board.	6	14.0%	4	9.3%	24	55.8%	8	18.6%	1	2.3%

		A		В		C		D		F
	Count	Row N %								
14. Teachers in your school?	26	60.5%	12	27.9%	5	11.6%	0	0.0%	0	0.0%
15. Administrative staff in your school?	20	46.5%	10	23.3%	10	23.3%	2	4.7%	1	2.3%
16. Regional office?	9	23.7%	12	31.6%	13	34.2%	4	10.5%	0	0.0%
17. Transportation Department?	7	18.4%	11	28.9%	12	31.6%	7	18.4%	1	2.6%
18. Curriculum and Instruction department?	11	29.7%	9	24.3%	13	35.1%	4	10.8%	0	0.0%
19. Instructional Technology department?	11	29.7%	10	27.0%	13	35.1%	2	5.4%	1	2.7%
20. Personnel department?	14	36.8%	12	31.6%	8	21.1%	4	10.5%	0	0.0%
21. Choice plan?	1	2.4%	3	7.1%	10	23.8%	14	33.3%	14	33.3%
22. Budget department?	5	13.9%	6	16.7%	8	22.2%	8	22.2%	9	25.0%
23. Auditing department?	5	15.6%	5	15.6%	13	40.6%	6	18.8%	3	9.4%
24. MIS department?	4	14.8%	4	14.8%	13	48.1%	6	22.2%	0	0.0%
25. Office of Professional Standards?	9	25.0%	6	16.7%	15	41.7%	3	8.3%	3	8.3%
26. School Board in Pinellas County?	5	13.2%	7	18.4%	14	36.8%	7	18.4%	5	13.2%

	Very Well		,	Well	Unsati	sfactorily	Very Unsatisfactorily	
	Count	Row N %	Count	Row N %	Count	Row N %	Count	Row N %
27. If you're school was included in year one of the "refresh" how well did the process go at your school?	17	48.6%	17	48.6%	1	2.9%	0	0.0%
your schoor:								

	Very l	Extensively	Ext	ensively	Son	newhat	Not At All	
	Count	Row N %	Count	Row N %	Count	Row N %	Count	Row N %
28. To what extent does your school use currently available technology	27	62.8%	15	34.9%	1	2.3%	0	0.0%
29. Is the behavior of your students on campus better?	4	9.3%	8	18.6%	13	30.2%	18	41.9%
30. To what extent has faculty and staff morale improved on your campus?	4	9.3%	5	11.6%	10	23.3%	24	55.8%

	Stron	gly Agree	A	gree	Ne	eutral	D	isagree	Strong	ly Disagree
	Count	Row N %	Count	Row N %	Count	Row N %	Count	Row N %	Count	Row N %
1. Teachers set high, appropriate, and achievable goals for each student.	18	20.2%	52	58.4%	12	13.5%	7	7.9%	0	0.0%
2. School personnel sent good example for students at this school.	15	16.9%	43	48.3%	19	21.3%	10	11.2%	2	2.2%
3. An atmosphere of respect, trust, and pride towards adult exists and this school.	11	12.6%	27	31.0%	22	25.3%	17	19.5%	10	11.5%
4. There is open communication among parents/guardians, faculty and administrators.	13	14.6%	36	40.4%	22	24.7%	11	12.4%	7	7.9%
5. Teachers and administrators work well together at this school.	13	14.6%	26	29.2%	29	32.6%	14	15.7%	7	7.9%
6. We have fully implemented Professional Learning Communities.	8	9.3%	22	25.6%	24	27.9%	17	19.8%	15	17.4%
7. This school campus safe.	20	22.7%	45	51.1%	17	19.3%	6	6.8%	0	0.0%
8. This school campuses is kept clean and attractive.	28	31.5%	52	58.4%	6	6.7%	2	2.2%	1	1.1%
9. Schoolwide rules are enforced with fairness by school administrators.	10	11.4%	30	34.1%	14	15.9%	23	26.1%	11	12.5%
10. Principal and assistant principals listen to my concerns.	25	28.7%	28	32.2%	18	20.7%	12	13.8%	4	4.6%
11. Adequate instructional materials are available in the school.	10	11.6%	40	46.5%	18	20.9%	14	16.3%	4	4.7%
12. Quality leadership is provided by the Superintendent.	3	3.5%	8	9.3%	25	29.1%	21	24.4%	29	33.7%
13. Quality leadership is provided by the School Board.	2	2.3%	12	14.0%	33	38.4%	19	22.1%	20	23.3%

		A		В		C		D		F
	Count	Row N %								
14. Teachers in your school?	21	23.6%	54	60.7%	13	14.6%	1	1.1%	0	0.0%
15. Administrative staff in your school?	20	22.5%	28	31.5%	29	32.6%	9	10.1%	3	3.4%
16. Regional office?	6	7.9%	26	34.2%	26	34.2%	14	18.4%	4	5.3%
17. Transportation Department?	3	3.7%	40	49.4%	23	28.4%	8	9.9%	7	8.6%
18. Curriculum and Instruction department?	7	8.4%	36	43.4%	32	38.6%	8	9.6%	0	0.0%
19. Instructional Technology department?	10	12.5%	32	40.0%	29	36.3%	6	7.5%	3	3.8%
20. Personnel department?	14	17.7%	37	46.8%	23	29.1%	4	5.1%	1	1.3%
21. Choice plan?	3	3.7%	10	12.3%	19	23.5%	20	24.7%	29	35.8%
22. Budget department?	1	1.3%	13	16.3%	24	30.0%	18	22.5%	24	30.0%
23. Auditing department?	3	4.1%	18	24.7%	35	47.9%	10	13.7%	7	9.6%
24. MIS department?	3	4.2%	19	26.4%	41	56.9%	6	8.3%	3	4.2%
25. Office of Professional Standards?	9	11.8%	26	34.2%	23	30.3%	10	13.2%	8	10.5%
26. School Board in Pinellas County?	4	4.9%	16	19.5%	33	40.2%	12	14.6%	17	20.7%

	Ve	Very Well Well		Well Unsatisfactorily			Very Unsatisfactorily		
	Count	Row N %	Count	Row N %	Count	Row N %	Count	Row N %	
27. If you're school was included in year one of the "refresh" how well did the process go at	12	17.1%	44	62.9%	12	17.1%	2	2.9%	
your school?	12	17.1/0	77	02.970	12	17.170	-	2.7/0	

	Very l	Extensively	Extensively		Somewhat		Not At All	
	Count	Row N %	Count	Row N %	Count	Row N %	Count	Row N %
28. To what extent does your school use currently available technology	3	3.4%	40	46.0%	44	50.6%	0	0.0%
29. Is the behavior of your students on campus better?	0	0.0%	17	19.8%	47	54.7%	22	25.6%
30. To what extent has faculty and staff morale improved on your campus?	3	3.6%	15	18.1%	40	48.2%	25	30.1%

SCHOOL DUNEDIN MID Count 77			Count
-----------------------------	--	--	-------

	Stror	gly Agree	A	Agree	Ne	eutral	D	isagree	Strong	ly Disagree
	Count	Row N %	Count	Row N %	Count	Row N %	Count	Row N %	Count	Row N %
1. Teachers set high, appropriate, and achievable goals for each student.	27	35.5%	43	56.6%	4	5.3%	2	2.6%	0	0.0%
2. School personnel sent good example for students at this school.	23	30.3%	46	60.5%	5	6.6%	2	2.6%	0	0.0%
3. An atmosphere of respect, trust, and pride towards adult exists and this school.	11	14.7%	25	33.3%	21	28.0%	12	16.0%	6	8.0%
4. There is open communication among parents/guardians, faculty and administrators.	17	22.4%	38	50.0%	13	17.1%	6	7.9%	2	2.6%
5. Teachers and administrators work well together at this school.	13	17.6%	39	52.7%	11	14.9%	7	9.5%	4	5.4%
6. We have fully implemented Professional Learning Communities.	20	26.3%	38	50.0%	11	14.5%	6	7.9%	1	1.3%
7. This school campus safe.	23	29.9%	31	40.3%	15	19.5%	6	7.8%	2	2.6%
8. This school campuses is kept clean and attractive.	47	61.0%	23	29.9%	3	3.9%	3	3.9%	1	1.3%
9. Schoolwide rules are enforced with fairness by school administrators.	14	18.4%	28	36.8%	14	18.4%	17	22.4%	3	3.9%
10. Principal and assistant principals listen to my concerns.	31	40.3%	26	33.8%	12	15.6%	3	3.9%	5	6.5%
11. Adequate instructional materials are available in the school.	27	35.1%	33	42.9%	11	14.3%	4	5.2%	2	2.6%
12. Quality leadership is provided by the Superintendent.	2	2.7%	9	12.0%	30	40.0%	19	25.3%	15	20.0%
13. Quality leadership is provided by the School Board.	4	5.3%	12	16.0%	36	48.0%	14	18.7%	9	12.0%

		A		В		C		D		F
	Count	Row N %								
14. Teachers in your school?	42	54.5%	32	41.6%	2	2.6%	1	1.3%	0	0.0%
15. Administrative staff in your school?	41	53.2%	19	24.7%	9	11.7%	6	7.8%	2	2.6%
16. Regional office?	12	17.4%	28	40.6%	23	33.3%	4	5.8%	2	2.9%
17. Transportation Department?	15	21.7%	23	33.3%	22	31.9%	2	2.9%	7	10.1%
18. Curriculum and Instruction department?	23	32.4%	24	33.8%	21	29.6%	2	2.8%	1	1.4%
19. Instructional Technology department?	17	24.3%	21	30.0%	23	32.9%	6	8.6%	3	4.3%
20. Personnel department?	16	23.5%	33	48.5%	19	27.9%	0	0.0%	0	0.0%
21. Choice plan?	4	5.9%	11	16.2%	24	35.3%	11	16.2%	18	26.5%
22. Budget department?	5	7.4%	11	16.2%	24	35.3%	11	16.2%	17	25.0%
23. Auditing department?	11	16.9%	18	27.7%	32	49.2%	3	4.6%	1	1.5%
24. MIS department?	10	16.7%	19	31.7%	27	45.0%	3	5.0%	1	1.7%
25. Office of Professional Standards?	14	21.2%	21	31.8%	27	40.9%	1	1.5%	3	4.5%
26. School Board in Pinellas County?	8	11.6%	14	20.3%	23	33.3%	13	18.8%	11	15.9%

	Ve	ry Well	Well		Unsatisfactorily		Very Unsatisfactoril	
	Count	Row N %	Count	Row N %	Count	Row N %	Count	Row N %
27. If you're school was included in year one of the "refresh" how well did the process go at	Q	20.0%	24	60.0%	7	17.5%	,	2.5%
your school?	0	20.070	2 -7	00.070	'	17.570	1	2.370

	Very Extensively		Extensively		Somewhat		Not At All	
	Count	Row N %	Count	Row N %	Count	Row N %	Count	Row N %
28. To what extent does your school use currently available technology	8	11.3%	32	45.1%	31	43.7%	0	0.0%
29. Is the behavior of your students on campus better?	4	5.7%	12	17.1%	31	44.3%	23	32.9%
30. To what extent has faculty and staff morale improved on your campus?	2	3.3%	15	24.6%	27	44.3%	17	27.9%

|--|

	Stron	gly Agree	A	Agree	Ne	eutral	D	isagree	Strong	ly Disagree
	Count	Row N %	Count	Row N %	Count	Row N %	Count	Row N %	Count	Row N %
1. Teachers set high, appropriate, and achievable goals for each student.	37	69.8%	13	24.5%	2	3.8%	1	1.9%	0	0.0%
2. School personnel sent good example for students at this school.	32	60.4%	18	34.0%	0	0.0%	3	5.7%	0	0.0%
3. An atmosphere of respect, trust, and pride towards adult exists and this school.	18	34.6%	17	32.7%	3	5.8%	9	17.3%	5	9.6%
4. There is open communication among parents/guardians, faculty and administrators.	21	39.6%	25	47.2%	4	7.5%	2	3.8%	1	1.9%
5. Teachers and administrators work well together at this school.	31	58.5%	15	28.3%	3	5.7%	3	5.7%	1	1.9%
6. We have fully implemented Professional Learning Communities.	29	56.9%	20	39.2%	1	2.0%	1	2.0%	0	0.0%
7. This school campus safe.	16	30.8%	28	53.8%	5	9.6%	2	3.8%	1	1.9%
8. This school campuses is kept clean and attractive.	16	30.2%	30	56.6%	3	5.7%	1	1.9%	3	5.7%
9. Schoolwide rules are enforced with fairness by school administrators.	14	26.4%	15	28.3%	6	11.3%	13	24.5%	5	9.4%
10. Principal and assistant principals listen to my concerns.	29	54.7%	17	32.1%	2	3.8%	4	7.5%	1	1.9%
11. Adequate instructional materials are available in the school.	30	57.7%	17	32.7%	3	5.8%	2	3.8%	0	0.0%
12. Quality leadership is provided by the Superintendent.	7	13.5%	14	26.9%	20	38.5%	10	19.2%	1	1.9%
13. Quality leadership is provided by the School Board.	7	13.5%	21	40.4%	18	34.6%	5	9.6%	1	1.9%

		A		В		C		D		F
	Count	Row N %								
14. Teachers in your school?	44	83.0%	6	11.3%	3	5.7%	0	0.0%	0	0.0%
15. Administrative staff in your school?	36	69.2%	8	15.4%	5	9.6%	1	1.9%	2	3.8%
16. Regional office?	5	10.4%	25	52.1%	15	31.3%	3	6.3%	0	0.0%
17. Transportation Department?	3	6.4%	24	51.1%	17	36.2%	3	6.4%	0	0.0%
18. Curriculum and Instruction department?	8	15.7%	28	54.9%	12	23.5%	3	5.9%	0	0.0%
19. Instructional Technology department?	9	18.0%	23	46.0%	13	26.0%	5	10.0%	0	0.0%
20. Personnel department?	9	19.6%	25	54.3%	11	23.9%	1	2.2%	0	0.0%
21. Choice plan?	1	2.0%	4	8.2%	27	55.1%	9	18.4%	8	16.3%
22. Budget department?	2	4.3%	7	14.9%	21	44.7%	7	14.9%	10	21.3%
23. Auditing department?	2	5.0%	13	32.5%	21	52.5%	4	10.0%	0	0.0%
24. MIS department?	2	5.4%	13	35.1%	21	56.8%	1	2.7%	0	0.0%
25. Office of Professional Standards?	3	7.0%	19	44.2%	19	44.2%	2	4.7%	0	0.0%
26. School Board in Pinellas County?	3	6.0%	19	38.0%	24	48.0%	4	8.0%	0	0.0%

	Ve	ry Well	,	Well	Unsati	isfactorily	Very Unsatisfactorily	
	Count	Row N %	Count	Row N %	Count	Row N %	Count	Row N %
27. If you're school was included in year one of the "refresh" how well did the process go at	5	18.5%	21	77.8%	1	3.7%	0	0.0%
your school?	3	10.5/0	21	77.070	1	3.7 /0	"	0.070

	Very l	Very Extensively		ensively	Son	newhat	Not At All	
	Count	Row N %	Count	Row N %	Count	Row N %	Count	Row N %
28. To what extent does your school use currently available technology	12	23.5%	33	64.7%	6	11.8%	0	0.0%
29. Is the behavior of your students on campus better?	4	8.0%	12	24.0%	21	42.0%	13	26.0%
30. To what extent has faculty and staff morale improved on your campus?	5	9.8%	14	27.5%	26	51.0%	6	11.8%

COLLOOT	FAIRMOUNT PK	Count
SCHOOL	ELEM	54

	Stror	gly Agree	A	Agree	Ne	eutral	D	isagree	Strong	ly Disagree
	Count	Row N %	Count	Row N %	Count	Row N %	Count	Row N %	Count	Row N %
1. Teachers set high, appropriate, and achievable goals for each student.	23	43.4%	28	52.8%	2	3.8%	0	0.0%	0	0.0%
2. School personnel sent good example for students at this school.	20	37.7%	27	50.9%	2	3.8%	3	5.7%	1	1.9%
3. An atmosphere of respect, trust, and pride towards adult exists and this school.	5	9.4%	27	50.9%	3	5.7%	14	26.4%	4	7.5%
4. There is open communication among parents/guardians, faculty and administrators.	7	13.5%	26	50.0%	13	25.0%	5	9.6%	1	1.9%
5. Teachers and administrators work well together at this school.	8	15.4%	31	59.6%	7	13.5%	5	9.6%	1	1.9%
6. We have fully implemented Professional Learning Communities.	18	33.3%	20	37.0%	8	14.8%	5	9.3%	3	5.6%
7. This school campus safe.	7	13.0%	26	48.1%	13	24.1%	4	7.4%	4	7.4%
8. This school campuses is kept clean and attractive.	14	25.9%	21	38.9%	5	9.3%	13	24.1%	1	1.9%
9. Schoolwide rules are enforced with fairness by school administrators.	14	26.4%	22	41.5%	8	15.1%	6	11.3%	3	5.7%
10. Principal and assistant principals listen to my concerns.	20	37.0%	22	40.7%	4	7.4%	5	9.3%	3	5.6%
11. Adequate instructional materials are available in the school.	22	40.7%	19	35.2%	10	18.5%	2	3.7%	1	1.9%
12. Quality leadership is provided by the Superintendent.	8	15.1%	9	17.0%	24	45.3%	9	17.0%	3	5.7%
13. Quality leadership is provided by the School Board.	8	15.1%	13	24.5%	26	49.1%	3	5.7%	3	5.7%

		A		В		C		D		F
	Count	Row N %								
14. Teachers in your school?	29	53.7%	19	35.2%	5	9.3%	1	1.9%	0	0.0%
15. Administrative staff in your school?	25	47.2%	16	30.2%	7	13.2%	2	3.8%	3	5.7%
16. Regional office?	9	20.0%	20	44.4%	13	28.9%	3	6.7%	0	0.0%
17. Transportation Department?	8	17.0%	14	29.8%	18	38.3%	6	12.8%	1	2.1%
18. Curriculum and Instruction department?	17	34.7%	17	34.7%	15	30.6%	0	0.0%	0	0.0%
19. Instructional Technology department?	7	15.6%	18	40.0%	18	40.0%	1	2.2%	1	2.2%
20. Personnel department?	16	33.3%	18	37.5%	13	27.1%	1	2.1%	0	0.0%
21. Choice plan?	3	6.4%	9	19.1%	18	38.3%	13	27.7%	4	8.5%
22. Budget department?	3	6.7%	9	20.0%	16	35.6%	13	28.9%	4	8.9%
23. Auditing department?	4	9.1%	13	29.5%	23	52.3%	4	9.1%	0	0.0%
24. MIS department?	5	12.5%	12	30.0%	21	52.5%	2	5.0%	0	0.0%
25. Office of Professional Standards?	7	15.2%	16	34.8%	18	39.1%	3	6.5%	2	4.3%
26. School Board in Pinellas County?	6	11.8%	16	31.4%	22	43.1%	5	9.8%	2	3.9%

	Ve	ry Well		Well	Unsati	sfactorily	Very Unsatisfactorily	
	Count	Row N %	Count	Row N %	Count	Row N %	Count	Row N %
27. If you're school was included in year one of the "refresh" how well did the process go at	5	17.9%	16	57.1%	7	25.0%	0	0.0%
your school?] 3	17.970	10	37.170	,	23.070	"	0.070

	Very l	Extensively	Extensively		Somewhat		Not At All	
	Count	Row N %	Count	Row N %	Count	Row N %	Count	Row N %
28. To what extent does your school use currently available technology	11	21.2%	27	51.9%	14	26.9%	0	0.0%
29. Is the behavior of your students on campus better?	3	5.8%	22	42.3%	21	40.4%	6	11.5%
30. To what extent has faculty and staff morale improved on your campus?	0	0.0%	12	24.5%	19	38.8%	18	36.7%

	Stron	gly Agree	A	gree	No	eutral	D	isagree	Strong	ly Disagree
	Count	Row N %	Count	Row N %	Count	Row N %	Count	Row N %	Count	Row N %
1. Teachers set high, appropriate, and achievable goals for each student.	38	50.7%	31	41.3%	6	8.0%	0	0.0%	0	0.0%
2. School personnel sent good example for students at this school.	38	50.7%	33	44.0%	4	5.3%	0	0.0%	0	0.0%
3. An atmosphere of respect, trust, and pride towards adult exists and this school.	26	34.7%	36	48.0%	9	12.0%	4	5.3%	0	0.0%
4. There is open communication among parents/guardians, faculty and administrators.	23	30.7%	41	54.7%	11	14.7%	0	0.0%	0	0.0%
5. Teachers and administrators work well together at this school.	25	33.8%	40	54.1%	8	10.8%	1	1.4%	0	0.0%
6. We have fully implemented Professional Learning Communities.	15	20.0%	37	49.3%	19	25.3%	3	4.0%	1	1.3%
7. This school campus safe.	32	42.7%	39	52.0%	3	4.0%	1	1.3%	0	0.0%
8. This school campuses is kept clean and attractive.	17	22.7%	32	42.7%	19	25.3%	7	9.3%	0	0.0%
9. Schoolwide rules are enforced with fairness by school administrators.	21	28.0%	39	52.0%	11	14.7%	2	2.7%	2	2.7%
10. Principal and assistant principals listen to my concerns.	39	52.7%	27	36.5%	7	9.5%	1	1.4%	0	0.0%
11. Adequate instructional materials are available in the school.	26	35.6%	36	49.3%	8	11.0%	2	2.7%	1	1.4%
12. Quality leadership is provided by the Superintendent.	1	1.4%	9	12.5%	22	30.6%	29	40.3%	11	15.3%
13. Quality leadership is provided by the School Board.	1	1.4%	18	24.7%	33	45.2%	17	23.3%	4	5.5%

		A		В		C	D		F	
	Count	Row N %								
14. Teachers in your school?	47	62.7%	26	34.7%	2	2.7%	0	0.0%	0	0.0%
15. Administrative staff in your school?	45	60.0%	24	32.0%	6	8.0%	0	0.0%	0	0.0%
16. Regional office?	9	12.9%	33	47.1%	26	37.1%	1	1.4%	1	1.4%
17. Transportation Department?	5	7.0%	23	32.4%	31	43.7%	7	9.9%	5	7.0%
18. Curriculum and Instruction department?	10	14.3%	39	55.7%	18	25.7%	2	2.9%	1	1.4%
19. Instructional Technology department?	17	24.3%	29	41.4%	19	27.1%	4	5.7%	1	1.4%
20. Personnel department?	11	15.9%	44	63.8%	12	17.4%	1	1.4%	1	1.4%
21. Choice plan?	1	1.4%	13	18.3%	31	43.7%	15	21.1%	11	15.5%
22. Budget department?	1	1.4%	7	10.0%	26	37.1%	17	24.3%	19	27.1%
23. Auditing department?	3	4.5%	18	26.9%	37	55.2%	7	10.4%	2	3.0%
24. MIS department?	1	1.4%	24	34.8%	38	55.1%	5	7.2%	1	1.4%
25. Office of Professional Standards?	6	8.7%	34	49.3%	26	37.7%	3	4.3%	0	0.0%
26. School Board in Pinellas County?	4	5.6%	18	25.4%	30	42.3%	14	19.7%	5	7.0%

	Ve	Very Well		Well		Unsatisfactorily		satisfactorily
	Count	Row N %	Count	Row N %	Count	Row N %	Count	Row N %
27. If you're school was included in year one of the "refresh" how well did the process go	ıt 12	17.1%	49	70.0%	5	7.1%	1	5.7%
your school?	12	17.170	77	70.070]	7.1 /0	7	3.7 /0

	Very Extensively		Ext	ensively	Somewhat		Not At All	
	Count	Row N %	Count	Row N %	Count	Row N %	Count	Row N %
28. To what extent does your school use currently available technology	9	12.3%	43	58.9%	21	28.8%	0	0.0%
29. Is the behavior of your students on campus better?	6	8.1%	29	39.2%	37	50.0%	2	2.7%
30. To what extent has faculty and staff morale improved on your campus?	1	1.5%	18	26.9%	30	44.8%	18	26.9%

TOOTION	FITZGERALD	Count
SCHOOL	MIDDLE	62

	Stron	gly Agree	A	Agree	Ne	eutral	D	isagree	Strongly Disagree	
	Count	Row N %	Count	Row N %	Count	Row N %	Count	Row N %	Count	Row N %
1. Teachers set high, appropriate, and achievable goals for each student.	23	37.7%	33	54.1%	1	1.6%	4	6.6%	0	0.0%
2. School personnel sent good example for students at this school.	21	33.9%	32	51.6%	5	8.1%	4	6.5%	0	0.0%
3. An atmosphere of respect, trust, and pride towards adult exists and this school.	5	8.1%	25	40.3%	13	21.0%	10	16.1%	9	14.5%
4. There is open communication among parents/guardians, faculty and administrators.	10	16.1%	33	53.2%	14	22.6%	4	6.5%	1	1.6%
5. Teachers and administrators work well together at this school.	6	9.7%	37	59.7%	10	16.1%	7	11.3%	2	3.2%
6. We have fully implemented Professional Learning Communities.	17	27.4%	34	54.8%	9	14.5%	2	3.2%	0	0.0%
7. This school campus safe.	13	21.0%	35	56.5%	11	17.7%	2	3.2%	1	1.6%
8. This school campuses is kept clean and attractive.	13	21.0%	22	35.5%	7	11.3%	15	24.2%	5	8.1%
9. Schoolwide rules are enforced with fairness by school administrators.	7	11.3%	34	54.8%	9	14.5%	9	14.5%	3	4.8%
10. Principal and assistant principals listen to my concerns.	12	19.4%	35	56.5%	10	16.1%	2	3.2%	3	4.8%
11. Adequate instructional materials are available in the school.	12	19.4%	37	59.7%	4	6.5%	5	8.1%	4	6.5%
12. Quality leadership is provided by the Superintendent.	0	0.0%	12	19.4%	18	29.0%	15	24.2%	17	27.4%
13. Quality leadership is provided by the School Board.	0	0.0%	15	24.2%	25	40.3%	13	21.0%	9	14.5%

		A		В		C		D	F	
	Count	Row N %								
14. Teachers in your school?	37	59.7%	20	32.3%	5	8.1%	0	0.0%	0	0.0%
15. Administrative staff in your school?	22	36.1%	22	36.1%	12	19.7%	3	4.9%	2	3.3%
16. Regional office?	5	8.6%	22	37.9%	23	39.7%	3	5.2%	5	8.6%
17. Transportation Department?	6	10.3%	20	34.5%	23	39.7%	6	10.3%	3	5.2%
18. Curriculum and Instruction department?	15	25.0%	25	41.7%	16	26.7%	2	3.3%	2	3.3%
19. Instructional Technology department?	19	31.1%	26	42.6%	14	23.0%	1	1.6%	1	1.6%
20. Personnel department?	12	20.3%	29	49.2%	16	27.1%	2	3.4%	0	0.0%
21. Choice plan?	3	5.0%	11	18.3%	22	36.7%	11	18.3%	13	21.7%
22. Budget department?	3	4.9%	6	9.8%	15	24.6%	18	29.5%	19	31.1%
23. Auditing department?	7	12.5%	13	23.2%	31	55.4%	1	1.8%	4	7.1%
24. MIS department?	4	7.0%	21	36.8%	26	45.6%	3	5.3%	3	5.3%
25. Office of Professional Standards?	8	13.8%	17	29.3%	25	43.1%	4	6.9%	4	6.9%
26. School Board in Pinellas County?	1	1.6%	16	26.2%	22	36.1%	15	24.6%	7	11.5%

	Very Well		Well		Unsatisfactorily		Very Unsatisfactorily	
	Count	Row N %	Count	Row N %	Count	Row N %	Count	Row N %
27. If you're school was included in year one of the "refresh" how well did the process go at your school?	5	10.9%	38	82.6%	3	6.5%	0	0.0%

	Very Extensively		Ext	ensively	Somewhat		Not At All	
	Count	Row N %	Count	Row N %	Count	Row N %	Count	Row N %
28. To what extent does your school use currently available technology	8	14.0%	37	64.9%	12	21.1%	0	0.0%
29. Is the behavior of your students on campus better?	0	0.0%	5	8.9%	35	62.5%	16	28.6%
30. To what extent has faculty and staff morale improved on your campus?	0	0.0%	1	1.8%	22	40.0%	32	58.2%

COLLOOT	FOREST LAKES	Count
SCHOOL	ELEM	57

	Stron	igly Agree	A	Agree	No	eutral	D	isagree	Strong	ly Disagree
	Count	Row N %	Count	Row N %	Count	Row N %	Count	Row N %	Count	Row N %
1. Teachers set high, appropriate, and achievable goals for each student.	47	82.5%	10	17.5%	0	0.0%	0	0.0%	0	0.0%
2. School personnel sent good example for students at this school.	44	78.6%	12	21.4%	0	0.0%	0	0.0%	0	0.0%
3. An atmosphere of respect, trust, and pride towards adult exists and this school.	40	72.7%	14	25.5%	1	1.8%	0	0.0%	0	0.0%
4. There is open communication among parents/guardians, faculty and administrators.	42	73.7%	14	24.6%	1	1.8%	0	0.0%	0	0.0%
5. Teachers and administrators work well together at this school.	42	75.0%	14	25.0%	0	0.0%	0	0.0%	0	0.0%
6. We have fully implemented Professional Learning Communities.	42	77.8%	12	22.2%	0	0.0%	0	0.0%	0	0.0%
7. This school campus safe.	45	78.9%	12	21.1%	0	0.0%	0	0.0%	0	0.0%
8. This school campuses is kept clean and attractive.	47	83.9%	9	16.1%	0	0.0%	0	0.0%	0	0.0%
9. Schoolwide rules are enforced with fairness by school administrators.	45	78.9%	12	21.1%	0	0.0%	0	0.0%	0	0.0%
10. Principal and assistant principals listen to my concerns.	47	82.5%	10	17.5%	0	0.0%	0	0.0%	0	0.0%
11. Adequate instructional materials are available in the school.	36	69.2%	14	26.9%	1	1.9%	1	1.9%	0	0.0%
12. Quality leadership is provided by the Superintendent.	17	31.5%	23	42.6%	9	16.7%	3	5.6%	2	3.7%
13. Quality leadership is provided by the School Board.	13	24.1%	28	51.9%	7	13.0%	5	9.3%	1	1.9%

		A		В		C		D	F	
	Count	Row N %								
14. Teachers in your school?	49	86.0%	6	10.5%	2	3.5%	0	0.0%	0	0.0%
15. Administrative staff in your school?	52	92.9%	3	5.4%	1	1.8%	0	0.0%	0	0.0%
16. Regional office?	18	34.0%	24	45.3%	9	17.0%	2	3.8%	0	0.0%
17. Transportation Department?	11	21.2%	23	44.2%	15	28.8%	3	5.8%	0	0.0%
18. Curriculum and Instruction department?	22	44.9%	16	32.7%	10	20.4%	1	2.0%	0	0.0%
19. Instructional Technology department?	21	42.9%	14	28.6%	13	26.5%	0	0.0%	1	2.0%
20. Personnel department?	23	46.0%	14	28.0%	8	16.0%	2	4.0%	3	6.0%
21. Choice plan?	4	7.4%	8	14.8%	19	35.2%	17	31.5%	6	11.1%
22. Budget department?	7	14.3%	11	22.4%	17	34.7%	8	16.3%	6	12.2%
23. Auditing department?	9	21.4%	13	31.0%	19	45.2%	0	0.0%	1	2.4%
24. MIS department?	10	26.3%	11	28.9%	16	42.1%	0	0.0%	1	2.6%
25. Office of Professional Standards?	13	30.2%	16	37.2%	13	30.2%	0	0.0%	1	2.3%
26. School Board in Pinellas County?	7	14.3%	20	40.8%	17	34.7%	3	6.1%	2	4.1%

	Very Well		Well		Unsatisfactorily		Very Unsatisfactor	
	Count	Row N %	Count	Row N %	Count	Row N %	Count	Row N %
27. If you're school was included in year one of the "refresh" how well did the process go at your school?	24	50.0%	23	47.9%	1	2.1%	0	0.0%

	Very l	Extensively	Ext	ensively	Son	newhat	No	ot At All
	Count	Row N %	Count	Row N %	Count	Row N %	Count	Row N %
28. To what extent does your school use currently available technology	22	43.1%	25	49.0%	4	7.8%	0	0.0%
29. Is the behavior of your students on campus better?	10	21.3%	22	46.8%	15	31.9%	0	0.0%
30. To what extent has faculty and staff morale improved on your campus?	7	15.9%	22	50.0%	10	22.7%	5	11.4%

	Stron	gly Agree	A	Agree	Ne	eutral	D	isagree	Strong	ly Disagree
	Count	Row N %	Count	Row N %	Count	Row N %	Count	Row N %	Count	Row N %
1. Teachers set high, appropriate, and achievable goals for each student.	40	62.5%	21	32.8%	3	4.7%	0	0.0%	0	0.0%
2. School personnel sent good example for students at this school.	27	42.2%	32	50.0%	5	7.8%	0	0.0%	0	0.0%
3. An atmosphere of respect, trust, and pride towards adult exists and this school.	21	32.8%	23	35.9%	14	21.9%	5	7.8%	1	1.6%
4. There is open communication among parents/guardians, faculty and administrators.	21	33.3%	26	41.3%	12	19.0%	3	4.8%	1	1.6%
5. Teachers and administrators work well together at this school.	12	19.4%	30	48.4%	15	24.2%	4	6.5%	1	1.6%
6. We have fully implemented Professional Learning Communities.	25	43.1%	22	37.9%	9	15.5%	2	3.4%	0	0.0%
7. This school campus safe.	33	51.6%	27	42.2%	3	4.7%	1	1.6%	0	0.0%
8. This school campuses is kept clean and attractive.	41	64.1%	23	35.9%	0	0.0%	0	0.0%	0	0.0%
9. Schoolwide rules are enforced with fairness by school administrators.	15	24.2%	26	41.9%	16	25.8%	5	8.1%	0	0.0%
10. Principal and assistant principals listen to my concerns.	26	43.3%	22	36.7%	9	15.0%	1	1.7%	2	3.3%
11. Adequate instructional materials are available in the school.	26	41.3%	30	47.6%	7	11.1%	0	0.0%	0	0.0%
12. Quality leadership is provided by the Superintendent.	6	9.7%	8	12.9%	19	30.6%	17	27.4%	12	19.4%
13. Quality leadership is provided by the School Board.	6	9.7%	13	21.0%	29	46.8%	9	14.5%	5	8.1%

		A		В		C		D		F
	Count	Row N %								
14. Teachers in your school?	43	70.5%	16	26.2%	2	3.3%	0	0.0%	0	0.0%
15. Administrative staff in your school?	24	39.3%	25	41.0%	9	14.8%	2	3.3%	1	1.6%
16. Regional office?	11	20.8%	20	37.7%	17	32.1%	4	7.5%	1	1.9%
17. Transportation Department?	8	14.0%	20	35.1%	19	33.3%	8	14.0%	2	3.5%
18. Curriculum and Instruction department?	15	27.3%	28	50.9%	11	20.0%	1	1.8%	0	0.0%
19. Instructional Technology department?	17	29.8%	23	40.4%	15	26.3%	1	1.8%	1	1.8%
20. Personnel department?	16	28.1%	26	45.6%	13	22.8%	2	3.5%	0	0.0%
21. Choice plan?	3	5.3%	9	15.8%	17	29.8%	13	22.8%	15	26.3%
22. Budget department?	5	9.3%	9	16.7%	21	38.9%	11	20.4%	8	14.8%
23. Auditing department?	7	14.6%	9	18.8%	26	54.2%	4	8.3%	2	4.2%
24. MIS department?	7	14.6%	12	25.0%	27	56.3%	0	0.0%	2	4.2%
25. Office of Professional Standards?	10	21.7%	16	34.8%	18	39.1%	1	2.2%	1	2.2%
26. School Board in Pinellas County?	5	8.9%	16	28.6%	23	41.1%	7	12.5%	5	8.9%

	Ve	ry Well	,	Well	Unsati	isfactorily	Very U	nsatisfactorily
	Count	Row N %	Count	Row N %	Count	Row N %	Count	Row N %
27. If you're school was included in year one of the "refresh" how well did the process go at	a	18.8%	36	75.0%	2	4.2%	1	2.1%
your school?	,	10.0 /0	30	73.070		4.2 /0	1	2.1 /0

	Very l	Extensively	Ext	ensively	Son	newhat	No	ot At All
	Count	Row N %	Count	Row N %	Count	Row N %	Count	Row N %
28. To what extent does your school use currently available technology	18	31.0%	34	58.6%	6	10.3%	0	0.0%
29. Is the behavior of your students on campus better?	2	3.5%	11	19.3%	40	70.2%	4	7.0%
30. To what extent has faculty and staff morale improved on your campus?	3	5.4%	4	7.1%	36	64.3%	13	23.2%

|--|

	Stron	gly Agree	A	gree	No	eutral	D	isagree	Strong	ly Disagree
	Count	Row N %	Count	Row N %	Count	Row N %	Count	Row N %	Count	Row N %
1. Teachers set high, appropriate, and achievable goals for each student.	33	53.2%	26	41.9%	2	3.2%	1	1.6%	0	0.0%
2. School personnel sent good example for students at this school.	38	61.3%	24	38.7%	0	0.0%	0	0.0%	0	0.0%
3. An atmosphere of respect, trust, and pride towards adult exists and this school.	25	40.3%	28	45.2%	5	8.1%	4	6.5%	0	0.0%
4. There is open communication among parents/guardians, faculty and administrators.	32	52.5%	27	44.3%	1	1.6%	0	0.0%	1	1.6%
5. Teachers and administrators work well together at this school.	39	62.9%	19	30.6%	2	3.2%	1	1.6%	1	1.6%
6. We have fully implemented Professional Learning Communities.	28	45.9%	19	31.1%	10	16.4%	3	4.9%	1	1.6%
7. This school campus safe.	39	62.9%	21	33.9%	2	3.2%	0	0.0%	0	0.0%
8. This school campuses is kept clean and attractive.	38	61.3%	24	38.7%	0	0.0%	0	0.0%	0	0.0%
9. Schoolwide rules are enforced with fairness by school administrators.	32	53.3%	23	38.3%	2	3.3%	2	3.3%	1	1.7%
10. Principal and assistant principals listen to my concerns.	46	74.2%	11	17.7%	1	1.6%	2	3.2%	2	3.2%
11. Adequate instructional materials are available in the school.	29	47.5%	25	41.0%	4	6.6%	2	3.3%	1	1.6%
12. Quality leadership is provided by the Superintendent.	5	8.3%	13	21.7%	24	40.0%	10	16.7%	8	13.3%
13. Quality leadership is provided by the School Board.	5	8.5%	14	23.7%	27	45.8%	11	18.6%	2	3.4%

		A		В		C		D		F
	Count	Row N %								
14. Teachers in your school?	44	71.0%	15	24.2%	2	3.2%	1	1.6%	0	0.0%
15. Administrative staff in your school?	48	78.7%	7	11.5%	2	3.3%	3	4.9%	1	1.6%
16. Regional office?	6	13.0%	25	54.3%	11	23.9%	3	6.5%	1	2.2%
17. Transportation Department?	6	12.8%	16	34.0%	18	38.3%	4	8.5%	3	6.4%
18. Curriculum and Instruction department?	10	20.0%	21	42.0%	15	30.0%	1	2.0%	3	6.0%
19. Instructional Technology department?	9	19.1%	20	42.6%	15	31.9%	3	6.4%	0	0.0%
20. Personnel department?	7	14.9%	29	61.7%	10	21.3%	0	0.0%	1	2.1%
21. Choice plan?	3	5.5%	4	7.3%	19	34.5%	15	27.3%	14	25.5%
22. Budget department?	4	8.3%	4	8.3%	17	35.4%	10	20.8%	13	27.1%
23. Auditing department?	3	8.8%	10	29.4%	20	58.8%	0	0.0%	1	2.9%
24. MIS department?	4	12.9%	11	35.5%	15	48.4%	0	0.0%	1	3.2%
25. Office of Professional Standards?	6	15.8%	13	34.2%	16	42.1%	1	2.6%	2	5.3%
26. School Board in Pinellas County?	3	5.8%	15	28.8%	21	40.4%	10	19.2%	3	5.8%

	Ve	ry Well		Well	Unsati	sfactorily	Very Ui	satisfactorily
	Count	Row N %	Count	Row N %	Count	Row N %	Count	Row N %
27. If you're school was included in year one of the "refresh" how well did the process go at	5	13.5%	25	67.6%	7	18.9%	0	0.0%
your school?	3	13.370	23	07.070	,	10.770	"	0.070

	Very l	Extensively	Ext	ensively	Son	newhat	No	ot At All
	Count	Row N %	Count	Row N %	Count	Row N %	Count	Row N %
28. To what extent does your school use currently available technology	7	13.0%	23	42.6%	24	44.4%	0	0.0%
29. Is the behavior of your students on campus better?	11	19.6%	27	48.2%	15	26.8%	3	5.4%
30. To what extent has faculty and staff morale improved on your campus?	23	41.1%	24	42.9%	9	16.1%	0	0.0%

|--|

	Strong	ly Agree	A	gree	Ne	utral]	Disagree	Strong	y Disagree
	Count	Row N %	Count	Row N %	Count	Row N %	Count	Row N %	Count	Row N %
1. Teachers set high, appropriate, and achievable goals for each student.	20	38.5%	28	53.8%	3	5.8%	1	1.9%	0	0.0%
2. School personnel sent good example for students at this school.	16	30.8%	29	55.8%	6	11.5%	1	1.9%	0	0.0%
3. An atmosphere of respect, trust, and pride towards adult exists and this school.	8	15.4%	24	46.2%	11	21.2%	8	15.4%	1	1.9%
4. There is open communication among parents/guardians, faculty and administrators.	9	17.6%	27	52.9%	11	21.6%	4	7.8%	0	0.0%
5. Teachers and administrators work well together at this school.	10	19.6%	30	58.8%	7	13.7%	3	5.9%	1	2.0%
6. We have fully implemented Professional Learning Communities.	11	22.0%	26	52.0%	9	18.0%	4	8.0%	0	0.0%
7. This school campus safe.	9	17.6%	32	62.7%	7	13.7%	3	5.9%	0	0.0%
8. This school campuses is kept clean and attractive.	8	15.4%	28	53.8%	12	23.1%	3	5.8%	1	1.9%
9. Schoolwide rules are enforced with fairness by school administrators.	7	14.0%	30	60.0%	11	22.0%	2	4.0%	0	0.0%
10. Principal and assistant principals listen to my concerns.	20	38.5%	23	44.2%	6	11.5%	3	5.8%	0	0.0%
11. Adequate instructional materials are available in the school.	14	29.2%	22	45.8%	8	16.7%	4	8.3%	0	0.0%
12. Quality leadership is provided by the Superintendent.	0	0.0%	11	21.2%	12	23.1%	19	36.5%	10	19.2%
13. Quality leadership is provided by the School Board.	1	2.0%	12	23.5%	20	39.2%	13	25.5%	5	9.8%

		A		В		C		D		F
	Count	Row N %								
14. Teachers in your school?	30	58.8%	17	33.3%	3	5.9%	1	2.0%	0	0.0%
15. Administrative staff in your school?	23	44.2%	17	32.7%	11	21.2%	1	1.9%	0	0.0%
16. Regional office?	4	7.8%	22	43.1%	20	39.2%	5	9.8%	0	0.0%
17. Transportation Department?	5	10.0%	26	52.0%	17	34.0%	1	2.0%	1	2.0%
18. Curriculum and Instruction department?	6	12.0%	33	66.0%	9	18.0%	2	4.0%	0	0.0%
19. Instructional Technology department?	4	8.0%	24	48.0%	17	34.0%	5	10.0%	0	0.0%
20. Personnel department?	8	16.0%	31	62.0%	10	20.0%	1	2.0%	0	0.0%
21. Choice plan?	1	2.1%	15	31.3%	15	31.3%	12	25.0%	5	10.4%
22. Budget department?	1	2.1%	12	25.0%	20	41.7%	8	16.7%	7	14.6%
23. Auditing department?	2	4.9%	14	34.1%	19	46.3%	3	7.3%	3	7.3%
24. MIS department?	1	3.0%	11	33.3%	18	54.5%	1	3.0%	2	6.1%
25. Office of Professional Standards?	3	6.3%	18	37.5%	13	27.1%	10	20.8%	4	8.3%
26. School Board in Pinellas County?	2	3.9%	16	31.4%	19	37.3%	7	13.7%	7	13.7%

	Very	Very Well		Well		factorily	Very U	nsatisfactorily
	Count	Row N %	Count	Row N %	Count	Row N %	Count	Row N %
27. If you're school was included in year one of the "refresh" how well did the process go at your school?	10	23.8%	28	66.7%	3	7.1%	1	2.4%

	Very Ex	Very Extensively		Extensively		ewhat	N	Not At All
	Count	Row N %	Count	Row N %	Count	Row N %	Count	Row N %
28. To what extent does your school use currently available technology	2	4.2%	32	66.7%	14	29.2%	0	0.0%
29. Is the behavior of your students on campus better?	2	4.3%	9	19.1%	26	55.3%	10	21.3%
30. To what extent has faculty and staff morale improved on your campus?	1	2.1%	10	20.8%	23	47.9%	14	29.2%

SCHOOL PERKINS ELEM

	Strongl	y Agree	A	gree	Ne	utral]	Disagree	Strong	ly Disagree
	Count	Row N %	Count	Row N %	Count	Row N %	Count	Row N %	Count	Row N %
1. Teachers set high, appropriate, and achievable goals for each student.	30	71.4%	11	26.2%	1	2.4%	0	0.0%	0	0.0%
2. School personnel sent good example for students at this school.	27	64.3%	13	31.0%	2	4.8%	0	0.0%	0	0.0%
3. An atmosphere of respect, trust, and pride towards adult exists and this school.	20	47.6%	15	35.7%	5	11.9%	2	4.8%	0	0.0%
4. There is open communication among parents/guardians, faculty and administrators.	21	50.0%	14	33.3%	6	14.3%	1	2.4%	0	0.0%
5. Teachers and administrators work well together at this school.	22	52.4%	16	38.1%	4	9.5%	0	0.0%	0	0.0%
6. We have fully implemented Professional Learning Communities.	14	35.0%	18	45.0%	7	17.5%	1	2.5%	0	0.0%
7. This school campus safe.	14	34.1%	25	61.0%	1	2.4%	1	2.4%	0	0.0%
8. This school campuses is kept clean and attractive.	8	19.5%	11	26.8%	7	17.1%	12	29.3%	3	7.3%
9. Schoolwide rules are enforced with fairness by school administrators.	7	16.7%	23	54.8%	7	16.7%	5	11.9%	0	0.0%
10. Principal and assistant principals listen to my concerns.	23	54.8%	14	33.3%	4	9.5%	1	2.4%	0	0.0%
11. Adequate instructional materials are available in the school.	30	71.4%	11	26.2%	1	2.4%	0	0.0%	0	0.0%
12. Quality leadership is provided by the Superintendent.	1	2.4%	7	17.1%	22	53.7%	8	19.5%	3	7.3%
13. Quality leadership is provided by the School Board.	3	7.5%	9	22.5%	26	65.0%	1	2.5%	1	2.5%

	1	A		В		C		D		F
	Count	Row N %	Count	Row N %	Count	Row N %	Count	Row N %	Count	Row N %
14. Teachers in your school?	36	85.7%	6	14.3%	0	0.0%	0	0.0%	0	0.0%
15. Administrative staff in your school?	31	75.6%	7	17.1%	3	7.3%	0	0.0%	0	0.0%
16. Regional office?	3	9.4%	17	53.1%	11	34.4%	1	3.1%	0	0.0%
17. Transportation Department?	2	6.1%	15	45.5%	15	45.5%	1	3.0%	0	0.0%
18. Curriculum and Instruction department?	6	18.2%	19	57.6%	7	21.2%	1	3.0%	0	0.0%
19. Instructional Technology department?	20	55.6%	13	36.1%	3	8.3%	0	0.0%	0	0.0%
20. Personnel department?	13	37.1%	17	48.6%	5	14.3%	0	0.0%	0	0.0%
21. Choice plan?	0	0.0%	12	33.3%	15	41.7%	4	11.1%	5	13.9%
22. Budget department?	1	3.2%	8	25.8%	14	45.2%	5	16.1%	3	9.7%
23. Auditing department?	5	18.5%	9	33.3%	13	48.1%	0	0.0%	0	0.0%
24. MIS department?	1	3.8%	12	46.2%	11	42.3%	2	7.7%	0	0.0%
25. Office of Professional Standards?	6	22.2%	8	29.6%	11	40.7%	2	7.4%	0	0.0%
26. School Board in Pinellas County?	1	2.9%	14	41.2%	15	44.1%	3	8.8%	1	2.9%

	Very	Well	Well		Unsatisfactorily		Very U	Insatisfactorily
	Count	Row N %	Count	Row N %	Count	Row N %	Count	Row N %
27. If you're school was included in year one of the "refresh" how well did the process go at your school?	18	62.1%	11	37.9%	0	0.0%	0	0.0%

	Very Ex	Very Extensively		nsively	Somewhat		N	ot At All
	Count	Row N %	Count	Row N %	Count	Row N %	Count	Row N %
28. To what extent does your school use currently available technology	24	57.1%	17	40.5%	1	2.4%	0	0.0%
29. Is the behavior of your students on campus better?	5	12.5%	23	57.5%	12	30.0%	0	0.0%
30. To what extent has faculty and staff morale improved on your campus?	2	5.9%	18	52.9%	12	35.3%	2	5.9%

VOOLDE	GARRISON-JONES	Count
SCHOOL	ELEM	54

	Strong	ly Agree	A	gree	Ne	utral]	Disagree	Strong	ly Disagree
	Count	Row N %	Count	Row N %	Count	Row N %	Count	Row N %	Count	Row N %
1. Teachers set high, appropriate, and achievable goals for each student.	38	70.4%	14	25.9%	2	3.7%	0	0.0%	0	0.0%
2. School personnel sent good example for students at this school.	18	34.0%	29	54.7%	5	9.4%	1	1.9%	0	0.0%
3. An atmosphere of respect, trust, and pride towards adult exists and this school.	11	21.2%	24	46.2%	11	21.2%	5	9.6%	1	1.9%
4. There is open communication among parents/guardians, faculty and administrators.	6	11.1%	26	48.1%	5	9.3%	12	22.2%	5	9.3%
5. Teachers and administrators work well together at this school.	9	16.7%	22	40.7%	8	14.8%	11	20.4%	4	7.4%
6. We have fully implemented Professional Learning Communities.	17	34.0%	19	38.0%	6	12.0%	7	14.0%	1	2.0%
7. This school campus safe.	10	18.5%	20	37.0%	6	11.1%	11	20.4%	7	13.0%
8. This school campuses is kept clean and attractive.	12	22.6%	32	60.4%	5	9.4%	3	5.7%	1	1.9%
9. Schoolwide rules are enforced with fairness by school administrators.	6	11.1%	28	51.9%	10	18.5%	5	9.3%	5	9.3%
10. Principal and assistant principals listen to my concerns.	23	42.6%	19	35.2%	5	9.3%	4	7.4%	3	5.6%
11. Adequate instructional materials are available in the school.	20	38.5%	25	48.1%	4	7.7%	3	5.8%	0	0.0%
12. Quality leadership is provided by the Superintendent.	3	5.7%	11	20.8%	14	26.4%	21	39.6%	4	7.5%
13. Quality leadership is provided by the School Board.	3	5.7%	8	15.1%	18	34.0%	21	39.6%	3	5.7%

		A		В		C		D		F
	Count	Row N %								
14. Teachers in your school?	34	64.2%	15	28.3%	3	5.7%	1	1.9%	0	0.0%
15. Administrative staff in your school?	17	32.1%	15	28.3%	10	18.9%	7	13.2%	4	7.5%
16. Regional office?	6	13.0%	16	34.8%	17	37.0%	6	13.0%	1	2.2%
17. Transportation Department?	5	9.6%	17	32.7%	17	32.7%	6	11.5%	7	13.5%
18. Curriculum and Instruction department?	3	6.3%	25	52.1%	9	18.8%	7	14.6%	4	8.3%
19. Instructional Technology department?	8	17.4%	18	39.1%	13	28.3%	5	10.9%	2	4.3%
20. Personnel department?	13	27.1%	23	47.9%	9	18.8%	2	4.2%	1	2.1%
21. Choice plan?	1	1.9%	4	7.7%	19	36.5%	13	25.0%	15	28.8%
22. Budget department?	2	4.1%	8	16.3%	11	22.4%	15	30.6%	13	26.5%
23. Auditing department?	3	6.7%	7	15.6%	24	53.3%	8	17.8%	3	6.7%
24. MIS department?	6	14.0%	6	14.0%	26	60.5%	3	7.0%	2	4.7%
25. Office of Professional Standards?	5	11.4%	13	29.5%	22	50.0%	2	4.5%	2	4.5%
26. School Board in Pinellas County?	4	7.8%	7	13.7%	22	43.1%	13	25.5%	5	9.8%

	Very	Well	Vell Well		Unsatisfactorily		Very Unsatisfactorily	
	Count	Row N %	Count	Row N %	Count	Row N %	Count	Row N %
27. If you're school was included in year one of the "refresh" how well did the process go at your school?	13	28.9%	27	60.0%	4	8.9%	1	2.2%

	Very Ex	tensively	Extensively		Somewhat		Not At All	
	Count	Row N %	Count	Row N %	Count	Row N %	Count	Row N %
28. To what extent does your school use currently available technology	8	15.4%	28	53.8%	16	30.8%	0	0.0%
29. Is the behavior of your students on campus better?	0	0.0%	17	34.7%	27	55.1%	5	10.2%
30. To what extent has faculty and staff morale improved on your campus?	0	0.0%	2	3.9%	23	45.1%	26	51.0%

|--|

	Strong	ly Agree	A	gree	Ne	utral]	Disagree	Strong	ly Disagree
_	Count	Row N %	Count	Row N %	Count	Row N %	Count	Row N %	Count	Row N %
1. Teachers set high, appropriate, and achievable goals for each student.	35	20.1%	111	63.8%	9	5.2%	18	10.3%	1	0.6%
2. School personnel sent good example for students at this school.	18	10.4%	106	61.3%	16	9.2%	28	16.2%	5	2.9%
3. An atmosphere of respect, trust, and pride towards adult exists and this school.	9	5.2%	47	27.3%	21	12.2%	72	41.9%	23	13.4%
4. There is open communication among parents/guardians, faculty and administrators.	7	4.1%	64	37.9%	20	11.8%	63	37.3%	15	8.9%
5. Teachers and administrators work well together at this school.	8	4.7%	71	41.5%	23	13.5%	50	29.2%	19	11.1%
6. We have fully implemented Professional Learning Communities.	6	3.7%	62	38.0%	23	14.1%	53	32.5%	19	11.7%
7. This school campus safe.	15	8.8%	83	48.5%	24	14.0%	41	24.0%	8	4.7%
8. This school campuses is kept clean and attractive.	24	14.0%	102	59.3%	19	11.0%	19	11.0%	8	4.7%
9. Schoolwide rules are enforced with fairness by school administrators.	8	4.6%	52	29.9%	24	13.8%	52	29.9%	38	21.8%
10. Principal and assistant principals listen to my concerns.	19	11.1%	80	46.8%	18	10.5%	33	19.3%	21	12.3%
11. Adequate instructional materials are available in the school.	19	11.8%	88	54.7%	16	9.9%	29	18.0%	9	5.6%
12. Quality leadership is provided by the Superintendent.	3	1.9%	37	23.9%	29	18.7%	43	27.7%	43	27.7%
13. Quality leadership is provided by the School Board.	5	3.2%	48	31.0%	36	23.2%	41	26.5%	25	16.1%

		4		В		C		D		F
	Count	Row N %								
14. Teachers in your school?	26	15.0%	93	53.8%	50	28.9%	3	1.7%	1	0.6%
15. Administrative staff in your school?	20	11.4%	64	36.4%	53	30.1%	28	15.9%	11	6.3%
16. Regional office?	12	8.6%	43	30.9%	60	43.2%	17	12.2%	7	5.0%
17. Transportation Department?	15	10.3%	53	36.3%	60	41.1%	16	11.0%	2	1.4%
18. Curriculum and Instruction department?	15	9.9%	64	42.4%	59	39.1%	12	7.9%	1	0.7%
19. Instructional Technology department?	15	9.7%	61	39.4%	51	32.9%	18	11.6%	10	6.5%
20. Personnel department?	19	13.0%	72	49.3%	44	30.1%	5	3.4%	6	4.1%
21. Choice plan?	5	3.5%	19	13.2%	51	35.4%	25	17.4%	44	30.6%
22. Budget department?	2	1.5%	18	13.1%	45	32.8%	32	23.4%	40	29.2%
23. Auditing department?	6	5.0%	34	28.3%	53	44.2%	16	13.3%	11	9.2%
24. MIS department?	4	3.8%	32	30.2%	55	51.9%	10	9.4%	5	4.7%
25. Office of Professional Standards?	9	7.0%	52	40.3%	43	33.3%	17	13.2%	8	6.2%
26. School Board in Pinellas County?	5	3.2%	38	24.5%	59	38.1%	32	20.6%	21	13.5%

	Very Well		Vell Well		Unsatisfactorily		Very Unsatisfactorily	
	Count	Row N %	Count	Row N %	Count	Row N %	Count	Row N %
27. If you're school was included in year one of the "refresh" how well did the process go at your school?	7	6.8%	72	69.9%	24	23.3%	0	0.0%

	Very Ext	tensively	Extensively		Somewhat		Not At All	
	Count	Row N %	Count	Row N %	Count	Row N %	Count	Row N %
28. To what extent does your school use currently available technology	22	13.6%	75	46.3%	64	39.5%	1	0.6%
29. Is the behavior of your students on campus better?	3	1.9%	37	23.1%	75	46.9%	45	28.1%
30. To what extent has faculty and staff morale improved on your campus?	1	0.7%	32	21.5%	59	39.6%	57	38.3%

IOOHOO	GULF BEACHES	Count
SCHOOL	ELEM	55

	Strong	ly Agree	A	gree	Ne	utral]	Disagree	Strong	ly Disagree
	Count	Row N %	Count	Row N %	Count	Row N %	Count	Row N %	Count	Row N %
1. Teachers set high, appropriate, and achievable goals for each student.	24	43.6%	22	40.0%	7	12.7%	2	3.6%	0	0.0%
2. School personnel sent good example for students at this school.	26	47.3%	21	38.2%	5	9.1%	3	5.5%	0	0.0%
3. An atmosphere of respect, trust, and pride towards adult exists and this school.	6	10.9%	8	14.5%	10	18.2%	18	32.7%	13	23.6%
4. There is open communication among parents/guardians, faculty and administrators.	6	11.1%	13	24.1%	15	27.8%	15	27.8%	5	9.3%
5. Teachers and administrators work well together at this school.	7	12.7%	13	23.6%	20	36.4%	6	10.9%	9	16.4%
6. We have fully implemented Professional Learning Communities.	12	23.5%	24	47.1%	10	19.6%	5	9.8%	0	0.0%
7. This school campus safe.	5	9.4%	18	34.0%	7	13.2%	19	35.8%	4	7.5%
8. This school campuses is kept clean and attractive.	12	21.8%	31	56.4%	9	16.4%	3	5.5%	0	0.0%
9. Schoolwide rules are enforced with fairness by school administrators.	9	16.7%	15	27.8%	14	25.9%	12	22.2%	4	7.4%
10. Principal and assistant principals listen to my concerns.	16	29.1%	16	29.1%	7	12.7%	10	18.2%	6	10.9%
11. Adequate instructional materials are available in the school.	16	31.4%	23	45.1%	7	13.7%	5	9.8%	0	0.0%
12. Quality leadership is provided by the Superintendent.	5	9.8%	7	13.7%	24	47.1%	11	21.6%	4	7.8%
13. Quality leadership is provided by the School Board.	5	9.8%	13	25.5%	22	43.1%	7	13.7%	4	7.8%

		4		В		C		D		F
	Count	Row N %								
14. Teachers in your school?	29	52.7%	17	30.9%	8	14.5%	1	1.8%	0	0.0%
15. Administrative staff in your school?	14	25.9%	16	29.6%	10	18.5%	7	13.0%	7	13.0%
16. Regional office?	7	14.9%	17	36.2%	20	42.6%	3	6.4%	0	0.0%
17. Transportation Department?	9	18.4%	13	26.5%	22	44.9%	5	10.2%	0	0.0%
18. Curriculum and Instruction department?	14	28.6%	21	42.9%	14	28.6%	0	0.0%	0	0.0%
19. Instructional Technology department?	13	26.0%	22	44.0%	14	28.0%	1	2.0%	0	0.0%
20. Personnel department?	13	25.0%	22	42.3%	16	30.8%	0	0.0%	1	1.9%
21. Choice plan?	8	16.3%	2	4.1%	18	36.7%	6	12.2%	15	30.6%
22. Budget department?	5	10.4%	7	14.6%	17	35.4%	10	20.8%	9	18.8%
23. Auditing department?	10	22.7%	12	27.3%	21	47.7%	1	2.3%	0	0.0%
24. MIS department?	7	16.3%	12	27.9%	22	51.2%	0	0.0%	2	4.7%
25. Office of Professional Standards?	7	15.6%	13	28.9%	22	48.9%	0	0.0%	3	6.7%
26. School Board in Pinellas County?	6	12.2%	12	24.5%	23	46.9%	4	8.2%	4	8.2%

	Very	Well	Vell Well		Vell Unsatisf		Insatisfactorily Very Unsa	
	Count	Row N %	Count	Row N %	Count	Row N %	Count	Row N %
27. If you're school was included in year one of the "refresh" how well did the process go at your school?	13	29.5%	24	54.5%	6	13.6%	1	2.3%

	Very Ex	tensively	Extensively		Somewhat		Not At All	
	Count	Row N %	Count	Row N %	Count	Row N %	Count	Row N %
28. To what extent does your school use currently available technology	5	9.6%	21	40.4%	26	50.0%	0	0.0%
29. Is the behavior of your students on campus better?	5	10.2%	4	8.2%	16	32.7%	24	49.0%
30. To what extent has faculty and staff morale improved on your campus?	2	4.2%	10	20.8%	14	29.2%	22	45.8%

SCHOOL GULFPORT ELEM 49

	Strongl	y Agree	A	gree	Ne	utral]	Disagree	Strong	ly Disagree
	Count	Row N %	Count	Row N %	Count	Row N %	Count	Row N %	Count	Row N %
1. Teachers set high, appropriate, and achievable goals for each student.	9	18.4%	31	63.3%	8	16.3%	1	2.0%	0	0.0%
2. School personnel sent good example for students at this school.	9	18.4%	29	59.2%	10	20.4%	0	0.0%	1	2.0%
3. An atmosphere of respect, trust, and pride towards adult exists and this school.	4	8.3%	23	47.9%	12	25.0%	8	16.7%	1	2.1%
4. There is open communication among parents/guardians, faculty and administrators.	3	6.1%	25	51.0%	17	34.7%	4	8.2%	0	0.0%
5. Teachers and administrators work well together at this school.	6	12.2%	27	55.1%	12	24.5%	3	6.1%	1	2.0%
6. We have fully implemented Professional Learning Communities.	11	22.9%	27	56.3%	6	12.5%	3	6.3%	1	2.1%
7. This school campus safe.	10	20.8%	23	47.9%	8	16.7%	6	12.5%	1	2.1%
8. This school campuses is kept clean and attractive.	8	16.7%	27	56.3%	10	20.8%	2	4.2%	1	2.1%
9. Schoolwide rules are enforced with fairness by school administrators.	9	18.4%	20	40.8%	10	20.4%	7	14.3%	3	6.1%
10. Principal and assistant principals listen to my concerns.	19	38.8%	26	53.1%	1	2.0%	2	4.1%	1	2.0%
11. Adequate instructional materials are available in the school.	18	37.5%	19	39.6%	8	16.7%	3	6.3%	0	0.0%
12. Quality leadership is provided by the Superintendent.	6	12.8%	12	25.5%	18	38.3%	7	14.9%	4	8.5%
13. Quality leadership is provided by the School Board.	2	4.3%	10	21.3%	26	55.3%	5	10.6%	4	8.5%

	I I	A		В		C		D		F
	Count	Row N %	Count	Row N %	Count	Row N %	Count	Row N %	Count	Row N %
14. Teachers in your school?	18	36.7%	23	46.9%	7	14.3%	1	2.0%	0	0.0%
15. Administrative staff in your school?	19	40.4%	15	31.9%	11	23.4%	2	4.3%	0	0.0%
16. Regional office?	9	20.9%	17	39.5%	15	34.9%	2	4.7%	0	0.0%
17. Transportation Department?	10	23.3%	19	44.2%	12	27.9%	2	4.7%	0	0.0%
18. Curriculum and Instruction department?	12	28.6%	16	38.1%	11	26.2%	3	7.1%	0	0.0%
19. Instructional Technology department?	9	21.4%	15	35.7%	8	19.0%	6	14.3%	4	9.5%
20. Personnel department?	13	31.0%	20	47.6%	6	14.3%	3	7.1%	0	0.0%
21. Choice plan?	2	4.9%	11	26.8%	19	46.3%	6	14.6%	3	7.3%
22. Budget department?	3	7.5%	2	5.0%	20	50.0%	6	15.0%	9	22.5%
23. Auditing department?	3	8.8%	7	20.6%	23	67.6%	0	0.0%	1	2.9%
24. MIS department?	2	6.1%	8	24.2%	20	60.6%	2	6.1%	1	3.0%
25. Office of Professional Standards?	5	14.3%	15	42.9%	14	40.0%	0	0.0%	1	2.9%
26. School Board in Pinellas County?	1	2.4%	17	41.5%	19	46.3%	3	7.3%	1	2.4%

	Very Well		Well		Unsatis	factorily	Very Unsatisfactorily	
	Count	Row N %	Count	Row N %	Count	Row N %	Count	Row N %
27. If you're school was included in year one of the "refresh" how well did the process go at your school?	0	0.0%	17	89.5%	2	10.5%	0	0.0%

	Very Extensively		Extensively		Somewhat		N	lot At All
	Count	Row N %	Count	Row N %	Count	Row N %	Count	Row N %
28. To what extent does your school use currently available technology	3	6.5%	20	43.5%	23	50.0%	0	0.0%
29. Is the behavior of your students on campus better?	1	2.3%	8	18.6%	23	53.5%	11	25.6%
30. To what extent has faculty and staff morale improved on your campus?	0	0.0%	12	29.3%	24	58.5%	5	12.2%

SCHOOL	HARRIS CENTER	Count 2
--------	---------------	---------

	Strongl	y Agree	A	gree	Ne	utral]	Disagree	Strong	ly Disagree
	Count	Row N %	Count	Row N %	Count	Row N %	Count	Row N %	Count	Row N %
1. Teachers set high, appropriate, and achievable goals for each student.	1	50.0%	1	50.0%	0	0.0%	0	0.0%	0	0.0%
2. School personnel sent good example for students at this school.	1	50.0%	1	50.0%	0	0.0%	0	0.0%	0	0.0%
3. An atmosphere of respect, trust, and pride towards adult exists and this school.	0	0.0%	1	50.0%	1	50.0%	0	0.0%	0	0.0%
4. There is open communication among parents/guardians, faculty and administrators.	1	50.0%	0	0.0%	1	50.0%	0	0.0%	0	0.0%
5. Teachers and administrators work well together at this school.	1	50.0%	1	50.0%	0	0.0%	0	0.0%	0	0.0%
6. We have fully implemented Professional Learning Communities.	0	0.0%	2	100.0%	0	0.0%	0	0.0%	0	0.0%
7. This school campus safe.	2	100.0%	0	0.0%	0	0.0%	0	0.0%	0	0.0%
8. This school campuses is kept clean and attractive.	2	100.0%	0	0.0%	0	0.0%	0	0.0%	0	0.0%
9. Schoolwide rules are enforced with fairness by school administrators.	1	50.0%	0	0.0%	1	50.0%	0	0.0%	0	0.0%
10. Principal and assistant principals listen to my concerns.	1	50.0%	1	50.0%	0	0.0%	0	0.0%	0	0.0%
11. Adequate instructional materials are available in the school.	0	0.0%	2	100.0%	0	0.0%	0	0.0%	0	0.0%
12. Quality leadership is provided by the Superintendent.	0	0.0%	2	100.0%	0	0.0%	0	0.0%	0	0.0%
13. Quality leadership is provided by the School Board.	0	0.0%	2	100.0%	0	0.0%	0	0.0%	0	0.0%

		A		В		C		D		F
	Count	Row N %								
14. Teachers in your school?	1	50.0%	1	50.0%	0	0.0%	0	0.0%	0	0.0%
15. Administrative staff in your school?	1	50.0%	1	50.0%	0	0.0%	0	0.0%	0	0.0%
16. Regional office?	1	50.0%	1	50.0%	0	0.0%	0	0.0%	0	0.0%
17. Transportation Department?	0	0.0%	1	100.0%	0	0.0%	0	0.0%	0	0.0%
18. Curriculum and Instruction department?	0	0.0%	2	100.0%	0	0.0%	0	0.0%	0	0.0%
19. Instructional Technology department?	1	100.0%	0	0.0%	0	0.0%	0	0.0%	0	0.0%
20. Personnel department?	1	50.0%	1	50.0%	0	0.0%	0	0.0%	0	0.0%
21. Choice plan?	0	0.0%	1	50.0%	1	50.0%	0	0.0%	0	0.0%
22. Budget department?	0	0.0%	1	50.0%	1	50.0%	0	0.0%	0	0.0%
23. Auditing department?	0	0.0%	1	100.0%	0	0.0%	0	0.0%	0	0.0%
24. MIS department?	0	0.0%	0	0.0%	1	100.0%	0	0.0%	0	0.0%
25. Office of Professional Standards?	0	0.0%	1	100.0%	0	0.0%	0	0.0%	0	0.0%
26. School Board in Pinellas County?	0	0.0%	1	100.0%	0	0.0%	0	0.0%	0	0.0%

	Very Well		Very Well W				Unsatis	factorily	Very Unsatisfactorily	
	Count	Row N %	Count	Row N %	Count	Row N %	Count	Row N %		
27. If you're school was included in year one of the "refresh" how well did the process go at your school?	2	100.0%	0	0.0%	0	0.0%	0	0.0%		

	Very Ex	tensively	Exte	sively	Som	ewhat	Not At All	
	Count	Row N %	Count	Row N %	Count	Row N %	Count	Row N %
28. To what extent does your school use currently available technology	1	50.0%	1	50.0%	0	0.0%	0	0.0%
29. Is the behavior of your students on campus better?	0	0.0%	2	100.0%	0	0.0%	0	0.0%
30. To what extent has faculty and staff morale improved on your campus?	0	0.0%	2	100.0%	0	0.0%	0	0.0%

IOOHOO	HIGHLAND LAKES	Count
SCHOOL	ELEM	51

	Strongl	y Agree	A	gree	Nei	utral]	Disagree	Strongl	y Disagree
	Count	Row N %	Count	Row N %	Count	Row N %	Count	Row N %	Count	Row N %
1. Teachers set high, appropriate, and achievable goals for each student.	33	64.7%	18	35.3%	0	0.0%	0	0.0%	0	0.0%
2. School personnel sent good example for students at this school.	34	66.7%	16	31.4%	0	0.0%	0	0.0%	1	2.0%
3. An atmosphere of respect, trust, and pride towards adult exists and this school.	18	36.7%	23	46.9%	4	8.2%	4	8.2%	0	0.0%
4. There is open communication among parents/guardians, faculty and administrators.	13	26.0%	23	46.0%	5	10.0%	9	18.0%	0	0.0%
5. Teachers and administrators work well together at this school.	12	23.5%	27	52.9%	4	7.8%	6	11.8%	2	3.9%
6. We have fully implemented Professional Learning Communities.	19	37.3%	14	27.5%	12	23.5%	6	11.8%	0	0.0%
7. This school campus safe.	19	38.0%	21	42.0%	4	8.0%	6	12.0%	0	0.0%
8. This school campuses is kept clean and attractive.	27	52.9%	18	35.3%	4	7.8%	2	3.9%	0	0.0%
9. Schoolwide rules are enforced with fairness by school administrators.	19	38.0%	18	36.0%	1	2.0%	11	22.0%	1	2.0%
10. Principal and assistant principals listen to my concerns.	22	44.0%	17	34.0%	4	8.0%	6	12.0%	1	2.0%
11. Adequate instructional materials are available in the school.	24	50.0%	18	37.5%	5	10.4%	0	0.0%	1	2.1%
12. Quality leadership is provided by the Superintendent.	8	16.0%	14	28.0%	16	32.0%	10	20.0%	2	4.0%
13. Quality leadership is provided by the School Board.	7	14.3%	17	34.7%	18	36.7%	6	12.2%	1	2.0%

		A		В		C	D			F
	Count	Row N %	Count	Row N %	Count	Row N %	Count	Row N %	Count	Row N %
14. Teachers in your school?	37	72.5%	12	23.5%	2	3.9%	0	0.0%	0	0.0%
15. Administrative staff in your school?	26	51.0%	11	21.6%	9	17.6%	4	7.8%	1	2.0%
16. Regional office?	11	24.4%	15	33.3%	19	42.2%	0	0.0%	0	0.0%
17. Transportation Department?	12	25.5%	20	42.6%	8	17.0%	4	8.5%	3	6.4%
18. Curriculum and Instruction department?	14	29.8%	19	40.4%	14	29.8%	0	0.0%	0	0.0%
19. Instructional Technology department?	15	31.9%	23	48.9%	9	19.1%	0	0.0%	0	0.0%
20. Personnel department?	14	30.4%	22	47.8%	9	19.6%	1	2.2%	0	0.0%
21. Choice plan?	3	6.3%	6	12.5%	16	33.3%	7	14.6%	16	33.3%
22. Budget department?	5	11.1%	8	17.8%	18	40.0%	11	24.4%	3	6.7%
23. Auditing department?	8	19.5%	13	31.7%	18	43.9%	1	2.4%	1	2.4%
24. MIS department?	5	13.5%	9	24.3%	21	56.8%	2	5.4%	0	0.0%
25. Office of Professional Standards?	13	30.2%	9	20.9%	19	44.2%	2	4.7%	0	0.0%
26. School Board in Pinellas County?	4	8.7%	17	37.0%	17	37.0%	8	17.4%	0	0.0%

	Very	Well	Vell Well		Unsatisfactorily		Very Unsatisfactorily	
	Count	Row N %	Count	Row N %	Count	Row N %	Count	Row N %
27. If you're school was included in year one of the "refresh" how well did the process go at your school?	14	34.1%	27	65.9%	0	0.0%	0	0.0%

	Very Ext	tensively	Extensively		Somewhat		N	ot At All
	Count	Row N %	Count	Row N %	Count	Row N %	Count	Row N %
28. To what extent does your school use currently available technology	8	16.7%	28	58.3%	12	25.0%	0	0.0%
29. Is the behavior of your students on campus better?	3	6.5%	15	32.6%	24	52.2%	4	8.7%
30. To what extent has faculty and staff morale improved on your campus?	3	6.1%	19	38.8%	20	40.8%	7	14.3%

SCHOOL	CALVIN	Count
SCHOOL	HUNSINGER	72

	Strongl	y Agree	A	gree	Ne	utral]	Disagree	Strong	ly Disagree
	Count	Row N %	Count	Row N %	Count	Row N %	Count	Row N %	Count	Row N %
1. Teachers set high, appropriate, and achievable goals for each student.	30	42.3%	31	43.7%	9	12.7%	1	1.4%	0	0.0%
2. School personnel sent good example for students at this school.	29	40.3%	31	43.1%	11	15.3%	1	1.4%	0	0.0%
3. An atmosphere of respect, trust, and pride towards adult exists and this school.	19	27.9%	23	33.8%	16	23.5%	7	10.3%	3	4.4%
4. There is open communication among parents/guardians, faculty and administrators.	18	25.0%	30	41.7%	19	26.4%	3	4.2%	2	2.8%
5. Teachers and administrators work well together at this school.	24	33.8%	32	45.1%	12	16.9%	2	2.8%	1	1.4%
6. We have fully implemented Professional Learning Communities.	22	31.0%	37	52.1%	12	16.9%	0	0.0%	0	0.0%
7. This school campus safe.	18	25.7%	28	40.0%	15	21.4%	5	7.1%	4	5.7%
8. This school campuses is kept clean and attractive.	39	54.2%	28	38.9%	3	4.2%	1	1.4%	1	1.4%
9. Schoolwide rules are enforced with fairness by school administrators.	25	35.2%	32	45.1%	9	12.7%	4	5.6%	1	1.4%
10. Principal and assistant principals listen to my concerns.	36	50.0%	25	34.7%	7	9.7%	2	2.8%	2	2.8%
11. Adequate instructional materials are available in the school.	27	38.0%	33	46.5%	8	11.3%	3	4.2%	0	0.0%
12. Quality leadership is provided by the Superintendent.	6	8.3%	19	26.4%	27	37.5%	14	19.4%	6	8.3%
13. Quality leadership is provided by the School Board.	4	5.6%	18	25.0%	34	47.2%	12	16.7%	4	5.6%

	I	4		В		C		D		F
	Count	Row N %								
14. Teachers in your school?	44	61.1%	22	30.6%	6	8.3%	0	0.0%	0	0.0%
15. Administrative staff in your school?	40	55.6%	22	30.6%	7	9.7%	3	4.2%	0	0.0%
16. Regional office?	5	7.8%	25	39.1%	30	46.9%	4	6.3%	0	0.0%
17. Transportation Department?	11	15.7%	31	44.3%	25	35.7%	3	4.3%	0	0.0%
18. Curriculum and Instruction department?	15	21.7%	40	58.0%	12	17.4%	2	2.9%	0	0.0%
19. Instructional Technology department?	8	11.1%	37	51.4%	24	33.3%	2	2.8%	1	1.4%
20. Personnel department?	14	20.0%	37	52.9%	15	21.4%	2	2.9%	2	2.9%
21. Choice plan?	2	3.0%	15	22.7%	25	37.9%	12	18.2%	12	18.2%
22. Budget department?	0	0.0%	9	13.2%	27	39.7%	9	13.2%	23	33.8%
23. Auditing department?	3	4.5%	14	21.2%	41	62.1%	5	7.6%	3	4.5%
24. MIS department?	5	7.5%	19	28.4%	39	58.2%	3	4.5%	1	1.5%
25. Office of Professional Standards?	7	10.1%	27	39.1%	32	46.4%	2	2.9%	1	1.4%
26. School Board in Pinellas County?	4	5.6%	18	25.4%	34	47.9%	8	11.3%	7	9.9%

	Very	Well	Well		Unsatisfactorily		Very Unsatisfactorily	
	Count	Row N %	Count	Row N %	Count	Row N %	Count	Row N %
27. If you're school was included in year one of the "refresh" how well did the process go at your school?	7	13.5%	31	59.6%	10	19.2%	4	7.7%

	Very Ext	tensively	Extensively		Somewhat		Not At All	
	Count	Row N %	Count	Row N %	Count	Row N %	Count	Row N %
28. To what extent does your school use currently available technology	10	14.1%	28	39.4%	32	45.1%	1	1.4%
29. Is the behavior of your students on campus better?	3	4.2%	17	23.6%	40	55.6%	12	16.7%
30. To what extent has faculty and staff morale improved on your campus?	4	5.7%	28	40.0%	22	31.4%	16	22.9%

00

	Strongl	y Agree	A	gree	Ne	utral]	Disagree	Strong	ly Disagree
	Count	Row N %	Count	Row N %	Count	Row N %	Count	Row N %	Count	Row N %
1. Teachers set high, appropriate, and achievable goals for each student.	50	58.8%	26	30.6%	8	9.4%	0	0.0%	1	1.2%
2. School personnel sent good example for students at this school.	49	56.3%	27	31.0%	8	9.2%	2	2.3%	1	1.1%
3. An atmosphere of respect, trust, and pride towards adult exists and this school.	22	25.9%	28	32.9%	19	22.4%	13	15.3%	3	3.5%
4. There is open communication among parents/guardians, faculty and administrators.	24	28.2%	29	34.1%	18	21.2%	12	14.1%	2	2.4%
5. Teachers and administrators work well together at this school.	17	19.3%	32	36.4%	18	20.5%	17	19.3%	4	4.5%
6. We have fully implemented Professional Learning Communities.	36	42.9%	32	38.1%	13	15.5%	1	1.2%	2	2.4%
7. This school campus safe.	49	55.7%	30	34.1%	2	2.3%	3	3.4%	4	4.5%
8. This school campuses is kept clean and attractive.	41	47.7%	36	41.9%	4	4.7%	3	3.5%	2	2.3%
9. Schoolwide rules are enforced with fairness by school administrators.	25	29.4%	25	29.4%	20	23.5%	11	12.9%	4	4.7%
10. Principal and assistant principals listen to my concerns.	19	21.8%	28	32.2%	21	24.1%	15	17.2%	4	4.6%
11. Adequate instructional materials are available in the school.	38	44.7%	33	38.8%	8	9.4%	6	7.1%	0	0.0%
12. Quality leadership is provided by the Superintendent.	5	6.0%	21	25.3%	35	42.2%	13	15.7%	9	10.8%
13. Quality leadership is provided by the School Board.	7	8.4%	24	28.9%	44	53.0%	5	6.0%	3	3.6%

	,	A		В		C		D		F
	Count	Row N %								
14. Teachers in your school?	62	71.3%	21	24.1%	4	4.6%	0	0.0%	0	0.0%
15. Administrative staff in your school?	27	31.8%	30	35.3%	13	15.3%	13	15.3%	2	2.4%
16. Regional office?	15	19.5%	38	49.4%	17	22.1%	6	7.8%	1	1.3%
17. Transportation Department?	15	18.3%	26	31.7%	35	42.7%	5	6.1%	1	1.2%
18. Curriculum and Instruction department?	25	32.9%	33	43.4%	15	19.7%	3	3.9%	0	0.0%
19. Instructional Technology department?	33	41.8%	36	45.6%	9	11.4%	0	0.0%	1	1.3%
20. Personnel department?	22	28.2%	35	44.9%	18	23.1%	1	1.3%	2	2.6%
21. Choice plan?	5	6.2%	10	12.3%	36	44.4%	21	25.9%	9	11.1%
22. Budget department?	6	8.2%	9	12.3%	32	43.8%	18	24.7%	8	11.0%
23. Auditing department?	8	11.6%	14	20.3%	39	56.5%	5	7.2%	3	4.3%
24. MIS department?	11	16.9%	13	20.0%	38	58.5%	2	3.1%	1	1.5%
25. Office of Professional Standards?	14	19.4%	30	41.7%	25	34.7%	3	4.2%	0	0.0%
26. School Board in Pinellas County?	8	10.0%	30	37.5%	28	35.0%	12	15.0%	2	2.5%

	Very	Well	Well		Unsatisfactorily		Very Unsatisfactorily	
	Count	Row N %	Count	Row N %	Count	Row N %	Count	Row N %
27. If you're school was included in year one of the "refresh" how well did the process go at your school?	41	65.1%	21	33.3%	1	1.6%	0	0.0%

	Very Ext	Very Extensively		Extensively		ewhat	N	lot At All
	Count	Row N %	Count	Row N %	Count	Row N %	Count	Row N %
28. To what extent does your school use currently available technology	54	63.5%	28	32.9%	3	3.5%	0	0.0%
29. Is the behavior of your students on campus better?	5	6.0%	31	37.3%	42	50.6%	5	6.0%
30. To what extent has faculty and staff morale improved on your campus?	5	6.6%	18	23.7%	33	43.4%	20	26.3%

SCHOOL JAMERSON ELEM Cou

	Strong	ly Agree	A	gree	Ne	utral	Dis	agree	Strongl	ly Disagree
	Count	Row N %	Count	Row N %	Count	Row N %	Count	Row N %	Count	Row N %
1. Teachers set high, appropriate, and achievable goals for each student.	19	39.6%	26	54.2%	2	4.2%	1	2.1%	0	0.0%
2. School personnel sent good example for students at this school.	15	30.6%	27	55.1%	3	6.1%	4	8.2%	0	0.0%
3. An atmosphere of respect, trust, and pride towards adult exists and this school.	9	18.8%	14	29.2%	13	27.1%	8	16.7%	4	8.3%
4. There is open communication among parents/guardians, faculty and administrators.	10	20.8%	20	41.7%	12	25.0%	3	6.3%	3	6.3%
5. Teachers and administrators work well together at this school.	8	16.3%	13	26.5%	17	34.7%	8	16.3%	3	6.1%
6. We have fully implemented Professional Learning Communities.	10	21.3%	19	40.4%	10	21.3%	7	14.9%	1	2.1%
7. This school campus safe.	12	25.0%	26	54.2%	4	8.3%	5	10.4%	1	2.1%
8. This school campuses is kept clean and attractive.	27	55.1%	17	34.7%	0	0.0%	3	6.1%	2	4.1%
9. Schoolwide rules are enforced with fairness by school administrators.	8	17.0%	10	21.3%	8	17.0%	15	31.9%	6	12.8%
10. Principal and assistant principals listen to my concerns.	10	21.3%	20	42.6%	9	19.1%	5	10.6%	3	6.4%
11. Adequate instructional materials are available in the school.	20	41.7%	12	25.0%	7	14.6%	6	12.5%	3	6.3%
12. Quality leadership is provided by the Superintendent.	5	11.1%	10	22.2%	14	31.1%	12	26.7%	4	8.9%
13. Quality leadership is provided by the School Board.	5	11.4%	12	27.3%	19	43.2%	6	13.6%	2	4.5%

		A		В		C		D		F
	Count	Row N %								
14. Teachers in your school?	26	53.1%	19	38.8%	4	8.2%	0	0.0%	0	0.0%
15. Administrative staff in your school?	8	16.7%	24	50.0%	12	25.0%	1	2.1%	3	6.3%
16. Regional office?	6	14.6%	16	39.0%	17	41.5%	2	4.9%	0	0.0%
17. Transportation Department?	10	25.0%	22	55.0%	4	10.0%	3	7.5%	1	2.5%
18. Curriculum and Instruction department?	10	21.7%	27	58.7%	7	15.2%	1	2.2%	1	2.2%
19. Instructional Technology department?	13	31.0%	23	54.8%	6	14.3%	0	0.0%	0	0.0%
20. Personnel department?	12	27.9%	23	53.5%	7	16.3%	1	2.3%	0	0.0%
21. Choice plan?	4	9.8%	15	36.6%	12	29.3%	7	17.1%	3	7.3%
22. Budget department?	6	15.4%	8	20.5%	13	33.3%	5	12.8%	7	17.9%
23. Auditing department?	7	20.6%	11	32.4%	12	35.3%	4	11.8%	0	0.0%
24. MIS department?	6	18.2%	12	36.4%	14	42.4%	0	0.0%	1	3.0%
25. Office of Professional Standards?	9	24.3%	16	43.2%	11	29.7%	1	2.7%	0	0.0%
26. School Board in Pinellas County?	3	6.7%	20	44.4%	19	42.2%	2	4.4%	1	2.2%

	Very Well		Well		Unsatisfactorily		Very Unsatisfactor	
	Count	Row N %	Count	Row N %	Count	Row N %	Count	Row N %
27. If you're school was included in year one of the "refresh" how well did the process go at your school?	13	44.8%	16	55.2%	0	0.0%	0	0.0%

	Very Ex	ktensively	Extensively		Somewhat		Not At All	
	Count	Row N %	Count	Row N %	Count	Row N %	Count	Row N %
28. To what extent does your school use currently available technology	16	34.0%	20	42.6%	11	23.4%	0	0.0%
29. Is the behavior of your students on campus better?	4	9.5%	4	9.5%	21	50.0%	13	31.0%
30. To what extent has faculty and staff morale improved on your campus?	3	7.5%	8	20.0%	11	27.5%	18	45.0%

|--|

	Strong	ly Agree	A	gree	Ne	eutral	Dis	agree	Strongl	y Disagree
	Count	Row N %	Count	Row N %	Count	Row N %	Count	Row N %	Count	Row N %
1. Teachers set high, appropriate, and achievable goals for each student.	16	40.0%	24	60.0%	0	0.0%	0	0.0%	0	0.0%
2. School personnel sent good example for students at this school.	13	31.0%	24	57.1%	2	4.8%	3	7.1%	0	0.0%
3. An atmosphere of respect, trust, and pride towards adult exists and this school.	4	8.9%	10	22.2%	7	15.6%	12	26.7%	12	26.7%
4. There is open communication among parents/guardians, faculty and administrators.	7	15.2%	15	32.6%	10	21.7%	12	26.1%	2	4.3%
5. Teachers and administrators work well together at this school.	7	15.6%	18	40.0%	9	20.0%	7	15.6%	4	8.9%
6. We have fully implemented Professional Learning Communities.	12	27.3%	17	38.6%	10	22.7%	5	11.4%	0	0.0%
7. This school campus safe.	4	8.9%	11	24.4%	11	24.4%	10	22.2%	9	20.0%
8. This school campuses is kept clean and attractive.	16	35.6%	23	51.1%	4	8.9%	2	4.4%	0	0.0%
9. Schoolwide rules are enforced with fairness by school administrators.	7	15.9%	11	25.0%	8	18.2%	13	29.5%	5	11.4%
10. Principal and assistant principals listen to my concerns.	13	28.9%	13	28.9%	11	24.4%	6	13.3%	2	4.4%
11. Adequate instructional materials are available in the school.	12	28.6%	22	52.4%	3	7.1%	5	11.9%	0	0.0%
12. Quality leadership is provided by the Superintendent.	1	2.3%	6	14.0%	11	25.6%	13	30.2%	12	27.9%
13. Quality leadership is provided by the School Board.	0	0.0%	12	27.9%	10	23.3%	12	27.9%	9	20.9%

		A		В		C	D		F	
	Count	Row N %								
14. Teachers in your school?	32	71.1%	13	28.9%	0	0.0%	0	0.0%	0	0.0%
15. Administrative staff in your school?	16	35.6%	11	24.4%	12	26.7%	5	11.1%	1	2.2%
16. Regional office?	5	11.9%	17	40.5%	13	31.0%	6	14.3%	1	2.4%
17. Transportation Department?	12	28.6%	13	31.0%	14	33.3%	2	4.8%	1	2.4%
18. Curriculum and Instruction department?	14	33.3%	16	38.1%	7	16.7%	4	9.5%	1	2.4%
19. Instructional Technology department?	11	26.2%	18	42.9%	6	14.3%	6	14.3%	1	2.4%
20. Personnel department?	13	31.7%	15	36.6%	11	26.8%	1	2.4%	1	2.4%
21. Choice plan?	3	7.0%	6	14.0%	12	27.9%	10	23.3%	12	27.9%
22. Budget department?	3	7.3%	5	12.2%	12	29.3%	7	17.1%	14	34.1%
23. Auditing department?	2	5.3%	11	28.9%	16	42.1%	4	10.5%	5	13.2%
24. MIS department?	4	11.1%	10	27.8%	15	41.7%	4	11.1%	3	8.3%
25. Office of Professional Standards?	4	10.0%	13	32.5%	16	40.0%	3	7.5%	4	10.0%
26. School Board in Pinellas County?	1	2.3%	17	39.5%	10	23.3%	8	18.6%	7	16.3%

	Very	Well	Well		Unsatisfactorily		Very Unsatisfactoril	
	Count	Row N %	Count	Row N %	Count	Row N %	Count	Row N %
27. If you're school was included in year one of the "refresh" how well did the process go at	10	33.3%	15	50.0%	3	10.0%	2	6.7%
your school?		001070		001070		101070		011 70

	Very E	Very Extensively		Extensively		Somewhat		At All
	Count	Row N %	Count	Row N %	Count	Row N %	Count	Row N %
28. To what extent does your school use currently available technology	10	24.4%	25	61.0%	6	14.6%	0	0.0%
29. Is the behavior of your students on campus better?	4	9.5%	8	19.0%	13	31.0%	17	40.5%
30. To what extent has faculty and staff morale improved on your campus?	2	5.0%	7	17.5%	12	30.0%	19	47.5%

SCHOOL	KINGS HIGHWAY	Count
SCHOOL	ELEM	55

	Strong	ly Agree	A	gree	Ne	utral	Dis	sagree	Strongl	ly Disagree
	Count	Row N %	Count	Row N %	Count	Row N %	Count	Row N %	Count	Row N %
1. Teachers set high, appropriate, and achievable goals for each student.	30	54.5%	21	38.2%	4	7.3%	0	0.0%	0	0.0%
2. School personnel sent good example for students at this school.	24	43.6%	26	47.3%	4	7.3%	1	1.8%	0	0.0%
3. An atmosphere of respect, trust, and pride towards adult exists and this school.	12	21.8%	15	27.3%	15	27.3%	9	16.4%	4	7.3%
4. There is open communication among parents/guardians, faculty and administrators.	14	25.9%	25	46.3%	9	16.7%	3	5.6%	3	5.6%
5. Teachers and administrators work well together at this school.	20	37.0%	24	44.4%	6	11.1%	3	5.6%	1	1.9%
6. We have fully implemented Professional Learning Communities.	17	32.1%	28	52.8%	6	11.3%	1	1.9%	1	1.9%
7. This school campus safe.	6	10.9%	25	45.5%	18	32.7%	6	10.9%	0	0.0%
8. This school campuses is kept clean and attractive.	8	14.8%	24	44.4%	15	27.8%	7	13.0%	0	0.0%
9. Schoolwide rules are enforced with fairness by school administrators.	13	24.1%	25	46.3%	7	13.0%	8	14.8%	1	1.9%
10. Principal and assistant principals listen to my concerns.	26	49.1%	22	41.5%	4	7.5%	1	1.9%	0	0.0%
11. Adequate instructional materials are available in the school.	22	43.1%	21	41.2%	4	7.8%	4	7.8%	0	0.0%
12. Quality leadership is provided by the Superintendent.	2	3.7%	8	14.8%	25	46.3%	9	16.7%	10	18.5%
13. Quality leadership is provided by the School Board.	1	1.9%	11	20.8%	31	58.5%	6	11.3%	4	7.5%

		A		В		C		D		F
	Count	Row N %								
14. Teachers in your school?	38	69.1%	15	27.3%	2	3.6%	0	0.0%	0	0.0%
15. Administrative staff in your school?	29	53.7%	21	38.9%	4	7.4%	0	0.0%	0	0.0%
16. Regional office?	3	6.1%	16	32.7%	22	44.9%	5	10.2%	3	6.1%
17. Transportation Department?	9	17.3%	20	38.5%	22	42.3%	0	0.0%	1	1.9%
18. Curriculum and Instruction department?	9	17.6%	28	54.9%	12	23.5%	2	3.9%	0	0.0%
19. Instructional Technology department?	11	21.2%	26	50.0%	14	26.9%	1	1.9%	0	0.0%
20. Personnel department?	14	27.5%	23	45.1%	14	27.5%	0	0.0%	0	0.0%
21. Choice plan?	1	1.9%	13	25.0%	16	30.8%	12	23.1%	10	19.2%
22. Budget department?	7	15.6%	10	22.2%	15	33.3%	5	11.1%	8	17.8%
23. Auditing department?	2	5.4%	10	27.0%	20	54.1%	4	10.8%	1	2.7%
24. MIS department?	1	2.8%	12	33.3%	21	58.3%	1	2.8%	1	2.8%
25. Office of Professional Standards?	6	16.2%	13	35.1%	17	45.9%	1	2.7%	0	0.0%
26. School Board in Pinellas County?	1	2.0%	15	30.0%	27	54.0%	3	6.0%	4	8.0%

	Very Well		Well		Unsatisfactorily		Very Unsatisfactor	
	Count	Row N %	Count	Row N %	Count	Row N %	Count	Row N %
27. If you're school was included in year one of the "refresh" how well did the process go at your school?	0	0.0%	23	79.3%	6	20.7%	0	0.0%

	Very Ex	Very Extensively		ensively	Son	ewhat	Not	At All
	Count Row N %		Count	Row N %	Count	Row N %	Count	Row N %
28. To what extent does your school use currently available technology	2	4.0%	27	54.0%	21	42.0%	0	0.0%
29. Is the behavior of your students on campus better?	1	2.1%	5	10.4%	33	68.8%	9	18.8%
30. To what extent has faculty and staff morale improved on your campus?	1	2.3%	6	14.0%	30	69.8%	6	14.0%

TOOLOG	LAKEVIEW FUND	Count
SCHOOL	ELEM	16

	Strong	ly Agree	A	gree	Ne	utral	Dis	agree	Strongl	y Disagree
	Count	Row N %	Count	Row N %	Count	Row N %	Count	Row N %	Count	Row N %
1. Teachers set high, appropriate, and achievable goals for each student.	11	68.8%	5	31.3%	0	0.0%	0	0.0%	0	0.0%
2. School personnel sent good example for students at this school.	12	75.0%	4	25.0%	0	0.0%	0	0.0%	0	0.0%
3. An atmosphere of respect, trust, and pride towards adult exists and this school.	8	50.0%	6	37.5%	0	0.0%	2	12.5%	0	0.0%
4. There is open communication among parents/guardians, faculty and administrators.	8	50.0%	8	50.0%	0	0.0%	0	0.0%	0	0.0%
5. Teachers and administrators work well together at this school.	7	43.8%	8	50.0%	0	0.0%	1	6.3%	0	0.0%
6. We have fully implemented Professional Learning Communities.	6	40.0%	8	53.3%	1	6.7%	0	0.0%	0	0.0%
7. This school campus safe.	5	31.3%	11	68.8%	0	0.0%	0	0.0%	0	0.0%
8. This school campuses is kept clean and attractive.	6	37.5%	10	62.5%	0	0.0%	0	0.0%	0	0.0%
9. Schoolwide rules are enforced with fairness by school administrators.	12	75.0%	4	25.0%	0	0.0%	0	0.0%	0	0.0%
10. Principal and assistant principals listen to my concerns.	12	75.0%	3	18.8%	1	6.3%	0	0.0%	0	0.0%
11. Adequate instructional materials are available in the school.	7	43.8%	7	43.8%	0	0.0%	2	12.5%	0	0.0%
12. Quality leadership is provided by the Superintendent.	2	12.5%	7	43.8%	3	18.8%	4	25.0%	0	0.0%
13. Quality leadership is provided by the School Board.	1	6.3%	6	37.5%	6	37.5%	2	12.5%	1	6.3%

		A		В		C		D		F
	Count	Row N %								
14. Teachers in your school?	12	75.0%	4	25.0%	0	0.0%	0	0.0%	0	0.0%
15. Administrative staff in your school?	13	81.3%	3	18.8%	0	0.0%	0	0.0%	0	0.0%
16. Regional office?	6	42.9%	4	28.6%	4	28.6%	0	0.0%	0	0.0%
17. Transportation Department?	2	16.7%	3	25.0%	7	58.3%	0	0.0%	0	0.0%
18. Curriculum and Instruction department?	1	6.7%	9	60.0%	5	33.3%	0	0.0%	0	0.0%
19. Instructional Technology department?	1	7.1%	8	57.1%	4	28.6%	0	0.0%	1	7.1%
20. Personnel department?	3	23.1%	6	46.2%	3	23.1%	1	7.7%	0	0.0%
21. Choice plan?	0	0.0%	3	20.0%	7	46.7%	5	33.3%	0	0.0%
22. Budget department?	2	14.3%	1	7.1%	6	42.9%	2	14.3%	3	21.4%
23. Auditing department?	0	0.0%	4	40.0%	6	60.0%	0	0.0%	0	0.0%
24. MIS department?	0	0.0%	3	33.3%	6	66.7%	0	0.0%	0	0.0%
25. Office of Professional Standards?	1	8.3%	5	41.7%	6	50.0%	0	0.0%	0	0.0%
26. School Board in Pinellas County?	1	7.1%	4	28.6%	7	50.0%	2	14.3%	0	0.0%

	Very	Well	7	Vell	Unsatis	sfactorily	Very Unsatisfactor	
	Count	Row N %	Count	Row N %	Count	Row N %	Count	Row N %
27. If you're school was included in year one of the "refresh" how well did the process go at your school?	2	18.2%	8	72.7%	1	9.1%	0	0.0%

	Very Ex	Very Extensively		ensively	Somewhat		Not	At All
	Count	Row N %	Count	Row N %	Count	Row N %	Count	Row N %
28. To what extent does your school use currently available technology	2	12.5%	7	43.8%	7	43.8%	0	0.0%
29. Is the behavior of your students on campus better?	4	26.7%	5	33.3%	6	40.0%	0	0.0%
30. To what extent has faculty and staff morale improved on your campus?	5	31.3%	7	43.8%	2	12.5%	2	12.5%

SCHOOL LAKEWOOD ELEM Coun

	Strong	ly Agree	A	gree	Ne	utral	Disagree		Strongl	ly Disagree
	Count	Row N %	Count	Row N %	Count	Row N %	Count	Row N %	Count	Row N %
1. Teachers set high, appropriate, and achievable goals for each student.	12	27.9%	26	60.5%	3	7.0%	2	4.7%	0	0.0%
2. School personnel sent good example for students at this school.	13	31.0%	25	59.5%	2	4.8%	1	2.4%	1	2.4%
3. An atmosphere of respect, trust, and pride towards adult exists and this school.	6	14.0%	24	55.8%	5	11.6%	5	11.6%	3	7.0%
4. There is open communication among parents/guardians, faculty and administrators.	4	9.5%	31	73.8%	5	11.9%	2	4.8%	0	0.0%
5. Teachers and administrators work well together at this school.	8	18.6%	27	62.8%	6	14.0%	2	4.7%	0	0.0%
6. We have fully implemented Professional Learning Communities.	7	16.7%	31	73.8%	1	2.4%	1	2.4%	2	4.8%
7. This school campus safe.	8	18.6%	26	60.5%	6	14.0%	2	4.7%	1	2.3%
8. This school campuses is kept clean and attractive.	14	32.6%	21	48.8%	4	9.3%	2	4.7%	2	4.7%
9. Schoolwide rules are enforced with fairness by school administrators.	12	27.9%	24	55.8%	6	14.0%	1	2.3%	0	0.0%
10. Principal and assistant principals listen to my concerns.	18	42.9%	21	50.0%	2	4.8%	1	2.4%	0	0.0%
11. Adequate instructional materials are available in the school.	23	54.8%	12	28.6%	4	9.5%	3	7.1%	0	0.0%
12. Quality leadership is provided by the Superintendent.	2	4.8%	11	26.2%	12	28.6%	10	23.8%	7	16.7%
13. Quality leadership is provided by the School Board.	1	2.4%	13	31.0%	17	40.5%	7	16.7%	4	9.5%

		A		В		C	D		F	
	Count	Row N %								
14. Teachers in your school?	20	48.8%	16	39.0%	5	12.2%	0	0.0%	0	0.0%
15. Administrative staff in your school?	21	52.5%	15	37.5%	4	10.0%	0	0.0%	0	0.0%
16. Regional office?	6	14.0%	24	55.8%	9	20.9%	2	4.7%	2	4.7%
17. Transportation Department?	7	16.7%	17	40.5%	16	38.1%	2	4.8%	0	0.0%
18. Curriculum and Instruction department?	12	29.3%	23	56.1%	4	9.8%	1	2.4%	1	2.4%
19. Instructional Technology department?	16	37.2%	17	39.5%	6	14.0%	4	9.3%	0	0.0%
20. Personnel department?	10	25.6%	18	46.2%	10	25.6%	1	2.6%	0	0.0%
21. Choice plan?	3	7.1%	14	33.3%	13	31.0%	8	19.0%	4	9.5%
22. Budget department?	1	2.4%	11	26.8%	19	46.3%	5	12.2%	5	12.2%
23. Auditing department?	2	5.0%	17	42.5%	19	47.5%	0	0.0%	2	5.0%
24. MIS department?	2	5.1%	18	46.2%	16	41.0%	1	2.6%	2	5.1%
25. Office of Professional Standards?	5	12.2%	18	43.9%	14	34.1%	2	4.9%	2	4.9%
26. School Board in Pinellas County?	3	7.5%	11	27.5%	16	40.0%	.5	12.5%	5	12.5%

	Very	Well		Well	Unsati	sfactorily	Very Unsa	atisfactorily
	Count	Row N %	Count	Row N %	Count	Row N %	Count	Row N %
27. If you're school was included in year one of the "refresh" how well did the process go at your school?	13	40.6%	19	59.4%	0	0.0%	0	0.0%

	Very Ex	tensively	Exte	ensively	Som	ewhat	Not	At All
	Count	Row N %	Count	Row N %	Count	Row N %	Count	Row N %
28. To what extent does your school use currently available technology	18	43.9%	21	51.2%	2	4.9%	0	0.0%
29. Is the behavior of your students on campus better?	3	7.3%	13	31.7%	16	39.0%	9	22.0%
30. To what extent has faculty and staff morale improved on your campus?	0	0.0%	15	37.5%	23	57.5%	2	5.0%

108

	Strong	ly Agree	A	gree	Ne	utral	Dis	agree	Strongl	ly Disagree
	Count	Row N %	Count	Row N %	Count	Row N %	Count	Row N %	Count	Row N %
1. Teachers set high, appropriate, and achievable goals for each student.	19	18.4%	53	51.5%	16	15.5%	9	8.7%	6	5.8%
2. School personnel sent good example for students at this school.	20	18.9%	55	51.9%	18	17.0%	9	8.5%	4	3.8%
3. An atmosphere of respect, trust, and pride towards adult exists and this school.	6	5.7%	33	31.1%	25	23.6%	27	25.5%	15	14.2%
4. There is open communication among parents/guardians, faculty and administrators.	10	9.5%	49	46.7%	26	24.8%	13	12.4%	7	6.7%
5. Teachers and administrators work well together at this school.	14	13.1%	48	44.9%	30	28.0%	8	7.5%	7	6.5%
6. We have fully implemented Professional Learning Communities.	14	13.9%	41	40.6%	27	26.7%	11	10.9%	8	7.9%
7. This school campus safe.	6	5.6%	48	44.4%	31	28.7%	16	14.8%	7	6.5%
8. This school campuses is kept clean and attractive.	9	8.3%	47	43.5%	22	20.4%	19	17.6%	11	10.2%
9. Schoolwide rules are enforced with fairness by school administrators.	6	5.8%	42	40.4%	22	21.2%	21	20.2%	13	12.5%
10. Principal and assistant principals listen to my concerns.	26	24.8%	41	39.0%	24	22.9%	7	6.7%	7	6.7%
11. Adequate instructional materials are available in the school.	5	5.0%	41	41.0%	25	25.0%	22	22.0%	7	7.0%
12. Quality leadership is provided by the Superintendent.	6	5.8%	17	16.5%	36	35.0%	25	24.3%	19	18.4%
13. Quality leadership is provided by the School Board.	6	5.8%	22	21.2%	45	43.3%	23	22.1%	8	7.7%

		A		В		C		D		F
	Count	Row N %								
14. Teachers in your school?	25	23.6%	54	50.9%	20	18.9%	5	4.7%	2	1.9%
15. Administrative staff in your school?	19	17.9%	43	40.6%	32	30.2%	9	8.5%	3	2.8%
16. Regional office?	9	9.8%	31	33.7%	37	40.2%	10	10.9%	5	5.4%
17. Transportation Department?	7	7.6%	22	23.9%	49	53.3%	8	8.7%	6	6.5%
18. Curriculum and Instruction department?	13	13.4%	43	44.3%	31	32.0%	7	7.2%	3	3.1%
19. Instructional Technology department?	21	21.6%	34	35.1%	32	33.0%	7	7.2%	3	3.1%
20. Personnel department?	13	13.8%	43	45.7%	31	33.0%	5	5.3%	2	2.1%
21. Choice plan?	5	5.3%	15	15.8%	31	32.6%	21	22.1%	23	24.2%
22. Budget department?	4	4.2%	11	11.6%	35	36.8%	19	20.0%	26	27.4%
23. Auditing department?	5	5.8%	16	18.6%	46	53.5%	10	11.6%	9	10.5%
24. MIS department?	10	12.0%	24	28.9%	38	45.8%	7	8.4%	4	4.8%
25. Office of Professional Standards?	13	14.3%	31	34.1%	35	38.5%	7	7.7%	5	5.5%
26. School Board in Pinellas County?	7	7.1%	20	20.2%	47	47.5%	19	19.2%	6	6.1%

	Very	Well	7	Vell	Unsatis	sfactorily	Very Unsa	atisfactorily
	Count	Row N %	Count	Row N %	Count	Row N %	Count	Row N %
27. If you're school was included in year one of the "refresh" how well did the process go at	13	19.7%	35	53.0%	12	18.2%	6	9.1%
your school?	13	13.7 /0	33	33.070	12	10.270		7.1 /0

	Very Ex	tensively	Exte	ensively	Som	ewhat	Not	At All
	Count	Row N %	Count	Row N %	Count	Row N %	Count	Row N %
28. To what extent does your school use currently available technology	22	22.4%	37	37.8%	37	37.8%	2	2.0%
29. Is the behavior of your students on campus better?	3	3.0%	10	10.1%	61	61.6%	25	25.3%
30. To what extent has faculty and staff morale improved on your campus?	5	5.3%	24	25.5%	45	47.9%	20	21.3%

SCHOOL COMMUNITY 18	SCHOOL	LAKEWOOD	Count
COMMENT	SCHOOL	COMMUNITY	18

	Strong	gly Agree	A	gree	Ne	utral	Dis	agree	Strongl	y Disagree
	Count	Row N %	Count	Row N %	Count	Row N %	Count	Row N %	Count	Row N %
1. Teachers set high, appropriate, and achievable goals for each student.	14	77.8%	4	22.2%	0	0.0%	0	0.0%	0	0.0%
2. School personnel sent good example for students at this school.	7	43.8%	9	56.3%	0	0.0%	0	0.0%	0	0.0%
3. An atmosphere of respect, trust, and pride towards adult exists and this school.	11	61.1%	4	22.2%	2	11.1%	1	5.6%	0	0.0%
4. There is open communication among parents/guardians, faculty and administrators.	12	66.7%	5	27.8%	1	5.6%	0	0.0%	0	0.0%
5. Teachers and administrators work well together at this school.	11	64.7%	4	23.5%	1	5.9%	1	5.9%	0	0.0%
6. We have fully implemented Professional Learning Communities.	5	38.5%	6	46.2%	2	15.4%	0	0.0%	0	0.0%
7. This school campus safe.	7	43.8%	6	37.5%	3	18.8%	0	0.0%	0	0.0%
8. This school campuses is kept clean and attractive.	8	47.1%	7	41.2%	2	11.8%	0	0.0%	0	0.0%
9. Schoolwide rules are enforced with fairness by school administrators.	9	52.9%	6	35.3%	1	5.9%	1	5.9%	0	0.0%
10. Principal and assistant principals listen to my concerns.	14	77.8%	2	11.1%	0	0.0%	2	11.1%	0	0.0%
11. Adequate instructional materials are available in the school.	13	81.3%	2	12.5%	1	6.3%	0	0.0%	0	0.0%
12. Quality leadership is provided by the Superintendent.	5	33.3%	4	26.7%	6	40.0%	0	0.0%	0	0.0%
13. Quality leadership is provided by the School Board.	4	26.7%	4	26.7%	6	40.0%	1	6.7%	0	0.0%

		A .		R		C		D		F
	Count	A Dam N 0/	Commit		Commit	Dam N 0/			Carrat	Par N 0/
	Count	Row N %	Count	Row N %	Count	Row N %	Count	Row N %	Count	Row N %
14. Teachers in your school?	12	75.0%	4	25.0%	0	0.0%	0	0.0%	0	0.0%
15. Administrative staff in your school?	10	58.8%	6	35.3%	0	0.0%	1	5.9%	0	0.0%
16. Regional office?	4	40.0%	4	40.0%	2	20.0%	0	0.0%	0	0.0%
17. Transportation Department?	4	40.0%	3	30.0%	2	20.0%	1	10.0%	0	0.0%
18. Curriculum and Instruction department?	6	50.0%	5	41.7%	1	8.3%	0	0.0%	0	0.0%
19. Instructional Technology department?	5	38.5%	3	23.1%	4	30.8%	1	7.7%	0	0.0%
20. Personnel department?	7	53.8%	3	23.1%	2	15.4%	1	7.7%	0	0.0%
21. Choice plan?	4	40.0%	0	0.0%	4	40.0%	2	20.0%	0	0.0%
22. Budget department?	4	44.4%	1	11.1%	4	44.4%	0	0.0%	0	0.0%
23. Auditing department?	4	44.4%	4	44.4%	1	11.1%	0	0.0%	0	0.0%
24. MIS department?	4	40.0%	2	20.0%	4	40.0%	0	0.0%	0	0.0%
25. Office of Professional Standards?	4	40.0%	3	30.0%	2	20.0%	1	10.0%	0	0.0%
26. School Board in Pinellas County?	3	21.4%	3	21.4%	7	50.0%	1	7.1%	0	0.0%

	Row N %	Count	Row N %	Count	Row N %	Count	Row N %
AT YO							
27. If you're school was included in year one of the "refresh" how well did the process go at your school?	63.6%	4	36.4%	0	0.0%	0	0.0%

	Very Ex	tensively	Exte	ensively	Som	ewhat	Not	At All
	Count	Row N %	Count	Row N %	Count	Row N %	Count	Row N %
28. To what extent does your school use currently available technology	4	25.0%	9	56.3%	3	18.8%	0	0.0%
29. Is the behavior of your students on campus better?	3	23.1%	5	38.5%	5	38.5%	0	0.0%
30. To what extent has faculty and staff morale improved on your campus?	3	23.1%	3	23.1%	5	38.5%	2	15.4%

COLOGI	LARGO CENTRAL	Count
SCHOOL	ELEM	24

	Strong	ly Agree	A	gree	Ne	utral	Dis	sagree	Strongl	y Disagree
	Count	Row N %	Count	Row N %	Count	Row N %	Count	Row N %	Count	Row N %
1. Teachers set high, appropriate, and achievable goals for each student.	19	79.2%	4	16.7%	1	4.2%	0	0.0%	0	0.0%
2. School personnel sent good example for students at this school.	18	75.0%	5	20.8%	0	0.0%	1	4.2%	0	0.0%
3. An atmosphere of respect, trust, and pride towards adult exists and this school.	12	52.2%	10	43.5%	1	4.3%	0	0.0%	0	0.0%
4. There is open communication among parents/guardians, faculty and administrators.	14	58.3%	8	33.3%	1	4.2%	1	4.2%	0	0.0%
5. Teachers and administrators work well together at this school.	12	50.0%	11	45.8%	0	0.0%	1	4.2%	0	0.0%
6. We have fully implemented Professional Learning Communities.	13	54.2%	7	29.2%	3	12.5%	1	4.2%	0	0.0%
7. This school campus safe.	16	66.7%	8	33.3%	0	0.0%	0	0.0%	0	0.0%
8. This school campuses is kept clean and attractive.	14	58.3%	8	33.3%	1	4.2%	1	4.2%	0	0.0%
9. Schoolwide rules are enforced with fairness by school administrators.	11	45.8%	11	45.8%	1	4.2%	1	4.2%	0	0.0%
10. Principal and assistant principals listen to my concerns.	15	62.5%	7	29.2%	1	4.2%	1	4.2%	0	0.0%
11. Adequate instructional materials are available in the school.	9	37.5%	13	54.2%	1	4.2%	1	4.2%	0	0.0%
12. Quality leadership is provided by the Superintendent.	1	4.2%	3	12.5%	2	8.3%	8	33.3%	10	41.7%
13. Quality leadership is provided by the School Board.	0	0.0%	4	16.7%	3	12.5%	11	45.8%	6	25.0%

		A		В		C		D		F
	Count	Row N %								
14. Teachers in your school?	19	79.2%	4	16.7%	0	0.0%	1	4.2%	0	0.0%
15. Administrative staff in your school?	17	70.8%	6	25.0%	0	0.0%	1	4.2%	0	0.0%
16. Regional office?	4	19.0%	8	38.1%	7	33.3%	2	9.5%	0	0.0%
17. Transportation Department?	5	20.8%	7	29.2%	11	45.8%	1	4.2%	0	0.0%
18. Curriculum and Instruction department?	5	21.7%	14	60.9%	4	17.4%	0	0.0%	0	0.0%
19. Instructional Technology department?	6	25.0%	6	25.0%	7	29.2%	3	12.5%	2	8.3%
20. Personnel department?	7	29.2%	13	54.2%	2	8.3%	2	8.3%	0	0.0%
21. Choice plan?	0	0.0%	4	18.2%	7	31.8%	7	31.8%	4	18.2%
22. Budget department?	0	0.0%	5	22.7%	9	40.9%	6	27.3%	2	9.1%
23. Auditing department?	0	0.0%	7	35.0%	11	55.0%	2	10.0%	0	0.0%
24. MIS department?	1	5.6%	8	44.4%	8	44.4%	1	5.6%	0	0.0%
25. Office of Professional Standards?	3	14.3%	9	42.9%	7	33.3%	1	4.8%	1	4.8%
26. School Board in Pinellas County?	1	4.2%	2	8.3%	7	29.2%	7	29.2%	7	29.2%

	Very Well			Well	Unsatis	sfactorily	Very Unsatisfactorily	
	Count	Row N %	Count	Row N %	Count	Row N %	Count	Row N %
27. If you're school was included in year one of the "refresh" how well did the process go at your school?	4	28.6%	10	71.4%	0	0.0%	0	0.0%

	Very Extensively		Exte	ensively	Som	ewhat	Not At All	
	Count	Row N %	Count	Row N %	Count	Row N %	Count	Row N %
28. To what extent does your school use currently available technology	2	8.7%	10	43.5%	11	47.8%	0	0.0%
29. Is the behavior of your students on campus better?	3	13.6%	4	18.2%	9	40.9%	6	27.3%
30. To what extent has faculty and staff morale improved on your campus?	1	5.3%	1	5.3%	3	15.8%	14	73.7%

SCHOOL LARGE HIGH

	Strong	ly Agree	A	gree	Ne	utral	Dis	agree	Strongl	y Disagree
	Count	Row N %	Count	Row N %	Count	Row N %	Count	Row N %	Count	Row N %
1. Teachers set high, appropriate, and achievable goals for each student.	40	32.8%	67	54.9%	9	7.4%	5	4.1%	1	0.8%
2. School personnel sent good example for students at this school.	33	26.4%	65	52.0%	17	13.6%	8	6.4%	2	1.6%
3. An atmosphere of respect, trust, and pride towards adult exists and this school.	20	15.9%	45	35.7%	20	15.9%	35	27.8%	6	4.8%
4. There is open communication among parents/guardians, faculty and administrators.	18	14.4%	68	54.4%	27	21.6%	7	5.6%	5	4.0%
5. Teachers and administrators work well together at this school.	23	18.4%	66	52.8%	26	20.8%	6	4.8%	4	3.2%
6. We have fully implemented Professional Learning Communities.	19	15.6%	52	42.6%	29	23.8%	16	13.1%	6	4.9%
7. This school campus safe.	16	12.7%	53	42.1%	27	21.4%	24	19.0%	6	4.8%
8. This school campuses is kept clean and attractive.	10	8.0%	8	6.4%	19	15.2%	47	37.6%	41	32.8%
9. Schoolwide rules are enforced with fairness by school administrators.	14	11.2%	40	32.0%	26	20.8%	36	28.8%	9	7.2%
10. Principal and assistant principals listen to my concerns.	22	17.6%	68	54.4%	20	16.0%	9	7.2%	6	4.8%
11. Adequate instructional materials are available in the school.	19	15.6%	58	47.5%	24	19.7%	19	15.6%	2	1.6%
12. Quality leadership is provided by the Superintendent.	8	6.6%	22	18.2%	35	28.9%	34	28.1%	22	18.2%
13. Quality leadership is provided by the School Board.	7	5.6%	34	27.4%	44	35.5%	28	22.6%	11	8.9%

		A		В		C	D			F
	Count	Row N %								
14. Teachers in your school?	45	36.0%	66	52.8%	13	10.4%	1	0.8%	0	0.0%
15. Administrative staff in your school?	25	20.0%	56	44.8%	33	26.4%	8	6.4%	3	2.4%
16. Regional office?	11	9.2%	55	45.8%	44	36.7%	8	6.7%	2	1.7%
17. Transportation Department?	12	10.5%	50	43.9%	42	36.8%	8	7.0%	2	1.8%
18. Curriculum and Instruction department?	22	18.5%	60	50.4%	31	26.1%	6	5.0%	0	0.0%
19. Instructional Technology department?	17	14.4%	65	55.1%	30	25.4%	4	3.4%	2	1.7%
20. Personnel department?	26	21.8%	64	53.8%	24	20.2%	5	4.2%	0	0.0%
21. Choice plan?	9	7.7%	24	20.5%	30	25.6%	26	22.2%	28	23.9%
22. Budget department?	8	6.9%	29	25.0%	43	37.1%	22	19.0%	14	12.1%
23. Auditing department?	9	7.8%	41	35.7%	53	46.1%	7	6.1%	5	4.3%
24. MIS department?	12	10.8%	39	35.1%	51	45.9%	4	3.6%	5	4.5%
25. Office of Professional Standards?	15	12.9%	46	39.7%	43	37.1%	5	4.3%	7	6.0%
26. School Board in Pinellas County?	11	9.2%	36	30.3%	48	40.3%	10	8.4%	14	11.8%

	Very Well		7	Well	Unsatis	sfactorily	Very Unsatisfactorily	
	Count	Row N %	Count	Row N %	Count	Row N %	Count	Row N %
27. If you're school was included in year one of the "refresh" how well did the process go at your school?	20	21.1%	58	61.1%	15	15.8%	2	2.1%
your school:								

	Very Extensively		Exte	ensively	Som	ewhat	Not At All	
	Count	Row N %	Count	Row N %	Count	Row N %	Count	Row N %
28. To what extent does your school use currently available technology	17	14.9%	41	36.0%	55	48.2%	1	0.9%
29. Is the behavior of your students on campus better?	8	7.0%	18	15.8%	57	50.0%	31	27.2%
30. To what extent has faculty and staff morale improved on your campus?	6	5.2%	21	18.1%	51	44.0%	38	32.8%

SCHOOL LEALMAN AVE ELEM	ount 66
---------------------------	------------

	Strong	gly Agree	A	gree	Ne	utral	Dis	agree	Strongl	y Disagree
	Count	Row N %	Count	Row N %	Count	Row N %	Count	Row N %	Count	Row N %
1. Teachers set high, appropriate, and achievable goals for each student.	38	57.6%	26	39.4%	2	3.0%	0	0.0%	0	0.0%
2. School personnel sent good example for students at this school.	30	46.2%	31	47.7%	2	3.1%	2	3.1%	0	0.0%
3. An atmosphere of respect, trust, and pride towards adult exists and this school.	14	21.2%	32	48.5%	13	19.7%	5	7.6%	2	3.0%
4. There is open communication among parents/guardians, faculty and administrators.	20	30.3%	24	36.4%	15	22.7%	6	9.1%	1	1.5%
5. Teachers and administrators work well together at this school.	14	21.5%	22	33.8%	17	26.2%	11	16.9%	1	1.5%
6. We have fully implemented Professional Learning Communities.	22	33.8%	22	33.8%	19	29.2%	2	3.1%	0	0.0%
7. This school campus safe.	34	51.5%	27	40.9%	4	6.1%	1	1.5%	0	0.0%
8. This school campuses is kept clean and attractive.	40	60.6%	24	36.4%	1	1.5%	1	1.5%	0	0.0%
9. Schoolwide rules are enforced with fairness by school administrators.	16	24.6%	21	32.3%	12	18.5%	14	21.5%	2	3.1%
10. Principal and assistant principals listen to my concerns.	26	40.6%	22	34.4%	10	15.6%	5	7.8%	1	1.6%
11. Adequate instructional materials are available in the school.	21	32.3%	29	44.6%	9	13.8%	6	9.2%	0	0.0%
12. Quality leadership is provided by the Superintendent.	10	15.6%	19	29.7%	28	43.8%	6	9.4%	1	1.6%
13. Quality leadership is provided by the School Board.	10	15.4%	15	23.1%	31	47.7%	7	10.8%	2	3.1%

		A		В		C	D			F
	Count	Row N %								
14. Teachers in your school?	42	64.6%	19	29.2%	4	6.2%	0	0.0%	0	0.0%
15. Administrative staff in your school?	23	35.4%	23	35.4%	15	23.1%	4	6.2%	0	0.0%
16. Regional office?	11	19.3%	21	36.8%	23	40.4%	1	1.8%	1	1.8%
17. Transportation Department?	8	13.1%	22	36.1%	23	37.7%	5	8.2%	3	4.9%
18. Curriculum and Instruction department?	18	29.5%	29	47.5%	13	21.3%	1	1.6%	0	0.0%
19. Instructional Technology department?	19	31.7%	30	50.0%	10	16.7%	1	1.7%	0	0.0%
20. Personnel department?	17	27.4%	28	45.2%	13	21.0%	1	1.6%	3	4.8%
21. Choice plan?	3	5.4%	14	25.0%	24	42.9%	7	12.5%	8	14.3%
22. Budget department?	4	7.1%	10	17.9%	21	37.5%	9	16.1%	12	21.4%
23. Auditing department?	6	12.5%	13	27.1%	27	56.3%	1	2.1%	1	2.1%
24. MIS department?	8	17.0%	16	34.0%	21	44.7%	2	4.3%	0	0.0%
25. Office of Professional Standards?	13	25.5%	19	37.3%	17	33.3%	2	3.9%	0	0.0%
26. School Board in Pinellas County?	4	6.6%	18	29.5%	28	45.9%	7	11.5%	4	6.6%

	Very Well		1	Well	Unsatis	sfactorily	Very Unsatisfactorily	
	Count	Row N %	Count	Row N %	Count	Row N %	Count	Row N %
27. If you're school was included in year one of the "refresh" how well did the process go at your school?	4	12.5%	25	78.1%	3	9.4%	0	0.0%

	Very Ex	xtensively	Exte	ensively	Som	ewhat	Not At All	
	Count	Row N %	Count	Row N %	Count	Row N %	Count	Row N %
28. To what extent does your school use currently available technology	6	9.2%	36	55.4%	23	35.4%	0	0.0%
29. Is the behavior of your students on campus better?	3	4.9%	21	34.4%	32	52.5%	5	8.2%
30. To what extent has faculty and staff morale improved on your campus?	3	4.9%	16	26.2%	27	44.3%	15	24.6%

SCHOOL	LEALMAN	Count
SCHOOL	INTERMEDIATE	54

	Strong	ly Agree	A	gree	Ne	utral	Dis	agree	Strongl	y Disagree
	Count	Row N %	Count	Row N %	Count	Row N %	Count	Row N %	Count	Row N %
1. Teachers set high, appropriate, and achievable goals for each student.	12	22.2%	33	61.1%	8	14.8%	1	1.9%	0	0.0%
2. School personnel sent good example for students at this school.	11	20.4%	30	55.6%	10	18.5%	3	5.6%	0	0.0%
3. An atmosphere of respect, trust, and pride towards adult exists and this school.	3	5.7%	21	39.6%	6	11.3%	15	28.3%	8	15.1%
4. There is open communication among parents/guardians, faculty and administrators.	7	13.2%	25	47.2%	17	32.1%	4	7.5%	0	0.0%
5. Teachers and administrators work well together at this school.	11	20.4%	28	51.9%	11	20.4%	4	7.4%	0	0.0%
6. We have fully implemented Professional Learning Communities.	9	18.0%	21	42.0%	16	32.0%	4	8.0%	0	0.0%
7. This school campus safe.	9	16.7%	21	38.9%	13	24.1%	8	14.8%	3	5.6%
8. This school campuses is kept clean and attractive.	16	29.6%	28	51.9%	6	11.1%	4	7.4%	0	0.0%
9. Schoolwide rules are enforced with fairness by school administrators.	2	3.7%	21	38.9%	12	22.2%	12	22.2%	7	13.0%
10. Principal and assistant principals listen to my concerns.	19	35.8%	24	45.3%	6	11.3%	1	1.9%	3	5.7%
11. Adequate instructional materials are available in the school.	19	37.3%	25	49.0%	6	11.8%	1	2.0%	0	0.0%
12. Quality leadership is provided by the Superintendent.	0	0.0%	6	11.8%	25	49.0%	11	21.6%	9	17.6%
13. Quality leadership is provided by the School Board.	0	0.0%	9	17.6%	29	56.9%	8	15.7%	5	9.8%

		A .		R		C		D		F
	Count	Row N %								
14. Teachers in your school?	19	36.5%	27	51.9%	6	11.5%	0	0.0%	0	0.0%
15. Administrative staff in your school?	16	30.8%	26	50.0%	5	9.6%	4	7.7%	1	1.9%
16. Regional office?	5	10.4%	11	22.9%	29	60.4%	2	4.2%	1	2.1%
17. Transportation Department?	4	8.0%	24	48.0%	21	42.0%	0	0.0%	1	2.0%
18. Curriculum and Instruction department?	9	18.0%	26	52.0%	13	26.0%	2	4.0%	0	0.0%
19. Instructional Technology department?	12	23.5%	24	47.1%	15	29.4%	0	0.0%	0	0.0%
20. Personnel department?	10	19.6%	24	47.1%	16	31.4%	1	2.0%	0	0.0%
21. Choice plan?	2	3.9%	7	13.7%	23	45.1%	13	25.5%	6	11.8%
22. Budget department?	1	2.1%	11	23.4%	20	42.6%	10	21.3%	5	10.6%
23. Auditing department?	2	4.3%	14	30.4%	25	54.3%	4	8.7%	1	2.2%
24. MIS department?	4	9.3%	14	32.6%	24	55.8%	0	0.0%	1	2.3%
25. Office of Professional Standards?	4	8.2%	18	36.7%	21	42.9%	2	4.1%	4	8.2%
26. School Board in Pinellas County?	1	2.0%	16	32.7%	22	44.9%	8	16.3%	2	4.1%

	Very Well		Well		Unsatisfactorily		Very Unsatisfactorily	
	Count	Row N %	Count	Row N %	Count	Row N %	Count	Row N %
27. If you're school was included in year one of the "refresh" how well did the process go at your school?	2	6.3%	28	87.5%	2	6.3%	0	0.0%

	Very Ex	ktensively	Extensively		Somewhat		Not At All	
	Count	Row N %	Count	Row N %	Count	Row N %	Count	Row N %
28. To what extent does your school use currently available technology	17	33.3%	23	45.1%	11	21.6%	0	0.0%
29. Is the behavior of your students on campus better?	1	2.0%	8	16.0%	21	42.0%	20	40.0%
30. To what extent has faculty and staff morale improved on your campus?	1	2.0%	6	12.0%	25	50.0%	18	36.0%

SCHOOL MADEIRA BCH ELEM Count 49

	Strong	ly Agree	A	gree	Ne	utral	Dis	agree	Strongl	y Disagree
	Count	Row N %	Count	Row N %	Count	Row N %	Count	Row N %	Count	Row N %
1. Teachers set high, appropriate, and achievable goals for each student.	30	62.5%	14	29.2%	4	8.3%	0	0.0%	0	0.0%
2. School personnel sent good example for students at this school.	28	58.3%	14	29.2%	3	6.3%	3	6.3%	0	0.0%
3. An atmosphere of respect, trust, and pride towards adult exists and this school.	23	46.9%	12	24.5%	9	18.4%	4	8.2%	1	2.0%
4. There is open communication among parents/guardians, faculty and administrators.	20	42.6%	16	34.0%	2	4.3%	7	14.9%	2	4.3%
5. Teachers and administrators work well together at this school.	20	40.8%	12	24.5%	8	16.3%	8	16.3%	1	2.0%
6. We have fully implemented Professional Learning Communities.	24	52.2%	15	32.6%	4	8.7%	3	6.5%	0	0.0%
7. This school campus safe.	34	69.4%	13	26.5%	2	4.1%	0	0.0%	0	0.0%
8. This school campuses is kept clean and attractive.	29	59.2%	15	30.6%	4	8.2%	1	2.0%	0	0.0%
9. Schoolwide rules are enforced with fairness by school administrators.	27	56.3%	11	22.9%	2	4.2%	5	10.4%	3	6.3%
10. Principal and assistant principals listen to my concerns.	30	61.2%	9	18.4%	3	6.1%	5	10.2%	2	4.1%
11. Adequate instructional materials are available in the school.	23	48.9%	17	36.2%	5	10.6%	2	4.3%	0	0.0%
12. Quality leadership is provided by the Superintendent.	11	23.4%	11	23.4%	9	19.1%	10	21.3%	6	12.8%
13. Quality leadership is provided by the School Board.	5	10.9%	15	32.6%	15	32.6%	7	15.2%	4	8.7%

		A		В		C		D	F	
	Count	Row N %								
14. Teachers in your school?	37	77.1%	7	14.6%	4	8.3%	0	0.0%	0	0.0%
15. Administrative staff in your school?	30	61.2%	8	16.3%	3	6.1%	4	8.2%	4	8.2%
16. Regional office?	10	22.7%	22	50.0%	12	27.3%	0	0.0%	0	0.0%
17. Transportation Department?	6	12.5%	22	45.8%	16	33.3%	2	4.2%	2	4.2%
18. Curriculum and Instruction department?	16	34.8%	20	43.5%	10	21.7%	0	0.0%	0	0.0%
19. Instructional Technology department?	9	20.0%	19	42.2%	15	33.3%	1	2.2%	1	2.2%
20. Personnel department?	14	29.8%	22	46.8%	10	21.3%	1	2.1%	0	0.0%
21. Choice plan?	3	6.5%	17	37.0%	18	39.1%	4	8.7%	4	8.7%
22. Budget department?	2	4.3%	8	17.4%	23	50.0%	8	17.4%	5	10.9%
23. Auditing department?	3	7.0%	12	27.9%	24	55.8%	2	4.7%	2	4.7%
24. MIS department?	3	7.5%	9	22.5%	26	65.0%	2	5.0%	0	0.0%
25. Office of Professional Standards?	7	15.2%	15	32.6%	19	41.3%	5	10.9%	0	0.0%
26. School Board in Pinellas County?	1	2.2%	18	39.1%	16	34.8%	8	17.4%	3	6.5%

	Very	Well	7	Vell	Unsatis	sfactorily	Very Unsatisfactoril	
	Count	Row N %	Count	Row N %	Count	Row N %	Count	Row N %
27. If you're school was included in year one of the "refresh" how well did the process go at your school?	4	18.2%	12	54.5%	5	22.7%	1	4.5%

	Very Extensively		Extensively		Somewhat		Not At All	
	Count	Row N %	Count	Row N %	Count	Row N %	Count	Row N %
28. To what extent does your school use currently available technology	3	6.8%	20	45.5%	21	47.7%	0	0.0%
29. Is the behavior of your students on campus better?	3	7.5%	18	45.0%	19	47.5%	0	0.0%
30. To what extent has faculty and staff morale improved on your campus?	3	6.8%	16	36.4%	18	40.9%	7	15.9%

SCHOOL MIDDLE 64

	Strong	ly Agree	A	gree	Ne	utral	Dis	agree	Strongl	y Disagree
	Count	Row N %	Count	Row N %	Count	Row N %	Count	Row N %	Count	Row N %
1. Teachers set high, appropriate, and achievable goals for each student.	26	40.6%	28	43.8%	7	10.9%	3	4.7%	0	0.0%
2. School personnel sent good example for students at this school.	17	27.0%	39	61.9%	4	6.3%	3	4.8%	0	0.0%
3. An atmosphere of respect, trust, and pride towards adult exists and this school.	8	12.7%	31	49.2%	10	15.9%	11	17.5%	3	4.8%
4. There is open communication among parents/guardians, faculty and administrators.	7	10.9%	30	46.9%	17	26.6%	8	12.5%	2	3.1%
5. Teachers and administrators work well together at this school.	6	9.7%	34	54.8%	8	12.9%	9	14.5%	5	8.1%
6. We have fully implemented Professional Learning Communities.	8	12.7%	36	57.1%	12	19.0%	6	9.5%	1	1.6%
7. This school campus safe.	12	18.8%	41	64.1%	6	9.4%	3	4.7%	2	3.1%
8. This school campuses is kept clean and attractive.	37	57.8%	22	34.4%	2	3.1%	3	4.7%	0	0.0%
9. Schoolwide rules are enforced with fairness by school administrators.	6	9.4%	22	34.4%	16	25.0%	16	25.0%	4	6.3%
10. Principal and assistant principals listen to my concerns.	11	17.2%	33	51.6%	11	17.2%	4	6.3%	5	7.8%
11. Adequate instructional materials are available in the school.	11	17.2%	37	57.8%	7	10.9%	7	10.9%	2	3.1%
12. Quality leadership is provided by the Superintendent.	1	1.6%	8	12.7%	21	33.3%	20	31.7%	13	20.6%
13. Quality leadership is provided by the School Board.	0	0.0%	9	14.1%	32	50.0%	14	21.9%	9	14.1%

		A		В		C		D		F
	Count	Row N %								
14. Teachers in your school?	29	45.3%	30	46.9%	5	7.8%	0	0.0%	0	0.0%
15. Administrative staff in your school?	13	20.6%	30	47.6%	12	19.0%	6	9.5%	2	3.2%
16. Regional office?	5	8.9%	17	30.4%	32	57.1%	2	3.6%	0	0.0%
17. Transportation Department?	4	6.9%	25	43.1%	21	36.2%	7	12.1%	1	1.7%
18. Curriculum and Instruction department?	9	15.3%	23	39.0%	27	45.8%	0	0.0%	0	0.0%
19. Instructional Technology department?	7	12.1%	17	29.3%	26	44.8%	6	10.3%	2	3.4%
20. Personnel department?	8	14.0%	24	42.1%	22	38.6%	1	1.8%	2	3.5%
21. Choice plan?	3	5.3%	10	17.5%	22	38.6%	11	19.3%	11	19.3%
22. Budget department?	0	0.0%	6	10.3%	22	37.9%	17	29.3%	13	22.4%
23. Auditing department?	3	5.5%	9	16.4%	36	65.5%	6	10.9%	1	1.8%
24. MIS department?	2	3.7%	15	27.8%	32	59.3%	3	5.6%	2	3.7%
25. Office of Professional Standards?	4	6.9%	19	32.8%	35	60.3%	0	0.0%	0	0.0%
26. School Board in Pinellas County?	2	3.3%	12	19.7%	22	36.1%	14	23.0%	11	18.0%

	Very Well		Well		Unsatisfactorily		Very Unsatisfactori	
	Count	Row N %	Count	Row N %	Count	Row N %	Count	Row N %
27. If you're school was included in year one of the "refresh" how well did the process go at	Q	15.4%	35	67.3%	Q	15.4%	1	1.9%
your school?	0	13.4 /0		07.370	О	13.470	1	1.9/0

	Very Extensively		Extensively		Somewhat		Not At All	
	Count	Row N %	Count	Row N %	Count	Row N %	Count	Row N %
28. To what extent does your school use currently available technology	12	20.0%	23	38.3%	24	40.0%	1	1.7%
29. Is the behavior of your students on campus better?	0	0.0%	9	14.8%	39	63.9%	13	21.3%
30. To what extent has faculty and staff morale improved on your campus?	0	0.0%	7	12.1%	24	41.4%	27	46.6%

SCHOOL	MAXIMO ELEM	Count 60

	Strong	ly Agree	A	gree	Ne	utral	Dis	agree	Strongl	ly Disagree
	Count	Row N %	Count	Row N %	Count	Row N %	Count	Row N %	Count	Row N %
1. Teachers set high, appropriate, and achievable goals for each student.	27	45.8%	20	33.9%	11	18.6%	1	1.7%	0	0.0%
2. School personnel sent good example for students at this school.	12	21.1%	28	49.1%	14	24.6%	2	3.5%	1	1.8%
3. An atmosphere of respect, trust, and pride towards adult exists and this school.	7	11.9%	18	30.5%	21	35.6%	7	11.9%	6	10.2%
4. There is open communication among parents/guardians, faculty and administrators.	9	15.5%	32	55.2%	12	20.7%	2	3.4%	3	5.2%
5. Teachers and administrators work well together at this school.	10	17.5%	35	61.4%	8	14.0%	2	3.5%	2	3.5%
6. We have fully implemented Professional Learning Communities.	10	17.5%	29	50.9%	11	19.3%	7	12.3%	0	0.0%
7. This school campus safe.	8	13.6%	29	49.2%	12	20.3%	9	15.3%	1	1.7%
8. This school campuses is kept clean and attractive.	10	16.7%	28	46.7%	12	20.0%	9	15.0%	1	1.7%
9. Schoolwide rules are enforced with fairness by school administrators.	13	22.4%	28	48.3%	13	22.4%	4	6.9%	0	0.0%
10. Principal and assistant principals listen to my concerns.	27	46.6%	21	36.2%	8	13.8%	1	1.7%	1	1.7%
11. Adequate instructional materials are available in the school.	17	30.4%	25	44.6%	10	17.9%	4	7.1%	0	0.0%
12. Quality leadership is provided by the Superintendent.	5	8.6%	8	13.8%	21	36.2%	11	19.0%	13	22.4%
13. Quality leadership is provided by the School Board.	5	8.8%	12	21.1%	23	40.4%	13	22.8%	4	7.0%

		A	I	D		G				
		A		В		C		D		F .
	Count	Row N %	Count	Row N %	Count	Row N %	Count	Row N %	Count	Row N %
14. Teachers in your school?	24	40.0%	20	33.3%	16	26.7%	0	0.0%	0	0.0%
15. Administrative staff in your school?	22	36.7%	24	40.0%	11	18.3%	2	3.3%	1	1.7%
16. Regional office?	10	18.5%	16	29.6%	23	42.6%	4	7.4%	1	1.9%
17. Transportation Department?	8	14.8%	18	33.3%	22	40.7%	6	11.1%	0	0.0%
18. Curriculum and Instruction department?	14	26.4%	19	35.8%	19	35.8%	0	0.0%	1	1.9%
19. Instructional Technology department?	9	16.7%	13	24.1%	22	40.7%	7	13.0%	3	5.6%
20. Personnel department?	13	25.0%	20	38.5%	16	30.8%	3	5.8%	0	0.0%
21. Choice plan?	3	5.8%	6	11.5%	27	51.9%	9	17.3%	7	13.5%
22. Budget department?	1	2.1%	7	14.6%	18	37.5%	8	16.7%	14	29.2%
23. Auditing department?	5	11.1%	8	17.8%	29	64.4%	2	4.4%	1	2.2%
24. MIS department?	5	11.9%	6	14.3%	27	64.3%	2	4.8%	2	4.8%
25. Office of Professional Standards?	9	19.1%	11	23.4%	27	57.4%	0	0.0%	0	0.0%
26. School Board in Pinellas County?	2	3.8%	13	25.0%	26	50.0%	8	15.4%	3	5.8%

	Very Well		Well		Unsatisfactorily		Very Unsatisfactoril	
	Count	Row N %	Count	Row N %	Count	Row N %	Count	Row N %
27. If you're school was included in year one of the "refresh" how well did the process go at	1	2.3%	21	48.8%	13	30.2%	8	18.6%
your school?								

	Very Extensively		Extensively		Somewhat		Not	At All
	Count	Row N %	Count	Row N %	Count	Row N %	Count	Row N %
28. To what extent does your school use currently available technology	16	32.0%	19	38.0%	15	30.0%	0	0.0%
29. Is the behavior of your students on campus better?	6	11.5%	12	23.1%	22	42.3%	12	23.1%
30. To what extent has faculty and staff morale improved on your campus?	0	0.0%	14	27.5%	17	33.3%	20	39.2%

COHOOI	MCMULLEN BOOTH	Count
SCHOOL	ELEM	70

	Strong	ly Agree	A	gree	Ne	utral	Dis	agree	Strongl	y Disagree
	Count	Row N %	Count	Row N %	Count	Row N %	Count	Row N %	Count	Row N %
1. Teachers set high, appropriate, and achievable goals for each student.	52	76.5%	14	20.6%	2	2.9%	0	0.0%	0	0.0%
2. School personnel sent good example for students at this school.	40	57.1%	28	40.0%	2	2.9%	0	0.0%	0	0.0%
3. An atmosphere of respect, trust, and pride towards adult exists and this school.	35	50.7%	29	42.0%	4	5.8%	1	1.4%	0	0.0%
4. There is open communication among parents/guardians, faculty and administrators.	27	38.6%	40	57.1%	3	4.3%	0	0.0%	0	0.0%
5. Teachers and administrators work well together at this school.	36	52.9%	26	38.2%	6	8.8%	0	0.0%	0	0.0%
6. We have fully implemented Professional Learning Communities.	37	57.8%	23	35.9%	4	6.3%	0	0.0%	0	0.0%
7. This school campus safe.	55	78.6%	12	17.1%	3	4.3%	0	0.0%	0	0.0%
8. This school campuses is kept clean and attractive.	64	91.4%	5	7.1%	1	1.4%	0	0.0%	0	0.0%
9. Schoolwide rules are enforced with fairness by school administrators.	36	51.4%	32	45.7%	2	2.9%	0	0.0%	0	0.0%
10. Principal and assistant principals listen to my concerns.	46	67.6%	19	27.9%	2	2.9%	1	1.5%	0	0.0%
11. Adequate instructional materials are available in the school.	37	55.2%	23	34.3%	4	6.0%	3	4.5%	0	0.0%
12. Quality leadership is provided by the Superintendent.	5	7.5%	16	23.9%	27	40.3%	13	19.4%	6	9.0%
13. Quality leadership is provided by the School Board.	5	7.5%	18	26.9%	32	47.8%	9	13.4%	3	4.5%

		A		В		C		D		F
	Count	Row N %								
14. Teachers in your school?	55	80.9%	11	16.2%	2	2.9%	0	0.0%	0	0.0%
15. Administrative staff in your school?	56	80.0%	12	17.1%	2	2.9%	0	0.0%	0	0.0%
16. Regional office?	10	17.5%	31	54.4%	16	28.1%	0	0.0%	0	0.0%
17. Transportation Department?	11	18.0%	24	39.3%	16	26.2%	9	14.8%	1	1.6%
18. Curriculum and Instruction department?	18	29.5%	30	49.2%	9	14.8%	4	6.6%	0	0.0%
19. Instructional Technology department?	6	10.0%	26	43.3%	20	33.3%	6	10.0%	2	3.3%
20. Personnel department?	20	33.3%	29	48.3%	11	18.3%	0	0.0%	0	0.0%
21. Choice plan?	1	1.6%	7	11.3%	25	40.3%	21	33.9%	8	12.9%
22. Budget department?	2	3.6%	17	30.9%	22	40.0%	10	18.2%	4	7.3%
23. Auditing department?	5	10.2%	21	42.9%	19	38.8%	2	4.1%	2	4.1%
24. MIS department?	5	11.9%	19	45.2%	14	33.3%	4	9.5%	0	0.0%
25. Office of Professional Standards?	9	19.6%	23	50.0%	13	28.3%	1	2.2%	0	0.0%
26. School Board in Pinellas County?	8	13.1%	23	37.7%	20	32.8%	8	13.1%	2	3.3%

	Very	Well	Well		Unsatisfactorily		Very Unsatisfactori	
	Count	Row N %	Count	Row N %	Count	Row N %	Count	Row N %
27. If you're school was included in year one of the "refresh" how well did the process go at	9	17.3%	34	65.4%	9	17.3%	0	0.0%
your school?		17.570		05.170		17.070		0.070

	Very Extensively		Exte	ensively	Som	ewhat	Not At All	
	Count	Row N %	Count	Row N %	Count	Row N %	Count	Row N %
28. To what extent does your school use currently available technology	19	29.2%	35	53.8%	11	16.9%	0	0.0%
29. Is the behavior of your students on campus better?	4	6.6%	27	44.3%	28	45.9%	2	3.3%
30. To what extent has faculty and staff morale improved on your campus?	4	6.8%	17	28.8%	22	37.3%	16	27.1%

CCHOOL	MEADOWLAWN	Count
SCHOOL	MIDDLE	69

	Strong	ly Agree	A	gree	Ne	utral	Dis	agree	Strongl	ly Disagree
	Count	Row N %	Count	Row N %	Count	Row N %	Count	Row N %	Count	Row N %
1. Teachers set high, appropriate, and achievable goals for each student.	24	38.1%	30	47.6%	7	11.1%	2	3.2%	0	0.0%
2. School personnel sent good example for students at this school.	19	28.4%	37	55.2%	8	11.9%	3	4.5%	0	0.0%
3. An atmosphere of respect, trust, and pride towards adult exists and this school.	9	13.4%	22	32.8%	13	19.4%	18	26.9%	5	7.5%
4. There is open communication among parents/guardians, faculty and administrators.	12	18.2%	20	30.3%	23	34.8%	8	12.1%	3	4.5%
5. Teachers and administrators work well together at this school.	8	11.9%	23	34.3%	20	29.9%	12	17.9%	4	6.0%
6. We have fully implemented Professional Learning Communities.	9	14.1%	28	43.8%	14	21.9%	9	14.1%	4	6.3%
7. This school campus safe.	9	13.2%	31	45.6%	18	26.5%	10	14.7%	0	0.0%
8. This school campuses is kept clean and attractive.	21	30.9%	32	47.1%	6	8.8%	9	13.2%	0	0.0%
9. Schoolwide rules are enforced with fairness by school administrators.	6	9.0%	21	31.3%	19	28.4%	16	23.9%	5	7.5%
10. Principal and assistant principals listen to my concerns.	10	14.9%	31	46.3%	9	13.4%	12	17.9%	5	7.5%
11. Adequate instructional materials are available in the school.	18	28.1%	27	42.2%	13	20.3%	4	6.3%	2	3.1%
12. Quality leadership is provided by the Superintendent.	3	4.5%	4	6.0%	13	19.4%	25	37.3%	22	32.8%
13. Quality leadership is provided by the School Board.	3	4.5%	10	14.9%	23	34.3%	18	26.9%	13	19.4%

				n		0		D		то
		A		В		U		D		r
	Count	Row N %								
14. Teachers in your school?	26	38.2%	33	48.5%	7	10.3%	2	2.9%	0	0.0%
15. Administrative staff in your school?	7	10.6%	28	42.4%	19	28.8%	7	10.6%	5	7.6%
16. Regional office?	4	6.3%	13	20.6%	32	50.8%	11	17.5%	3	4.8%
17. Transportation Department?	3	5.0%	21	35.0%	27	45.0%	5	8.3%	4	6.7%
18. Curriculum and Instruction department?	5	8.6%	24	41.4%	19	32.8%	8	13.8%	2	3.4%
19. Instructional Technology department?	2	3.3%	22	36.7%	17	28.3%	17	28.3%	2	3.3%
20. Personnel department?	6	9.8%	32	52.5%	17	27.9%	4	6.6%	2	3.3%
21. Choice plan?	2	3.3%	8	13.3%	26	43.3%	12	20.0%	12	20.0%
22. Budget department?	1	1.8%	6	10.5%	22	38.6%	14	24.6%	14	24.6%
23. Auditing department?	4	7.7%	9	17.3%	29	55.8%	6	11.5%	4	7.7%
24. MIS department?	1	2.2%	7	15.6%	30	66.7%	6	13.3%	1	2.2%
25. Office of Professional Standards?	2	3.6%	15	26.8%	28	50.0%	8	14.3%	3	5.4%
26. School Board in Pinellas County?	1	1.6%	11	17.7%	27	43.5%	11	17.7%	12	19.4%

	Very	Well	Well		Unsatisfactorily		Very Unsatisfactori	
	Count	Row N %	Count	Row N %	Count	Row N %	Count	Row N %
27. If you're school was included in year one of the "refresh" how well did the process go at	a	17.6%	33	64.7%	o	17.6%	0	0.0%
your school?		17.070	33	04.7 /0		17.070	U	0.070

	Very Extensively		Exte	ensively	Som	ewhat	Not At All	
	Count	Row N %	Count	Row N %	Count	Row N %	Count	Row N %
28. To what extent does your school use currently available technology	5	8.1%	34	54.8%	23	37.1%	0	0.0%
29. Is the behavior of your students on campus better?	2	3.2%	13	21.0%	27	43.5%	20	32.3%
30. To what extent has faculty and staff morale improved on your campus?	0	0.0%	6	9.4%	28	43.8%	30	46.9%

SCHOOL MELROSE ELEM Count 40

	Strong	ly Agree	A	gree	Ne	utral	Dis	agree	Strongl	y Disagree
	Count	Row N %	Count	Row N %	Count	Row N %	Count	Row N %	Count	Row N %
1. Teachers set high, appropriate, and achievable goals for each student.	10	25.0%	24	60.0%	5	12.5%	0	0.0%	1	2.5%
2. School personnel sent good example for students at this school.	6	15.0%	23	57.5%	7	17.5%	2	5.0%	2	5.0%
3. An atmosphere of respect, trust, and pride towards adult exists and this school.	1	2.5%	11	27.5%	11	27.5%	13	32.5%	4	10.0%
4. There is open communication among parents/guardians, faculty and administrators.	1	2.5%	18	45.0%	13	32.5%	8	20.0%	0	0.0%
5. Teachers and administrators work well together at this school.	4	10.3%	21	53.8%	7	17.9%	6	15.4%	1	2.6%
6. We have fully implemented Professional Learning Communities.	6	15.4%	19	48.7%	7	17.9%	4	10.3%	3	7.7%
7. This school campus safe.	5	12.8%	20	51.3%	7	17.9%	3	7.7%	4	10.3%
8. This school campuses is kept clean and attractive.	9	22.5%	20	50.0%	7	17.5%	3	7.5%	1	2.5%
9. Schoolwide rules are enforced with fairness by school administrators.	3	7.7%	9	23.1%	9	23.1%	10	25.6%	8	20.5%
10. Principal and assistant principals listen to my concerns.	11	27.5%	13	32.5%	9	22.5%	5	12.5%	2	5.0%
11. Adequate instructional materials are available in the school.	17	42.5%	13	32.5%	6	15.0%	1	2.5%	3	7.5%
12. Quality leadership is provided by the Superintendent.	1	2.5%	7	17.5%	16	40.0%	12	30.0%	4	10.0%
13. Quality leadership is provided by the School Board.	1	2.5%	9	22.5%	17	42.5%	9	22.5%	4	10.0%

		A	I	D	C					
		A		В		C		D		F .
	Count	Row N %	Count	Row N %	Count	Row N %	Count	Row N %	Count	Row N %
14. Teachers in your school?	15	37.5%	20	50.0%	2	5.0%	2	5.0%	1	2.5%
15. Administrative staff in your school?	7	17.5%	19	47.5%	6	15.0%	7	17.5%	1	2.5%
16. Regional office?	0	0.0%	17	44.7%	17	44.7%	3	7.9%	1	2.6%
17. Transportation Department?	4	10.3%	16	41.0%	14	35.9%	4	10.3%	1	2.6%
18. Curriculum and Instruction department?	3	7.5%	21	52.5%	14	35.0%	2	5.0%	0	0.0%
19. Instructional Technology department?	5	12.5%	22	55.0%	8	20.0%	4	10.0%	1	2.5%
20. Personnel department?	7	18.9%	15	40.5%	10	27.0%	4	10.8%	1	2.7%
21. Choice plan?	2	5.3%	11	28.9%	10	26.3%	8	21.1%	7	18.4%
22. Budget department?	1	2.6%	7	18.4%	8	21.1%	9	23.7%	13	34.2%
23. Auditing department?	1	2.6%	13	34.2%	18	47.4%	1	2.6%	5	13.2%
24. MIS department?	2	6.5%	11	35.5%	16	51.6%	1	3.2%	1	3.2%
25. Office of Professional Standards?	3	7.7%	18	46.2%	17	43.6%	1	2.6%	0	0.0%
26. School Board in Pinellas County?	1	2.5%	14	35.0%	16	40.0%	8	20.0%	1	2.5%

	Very	Well	Well		l Unsatisfactorily		Very Unsatisfactoril	
	Count	Row N %	Count	Row N %	Count	Row N %	Count	Row N %
27. If you're school was included in year one of the "refresh" how well did the process go at	5	14.3%	27	77.1%	3	8.6%	0	0.0%
your school?		14.3 /0	27	77.170	J	0.070	U	0.078

	Very Ex	tensively	Extensively		Somewhat		Not At All	
	Count	Row N %	Count	Row N %	Count	Row N %	Count	Row N %
28. To what extent does your school use currently available technology	4	10.3%	24	61.5%	11	28.2%	0	0.0%
29. Is the behavior of your students on campus better?	1	2.6%	7	18.4%	17	44.7%	13	34.2%
30. To what extent has faculty and staff morale improved on your campus?	1	2.8%	7	19.4%	19	52.8%	9	25.0%

TOOLIOS	MILDRED HELMS	Count
SCHOOL	ELEM	48

	Strong	ly Agree	A	gree	Ne	utral	Dis	sagree	Strongl	y Disagree
	Count	Row N %	Count	Row N %	Count	Row N %	Count	Row N %	Count	Row N %
1. Teachers set high, appropriate, and achievable goals for each student.	40	83.3%	8	16.7%	0	0.0%	0	0.0%	0	0.0%
2. School personnel sent good example for students at this school.	36	75.0%	10	20.8%	2	4.2%	0	0.0%	0	0.0%
3. An atmosphere of respect, trust, and pride towards adult exists and this school.	30	62.5%	16	33.3%	1	2.1%	0	0.0%	1	2.1%
4. There is open communication among parents/guardians, faculty and administrators.	24	50.0%	20	41.7%	2	4.2%	1	2.1%	1	2.1%
5. Teachers and administrators work well together at this school.	29	61.7%	14	29.8%	1	2.1%	2	4.3%	1	2.1%
6. We have fully implemented Professional Learning Communities.	27	56.3%	21	43.8%	0	0.0%	0	0.0%	0	0.0%
7. This school campus safe.	31	64.6%	16	33.3%	0	0.0%	1	2.1%	0	0.0%
8. This school campuses is kept clean and attractive.	26	54.2%	19	39.6%	3	6.3%	0	0.0%	0	0.0%
9. Schoolwide rules are enforced with fairness by school administrators.	16	34.0%	24	51.1%	4	8.5%	2	4.3%	1	2.1%
10. Principal and assistant principals listen to my concerns.	34	70.8%	9	18.8%	1	2.1%	3	6.3%	1	2.1%
11. Adequate instructional materials are available in the school.	27	56.3%	10	20.8%	4	8.3%	7	14.6%	0	0.0%
12. Quality leadership is provided by the Superintendent.	3	6.3%	5	10.4%	12	25.0%	10	20.8%	18	37.5%
13. Quality leadership is provided by the School Board.	3	6.3%	9	18.8%	17	35.4%	12	25.0%	7	14.6%

		A		В		C		D		F
	Count	Row N %								
14. Teachers in your school?	41	85.4%	7	14.6%	0	0.0%	0	0.0%	0	0.0%
15. Administrative staff in your school?	36	75.0%	10	20.8%	0	0.0%	1	2.1%	1	2.1%
16. Regional office?	9	19.1%	21	44.7%	14	29.8%	2	4.3%	1	2.1%
17. Transportation Department?	12	25.0%	21	43.8%	12	25.0%	3	6.3%	0	0.0%
18. Curriculum and Instruction department?	10	20.8%	24	50.0%	9	18.8%	5	10.4%	0	0.0%
19. Instructional Technology department?	22	45.8%	21	43.8%	5	10.4%	0	0.0%	0	0.0%
20. Personnel department?	13	27.1%	26	54.2%	8	16.7%	1	2.1%	0	0.0%
21. Choice plan?	2	4.2%	8	16.7%	16	33.3%	12	25.0%	10	20.8%
22. Budget department?	1	2.1%	9	18.8%	19	39.6%	6	12.5%	13	27.1%
23. Auditing department?	5	10.6%	9	19.1%	26	55.3%	6	12.8%	1	2.1%
24. MIS department?	3	6.4%	17	36.2%	23	48.9%	3	6.4%	1	2.1%
25. Office of Professional Standards?	7	15.6%	18	40.0%	16	35.6%	1	2.2%	3	6.7%
26. School Board in Pinellas County?	2	4.2%	16	33.3%	17	35.4%	9	18.8%	4	8.3%

	Very	w Well	l Well		Well Unsatisfactorily		Very Unsatisfactori	
	Count	Row N %	Count	Row N %	Count	Row N %	Count	Row N %
27. If you're school was included in year one of the "refresh" how well did the process go at your school?	25	58.1%	17	39.5%	1	2.3%	0	0.0%

	Very Ex	xtensively	Exte	ensively	Som	ewhat	Not At All	
	Count	Row N %	Count	Row N %	Count	Row N %	Count	Row N %
28. To what extent does your school use currently available technology	17	37.0%	27	58.7%	2	4.3%	0	0.0%
29. Is the behavior of your students on campus better?	3	6.8%	18	40.9%	19	43.2%	4	9.1%
30. To what extent has faculty and staff morale improved on your campus?	7	15.9%	22	50.0%	12	27.3%	3	6.8%

|--|

	Strong	ly Agree	A	gree	Ne	utral	Dis	agree	Strongl	y Disagree
	Count	Row N %	Count	Row N %	Count	Row N %	Count	Row N %	Count	Row N %
1. Teachers set high, appropriate, and achievable goals for each student.	12	54.5%	10	45.5%	0	0.0%	0	0.0%	0	0.0%
2. School personnel sent good example for students at this school.	12	54.5%	9	40.9%	0	0.0%	1	4.5%	0	0.0%
3. An atmosphere of respect, trust, and pride towards adult exists and this school.	11	52.4%	8	38.1%	1	4.8%	1	4.8%	0	0.0%
4. There is open communication among parents/guardians, faculty and administrators.	8	36.4%	10	45.5%	3	13.6%	1	4.5%	0	0.0%
5. Teachers and administrators work well together at this school.	7	31.8%	12	54.5%	0	0.0%	3	13.6%	0	0.0%
6. We have fully implemented Professional Learning Communities.	7	33.3%	11	52.4%	3	14.3%	0	0.0%	0	0.0%
7. This school campus safe.	6	27.3%	13	59.1%	2	9.1%	1	4.5%	0	0.0%
8. This school campuses is kept clean and attractive.	10	45.5%	10	45.5%	2	9.1%	0	0.0%	0	0.0%
9. Schoolwide rules are enforced with fairness by school administrators.	13	59.1%	7	31.8%	0	0.0%	2	9.1%	0	0.0%
10. Principal and assistant principals listen to my concerns.	14	63.6%	6	27.3%	0	0.0%	2	9.1%	0	0.0%
11. Adequate instructional materials are available in the school.	16	72.7%	6	27.3%	0	0.0%	0	0.0%	0	0.0%
12. Quality leadership is provided by the Superintendent.	3	14.3%	5	23.8%	7	33.3%	6	28.6%	0	0.0%
13. Quality leadership is provided by the School Board.	1	4.8%	10	47.6%	8	38.1%	2	9.5%	0	0.0%

				~		~		_		
		A		В		C		D		F'
	Count	Row N %								
14. Teachers in your school?	11	50.0%	11	50.0%	0	0.0%	0	0.0%	0	0.0%
15. Administrative staff in your school?	12	60.0%	5	25.0%	2	10.0%	1	5.0%	0	0.0%
16. Regional office?	5	29.4%	6	35.3%	6	35.3%	0	0.0%	0	0.0%
17. Transportation Department?	3	30.0%	4	40.0%	3	30.0%	0	0.0%	0	0.0%
18. Curriculum and Instruction department?	11	55.0%	8	40.0%	1	5.0%	0	0.0%	0	0.0%
19. Instructional Technology department?	10	52.6%	6	31.6%	3	15.8%	0	0.0%	0	0.0%
20. Personnel department?	9	50.0%	7	38.9%	2	11.1%	0	0.0%	0	0.0%
21. Choice plan?	1	8.3%	2	16.7%	6	50.0%	1	8.3%	2	16.7%
22. Budget department?	2	12.5%	6	37.5%	5	31.3%	2	12.5%	1	6.3%
23. Auditing department?	2	14.3%	6	42.9%	6	42.9%	0	0.0%	0	0.0%
24. MIS department?	4	26.7%	5	33.3%	5	33.3%	1	6.7%	0	0.0%
25. Office of Professional Standards?	3	18.8%	4	25.0%	9	56.3%	0	0.0%	0	0.0%
26. School Board in Pinellas County?	2	9.1%	8	36.4%	10	45.5%	2	9.1%	0	0.0%

	Very	Very Well Well		ery Well Unsatisfactorily			factorily	orily Very Unsatisfactoril		
	Count	Row N %	Count	Row N %	Count	Row N %	Count	Row N %		
27. If you're school was included in year one of the "refresh" how well did the process go at your school?	3	25.0%	8	66.7%	0	0.0%	1	8.3%		

	Very Ex	tensively	Extensively		Somewhat		Not .	At All
	Count	Row N %	Count	Row N %	Count	Row N %	Count	Row N %
28. To what extent does your school use currently available technology	8	36.4%	14	63.6%	0	0.0%	0	0.0%
29. Is the behavior of your students on campus better?	2	10.5%	13	68.4%	3	15.8%	1	5.3%
30. To what extent has faculty and staff morale improved on your campus?	1	5.3%	11	57.9%	4	21.1%	3	15.8%

61	SCHOOL MT VERNON ELEM	Count 61
----	-----------------------	-------------

	Strong	ly Agree	A	gree	Ne	utral	Dis	agree	Strongl	y Disagree
	Count	Row N %	Count	Row N %	Count	Row N %	Count	Row N %	Count	Row N %
1. Teachers set high, appropriate, and achievable goals for each student.	35	57.4%	23	37.7%	2	3.3%	1	1.6%	0	0.0%
2. School personnel sent good example for students at this school.	30	49.2%	29	47.5%	2	3.3%	0	0.0%	0	0.0%
3. An atmosphere of respect, trust, and pride towards adult exists and this school.	22	36.1%	29	47.5%	9	14.8%	1	1.6%	0	0.0%
4. There is open communication among parents/guardians, faculty and administrators.	24	39.3%	32	52.5%	4	6.6%	1	1.6%	0	0.0%
5. Teachers and administrators work well together at this school.	25	41.0%	28	45.9%	7	11.5%	1	1.6%	0	0.0%
6. We have fully implemented Professional Learning Communities.	31	51.7%	24	40.0%	3	5.0%	2	3.3%	0	0.0%
7. This school campus safe.	23	37.7%	28	45.9%	7	11.5%	2	3.3%	1	1.6%
8. This school campuses is kept clean and attractive.	18	30.0%	31	51.7%	7	11.7%	3	5.0%	1	1.7%
9. Schoolwide rules are enforced with fairness by school administrators.	30	49.2%	25	41.0%	6	9.8%	0	0.0%	0	0.0%
10. Principal and assistant principals listen to my concerns.	34	55.7%	20	32.8%	3	4.9%	4	6.6%	0	0.0%
11. Adequate instructional materials are available in the school.	22	36.7%	28	46.7%	7	11.7%	3	5.0%	0	0.0%
12. Quality leadership is provided by the Superintendent.	5	8.3%	5	8.3%	21	35.0%	15	25.0%	14	23.3%
13. Quality leadership is provided by the School Board.	5	8.5%	11	18.6%	27	45.8%	12	20.3%	4	6.8%

		Λ.		В		C		D		F
	Count	Row N %								
14. Teachers in your school?	39	65.0%	19	31.7%	2	3.3%	0	0.0%	0	0.0%
15. Administrative staff in your school?	36	61.0%	16	27.1%	7	11.9%	0	0.0%	0	0.0%
16. Regional office?	13	23.6%	21	38.2%	18	32.7%	1	1.8%	2	3.6%
17. Transportation Department?	4	6.8%	22	37.3%	29	49.2%	3	5.1%	1	1.7%
18. Curriculum and Instruction department?	10	17.5%	30	52.6%	16	28.1%	1	1.8%	0	0.0%
19. Instructional Technology department?	7	12.1%	28	48.3%	21	36.2%	2	3.4%	0	0.0%
20. Personnel department?	12	20.3%	28	47.5%	17	28.8%	2	3.4%	0	0.0%
21. Choice plan?	5	8.3%	8	13.3%	26	43.3%	8	13.3%	13	21.7%
22. Budget department?	3	5.3%	7	12.3%	19	33.3%	18	31.6%	10	17.5%
23. Auditing department?	7	12.5%	12	21.4%	32	57.1%	3	5.4%	2	3.6%
24. MIS department?	3	6.1%	10	20.4%	29	59.2%	6	12.2%	1	2.0%
25. Office of Professional Standards?	9	15.8%	20	35.1%	25	43.9%	2	3.5%	1	1.8%
26. School Board in Pinellas County?	3	5.0%	13	21.7%	30	50.0%	9	15.0%	5	8.3%

	Very	Very Well		Well		sfactorily	Very Unsa	atisfactorily
	Count	Row N %	Count	Row N %	Count	Row N %	Count	Row N %
27. If you're school was included in year one of the "refresh" how well did the process go at your school?	6	12.2%	39	79.6%	4	8.2%	0	0.0%

	Very Ex	Very Extensively		ensively	Som	ewhat	Not	At All
	Count	Row N %	Count	Row N %	Count	Row N %	Count	Row N %
28. To what extent does your school use currently available technology	16	27.6%	34	58.6%	8	13.8%	0	0.0%
29. Is the behavior of your students on campus better?	9	15.5%	24	41.4%	23	39.7%	2	3.4%
30. To what extent has faculty and staff morale improved on your campus?	6	10.3%	25	43.1%	22	37.9%	5	8.6%

TOOMED	NINA HARRIS EXCEP	Count
SCHOOL	CTR	123

	Stron	gly Agree	A	gree	Ne	utral	D)isagree	Strongl	y Disagree
	Count	Row N %	Count	Row N %	Count	Row N %	Count	Row N %	Count	Row N %
1. Teachers set high, appropriate, and achievable goals for each student.	34	27.6%	65	52.8%	16	13.0%	7	5.7%	1	0.8%
2. School personnel sent good example for students at this school.	36	29.3%	57	46.3%	20	16.3%	7	5.7%	3	2.4%
3. An atmosphere of respect, trust, and pride towards adult exists and this school.	22	18.2%	49	40.5%	32	26.4%	12	9.9%	6	5.0%
4. There is open communication among parents/guardians, faculty and administrators.	30	24.6%	56	45.9%	23	18.9%	9	7.4%	4	3.3%
5. Teachers and administrators work well together at this school.	33	27.0%	51	41.8%	29	23.8%	4	3.3%	5	4.1%
6. We have fully implemented Professional Learning Communities.	33	28.9%	51	44.7%	24	21.1%	6	5.3%	0	0.0%
7. This school campus safe.	53	43.1%	55	44.7%	8	6.5%	5	4.1%	2	1.6%
8. This school campuses is kept clean and attractive.	44	35.8%	43	35.0%	15	12.2%	13	10.6%	8	6.5%
9. Schoolwide rules are enforced with fairness by school administrators.	28	23.1%	62	51.2%	20	16.5%	8	6.6%	3	2.5%
10. Principal and assistant principals listen to my concerns.	46	37.4%	59	48.0%	13	10.6%	3	2.4%	2	1.6%
11. Adequate instructional materials are available in the school.	27	22.7%	57	47.9%	23	19.3%	8	6.7%	4	3.4%
12. Quality leadership is provided by the Superintendent.	5	4.4%	22	19.3%	44	38.6%	26	22.8%	17	14.9%
13. Quality leadership is provided by the School Board.	5	4.4%	29	25.4%	53	46.5%	17	14.9%	10	8.8%

		Λ		R		С		D		F
	Count	Row N %								
14. Teachers in your school?	50	41.3%	53	43.8%	16	13.2%	2	1.7%	0	0.0%
15. Administrative staff in your school?	49	41.2%	54	45.4%	10	8.4%	5	4.2%	1	0.8%
16. Regional office?	10	9.8%	45	44.1%	41	40.2%	5	4.9%	1	1.0%
17. Transportation Department?	5	4.3%	35	30.4%	44	38.3%	21	18.3%	10	8.7%
18. Curriculum and Instruction department?	13	12.1%	50	46.7%	35	32.7%	7	6.5%	2	1.9%
19. Instructional Technology department?	30	27.0%	54	48.6%	21	18.9%	3	2.7%	3	2.7%
20. Personnel department?	20	18.2%	52	47.3%	33	30.0%	2	1.8%	3	2.7%
21. Choice plan?	7	6.7%	22	21.2%	44	42.3%	12	11.5%	19	18.3%
22. Budget department?	5	5.0%	15	14.9%	42	41.6%	21	20.8%	18	17.8%
23. Auditing department?	10	11.2%	25	28.1%	43	48.3%	7	7.9%	4	4.5%
24. MIS department?	7	8.2%	22	25.9%	49	57.6%	3	3.5%	4	4.7%
25. Office of Professional Standards?	13	13.3%	40	40.8%	37	37.8%	1	1.0%	7	7.1%
26. School Board in Pinellas County?	7	6.4%	33	30.3%	44	40.4%	14	12.8%	11	10.1%

	Ve	Very Well Well		Vell	Unsatisfactorily			tisfactorily
	Count	Row N %	Count	Row N %	Count	Row N %	Count	Row N %
27. If you're school was included in year one of the "refresh" how well did the process go at your school?	16	19.5%	58	70.7%	7	8.5%	1	1.2%

	Very l	Extensively	Extensively		Somewhat		No	ot At All
	Count	Row N %	Count	Row N %	Count	Row N %	Count	Row N %
28. To what extent does your school use currently available technology	18	15.7%	62	53.9%	35	30.4%	0	0.0%
29. Is the behavior of your students on campus better?	9	8.5%	32	30.2%	52	49.1%	13	12.3%
30. To what extent has faculty and staff morale improved on your campus?	18	16.5%	45	41.3%	31	28.4%	15	13.8%

SCHOOL	NORTHEAST HIGH	Count 124		
	Strongly Agree	Agree	Neutral	
	G to D No.	G 1 D NA	G (D NA)	

	Stron	igly Agree	A	gree	Ne	utral	D)isagree	Strongl	y Disagree
	Count	Row N %	Count	Row N %	Count	Row N %	Count	Row N %	Count	Row N %
1. Teachers set high, appropriate, and achievable goals for each student.	30	24.2%	75	60.5%	15	12.1%	2	1.6%	2	1.6%
2. School personnel sent good example for students at this school.	30	24.6%	69	56.6%	21	17.2%	2	1.6%	0	0.0%
3. An atmosphere of respect, trust, and pride towards adult exists and this school.	9	7.3%	55	44.4%	32	25.8%	20	16.1%	8	6.5%
4. There is open communication among parents/guardians, faculty and administrators.	15	12.3%	71	58.2%	24	19.7%	12	9.8%	0	0.0%
5. Teachers and administrators work well together at this school.	16	13.2%	57	47.1%	25	20.7%	19	15.7%	4	3.3%
6. We have fully implemented Professional Learning Communities.	29	23.4%	66	53.2%	16	12.9%	7	5.6%	6	4.8%
7. This school campus safe.	22	17.7%	76	61.3%	15	12.1%	9	7.3%	2	1.6%
8. This school campuses is kept clean and attractive.	27	21.8%	69	55.6%	18	14.5%	8	6.5%	2	1.6%
9. Schoolwide rules are enforced with fairness by school administrators.	15	12.2%	51	41.5%	21	17.1%	26	21.1%	10	8.1%
10. Principal and assistant principals listen to my concerns.	31	25.4%	60	49.2%	17	13.9%	13	10.7%	1	0.8%
11. Adequate instructional materials are available in the school.	18	15.0%	55	45.8%	28	23.3%	14	11.7%	5	4.2%
12. Quality leadership is provided by the Superintendent.	4	3.3%	16	13.3%	29	24.2%	33	27.5%	38	31.7%
13. Quality leadership is provided by the School Board.	4	3.3%	15	12.5%	48	40.0%	30	25.0%	23	19.2%

		A		В		C	D			F
	Count	Row N %								
14. Teachers in your school?	27	21.8%	71	57.3%	25	20.2%	1	0.8%	0	0.0%
15. Administrative staff in your school?	27	22.0%	53	43.1%	30	24.4%	12	9.8%	1	0.8%
16. Regional office?	8	7.6%	33	31.4%	59	56.2%	4	3.8%	1	1.0%
17. Transportation Department?	6	5.7%	45	42.9%	47	44.8%	5	4.8%	2	1.9%
18. Curriculum and Instruction department?	15	13.2%	53	46.5%	36	31.6%	7	6.1%	3	2.6%
19. Instructional Technology department?	43	37.4%	48	41.7%	20	17.4%	3	2.6%	1	0.9%
20. Personnel department?	25	22.9%	51	46.8%	25	22.9%	5	4.6%	3	2.8%
21. Choice plan?	3	2.8%	19	17.6%	42	38.9%	32	29.6%	12	11.1%
22. Budget department?	5	4.9%	21	20.6%	37	36.3%	31	30.4%	8	7.8%
23. Auditing department?	9	10.2%	30	34.1%	36	40.9%	9	10.2%	4	4.5%
24. MIS department?	10	10.9%	35	38.0%	39	42.4%	4	4.3%	4	4.3%
25. Office of Professional Standards?	17	15.6%	48	44.0%	31	28.4%	8	7.3%	5	4.6%
26. School Board in Pinellas County?	6	5.3%	17	14.9%	44	38.6%	24	21.1%	23	20.2%

	Ve	ry Well	Vell Well		Unsatis	sfactorily	Very Unsatisfactorily	
	Count	Row N %	Count	Row N %	Count	Row N %	Count	Row N %
27. If you're school was included in year one of the "refresh" how well did the process go at your school?	37	40.7%	47	51.6%	4	4.4%	3	3.3%

	Very	Extensively	Exte	ensively	Somewhat		Not At All	
	Count	Row N %	Count	Row N %	Count	Row N %	Count	Row N %
28. To what extent does your school use currently available technology	32	27.6%	63	54.3%	21	18.1%	0	0.0%
29. Is the behavior of your students on campus better?	5	4.5%	47	42.0%	52	46.4%	8	7.1%
30. To what extent has faculty and staff morale improved on your campus?	1	0.9%	32	29.1%	51	46.4%	26	23.6%

	SCHOOL	NORTHEAST COMM	Count 21
--	--------	----------------	-------------

	Stron	gly Agree	A	gree	Ne	utral	Disagree		Strongl	y Disagree
	Count	Row N %	Count	Row N %	Count	Row N %	Count	Row N %	Count	Row N %
1. Teachers set high, appropriate, and achievable goals for each student.	13	61.9%	8	38.1%	0	0.0%	0	0.0%	0	0.0%
2. School personnel sent good example for students at this school.	14	66.7%	7	33.3%	0	0.0%	0	0.0%	0	0.0%
3. An atmosphere of respect, trust, and pride towards adult exists and this school.	16	76.2%	5	23.8%	0	0.0%	0	0.0%	0	0.0%
4. There is open communication among parents/guardians, faculty and administrators.	15	75.0%	5	25.0%	0	0.0%	0	0.0%	0	0.0%
5. Teachers and administrators work well together at this school.	19	90.5%	2	9.5%	0	0.0%	0	0.0%	0	0.0%
6. We have fully implemented Professional Learning Communities.	5	35.7%	2	14.3%	6	42.9%	0	0.0%	1	7.1%
7. This school campus safe.	10	50.0%	9	45.0%	1	5.0%	0	0.0%	0	0.0%
8. This school campuses is kept clean and attractive.	11	52.4%	8	38.1%	2	9.5%	0	0.0%	0	0.0%
9. Schoolwide rules are enforced with fairness by school administrators.	16	84.2%	3	15.8%	0	0.0%	0	0.0%	0	0.0%
10. Principal and assistant principals listen to my concerns.	17	81.0%	4	19.0%	0	0.0%	0	0.0%	0	0.0%
11. Adequate instructional materials are available in the school.	15	71.4%	6	28.6%	0	0.0%	0	0.0%	0	0.0%
12. Quality leadership is provided by the Superintendent.	2	12.5%	3	18.8%	6	37.5%	3	18.8%	2	12.5%
13. Quality leadership is provided by the School Board.	2	11.8%	2	11.8%	7	41.2%	4	23.5%	2	11.8%

		A		В		C	D			F
	Count	Row N %								
14. Teachers in your school?	16	76.2%	5	23.8%	0	0.0%	0	0.0%	0	0.0%
15. Administrative staff in your school?	18	85.7%	3	14.3%	0	0.0%	0	0.0%	0	0.0%
16. Regional office?	3	23.1%	7	53.8%	3	23.1%	0	0.0%	0	0.0%
17. Transportation Department?	3	25.0%	5	41.7%	4	33.3%	0	0.0%	0	0.0%
18. Curriculum and Instruction department?	8	53.3%	4	26.7%	3	20.0%	0	0.0%	0	0.0%
19. Instructional Technology department?	10	76.9%	3	23.1%	0	0.0%	0	0.0%	0	0.0%
20. Personnel department?	8	61.5%	3	23.1%	2	15.4%	0	0.0%	0	0.0%
21. Choice plan?	1	7.7%	5	38.5%	4	30.8%	2	15.4%	1	7.7%
22. Budget department?	4	30.8%	3	23.1%	4	30.8%	1	7.7%	1	7.7%
23. Auditing department?	3	25.0%	3	25.0%	6	50.0%	0	0.0%	0	0.0%
24. MIS department?	4	30.8%	5	38.5%	4	30.8%	0	0.0%	0	0.0%
25. Office of Professional Standards?	2	15.4%	5	38.5%	5	38.5%	0	0.0%	1	7.7%
26. School Board in Pinellas County?	1	6.3%	4	25.0%	5	31.3%	3	18.8%	3	18.8%

	Ve	ry Well	Well		Unsatisfactorily		Very Unsatisfactorily	
	Count	Row N %	Count	Row N %	Count	Row N %	Count	Row N %
27. If you're school was included in year one of the "refresh" how well did the process go at your school?	4	66.7%	2	33.3%	0	0.0%	0	0.0%

	Very 1	Extensively	Exte	ensively	Som	newhat	Not At All	
	Count	Row N %	Count	Row N %	Count	Row N %	Count	Row N %
28. To what extent does your school use currently available technology	7	33.3%	10	47.6%	3	14.3%	1	4.8%
29. Is the behavior of your students on campus better?	2	16.7%	7	58.3%	3	25.0%	0	0.0%
30. To what extent has faculty and staff morale improved on your campus?	2	16.7%	6	50.0%	2	16.7%	2	16.7%

|--|

	Stron	gly Agree	A	gree	Ne	utral	Disagree		Strongl	y Disagree
	Count	Row N %	Count	Row N %	Count	Row N %	Count	Row N %	Count	Row N %
1. Teachers set high, appropriate, and achievable goals for each student.	30	48.4%	32	51.6%	0	0.0%	0	0.0%	0	0.0%
2. School personnel sent good example for students at this school.	26	41.3%	34	54.0%	3	4.8%	0	0.0%	0	0.0%
3. An atmosphere of respect, trust, and pride towards adult exists and this school.	16	25.4%	32	50.8%	6	9.5%	6	9.5%	3	4.8%
4. There is open communication among parents/guardians, faculty and administrators.	19	30.2%	41	65.1%	2	3.2%	1	1.6%	0	0.0%
5. Teachers and administrators work well together at this school.	15	24.2%	39	62.9%	4	6.5%	2	3.2%	2	3.2%
6. We have fully implemented Professional Learning Communities.	24	39.3%	30	49.2%	5	8.2%	2	3.3%	0	0.0%
7. This school campus safe.	22	34.9%	36	57.1%	4	6.3%	1	1.6%	0	0.0%
8. This school campuses is kept clean and attractive.	11	17.5%	24	38.1%	11	17.5%	12	19.0%	5	7.9%
9. Schoolwide rules are enforced with fairness by school administrators.	15	24.6%	28	45.9%	12	19.7%	5	8.2%	1	1.6%
10. Principal and assistant principals listen to my concerns.	30	47.6%	26	41.3%	3	4.8%	2	3.2%	2	3.2%
11. Adequate instructional materials are available in the school.	24	39.3%	31	50.8%	4	6.6%	1	1.6%	1	1.6%
12. Quality leadership is provided by the Superintendent.	5	7.9%	15	23.8%	26	41.3%	9	14.3%	8	12.7%
13. Quality leadership is provided by the School Board.	6	9.7%	19	30.6%	27	43.5%	5	8.1%	5	8.1%

		A		В		C		D	F	
	Count	Row N %								
14. Teachers in your school?	34	54.0%	25	39.7%	4	6.3%	0	0.0%	0	0.0%
15. Administrative staff in your school?	32	52.5%	21	34.4%	5	8.2%	2	3.3%	1	1.6%
16. Regional office?	10	17.9%	23	41.1%	18	32.1%	4	7.1%	1	1.8%
17. Transportation Department?	7	11.7%	22	36.7%	27	45.0%	4	6.7%	0	0.0%
18. Curriculum and Instruction department?	12	21.4%	26	46.4%	17	30.4%	1	1.8%	0	0.0%
19. Instructional Technology department?	12	21.1%	28	49.1%	15	26.3%	1	1.8%	1	1.8%
20. Personnel department?	15	27.3%	26	47.3%	13	23.6%	0	0.0%	1	1.8%
21. Choice plan?	4	7.0%	16	28.1%	17	29.8%	12	21.1%	8	14.0%
22. Budget department?	4	7.4%	10	18.5%	23	42.6%	9	16.7%	8	14.8%
23. Auditing department?	7	14.6%	13	27.1%	23	47.9%	3	6.3%	2	4.2%
24. MIS department?	7	15.6%	13	28.9%	22	48.9%	0	0.0%	3	6.7%
25. Office of Professional Standards?	10	20.4%	19	38.8%	19	38.8%	0	0.0%	1	2.0%
26. School Board in Pinellas County?	4	6.8%	22	37.3%	19	32.2%	8	13.6%	6	10.2%

	Ve	ry Well	Well		Unsatisfactorily		Very Unsatisfactorily	
	Count	Row N %	Count	Row N %	Count	Row N %	Count	Row N %
27. If you're school was included in year one of the "refresh" how well did the process go at your school?	16	31.4%	33	64.7%	2	3.9%	0	0.0%

	Very Extensively		Extensively		Somewhat		Not At All	
	Count	Row N %	Count	Row N %	Count	Row N %	Count	Row N %
28. To what extent does your school use currently available technology	11	18.3%	33	55.0%	16	26.7%	0	0.0%
29. Is the behavior of your students on campus better?	6	9.8%	22	36.1%	31	50.8%	2	3.3%
30. To what extent has faculty and staff morale improved on your campus?	3	5.0%	23	38.3%	28	46.7%	6	10.0%

SCHOOL	NORTH WARD ELEM	Count 39

	Stron	igly Agree	A	gree	Ne	utral	D)isagree	Strongl	y Disagree
	Count	Row N %	Count	Row N %	Count	Row N %	Count	Row N %	Count	Row N %
1. Teachers set high, appropriate, and achievable goals for each student.	27	69.2%	12	30.8%	0	0.0%	0	0.0%	0	0.0%
2. School personnel sent good example for students at this school.	27	69.2%	11	28.2%	1	2.6%	0	0.0%	0	0.0%
3. An atmosphere of respect, trust, and pride towards adult exists and this school.	22	56.4%	15	38.5%	1	2.6%	1	2.6%	0	0.0%
4. There is open communication among parents/guardians, faculty and administrators.	15	38.5%	20	51.3%	3	7.7%	1	2.6%	0	0.0%
5. Teachers and administrators work well together at this school.	22	56.4%	14	35.9%	3	7.7%	0	0.0%	0	0.0%
6. We have fully implemented Professional Learning Communities.	19	51.4%	12	32.4%	6	16.2%	0	0.0%	0	0.0%
7. This school campus safe.	17	44.7%	17	44.7%	2	5.3%	2	5.3%	0	0.0%
8. This school campuses is kept clean and attractive.	23	60.5%	9	23.7%	3	7.9%	3	7.9%	0	0.0%
9. Schoolwide rules are enforced with fairness by school administrators.	24	63.2%	10	26.3%	4	10.5%	0	0.0%	0	0.0%
10. Principal and assistant principals listen to my concerns.	24	63.2%	10	26.3%	4	10.5%	0	0.0%	0	0.0%
11. Adequate instructional materials are available in the school.	21	55.3%	13	34.2%	4	10.5%	0	0.0%	0	0.0%
12. Quality leadership is provided by the Superintendent.	6	17.1%	6	17.1%	16	45.7%	5	14.3%	2	5.7%
13. Quality leadership is provided by the School Board.	4	11.1%	12	33.3%	16	44.4%	3	8.3%	1	2.8%

			1	n	I	G		- D	1	
		A		В		C		D		F .
	Count	Row N %								
14. Teachers in your school?	29	76.3%	9	23.7%	0	0.0%	0	0.0%	0	0.0%
15. Administrative staff in your school?	27	71.1%	10	26.3%	1	2.6%	0	0.0%	0	0.0%
16. Regional office?	9	25.0%	13	36.1%	14	38.9%	0	0.0%	0	0.0%
17. Transportation Department?	1	2.7%	12	32.4%	11	29.7%	10	27.0%	3	8.1%
18. Curriculum and Instruction department?	12	33.3%	17	47.2%	7	19.4%	0	0.0%	0	0.0%
19. Instructional Technology department?	10	29.4%	11	32.4%	9	26.5%	4	11.8%	0	0.0%
20. Personnel department?	13	37.1%	11	31.4%	10	28.6%	0	0.0%	1	2.9%
21. Choice plan?	2	5.6%	4	11.1%	16	44.4%	9	25.0%	5	13.9%
22. Budget department?	2	5.9%	5	14.7%	22	64.7%	4	11.8%	1	2.9%
23. Auditing department?	3	9.1%	13	39.4%	17	51.5%	0	0.0%	0	0.0%
24. MIS department?	6	20.0%	9	30.0%	15	50.0%	0	0.0%	0	0.0%
25. Office of Professional Standards?	5	14.7%	13	38.2%	15	44.1%	1	2.9%	0	0.0%
26. School Board in Pinellas County?	3	8.6%	9	25.7%	21	60.0%	2	5.7%	0	0.0%

	Very Well		Well		Unsatisfactorily		Very Unsatisfactorily	
	Count	Row N %	Count	Row N %	Count	Row N %	Count	Row N %
27. If you're school was included in year one of the "refresh" how well did the process go at your school?	8	29.6%	18	66.7%	1	3.7%	0	0.0%

	Very 1	Very Extensively		Extensively		newhat	No	ot At All
	Count	Row N %	Count	Row N %	Count	Row N %	Count	Row N %
28. To what extent does your school use currently available technology	5	14.7%	19	55.9%	10	29.4%	0	0.0%
29. Is the behavior of your students on campus better?	4	11.8%	16	47.1%	12	35.3%	2	5.9%
30. To what extent has faculty and staff morale improved on your campus?	10	28.6%	11	31.4%	12	34.3%	2	5.7%

SCHOOL	NORTHWEST ELEM	Count 67
·	-	-

	Stron	igly Agree	A	gree	Ne	utral	D)isagree	Strongl	y Disagree
	Count	Row N %	Count	Row N %	Count	Row N %	Count	Row N %	Count	Row N %
1. Teachers set high, appropriate, and achievable goals for each student.	38	57.6%	25	37.9%	3	4.5%	0	0.0%	0	0.0%
2. School personnel sent good example for students at this school.	34	51.5%	24	36.4%	5	7.6%	3	4.5%	0	0.0%
3. An atmosphere of respect, trust, and pride towards adult exists and this school.	15	22.7%	27	40.9%	10	15.2%	11	16.7%	3	4.5%
4. There is open communication among parents/guardians, faculty and administrators.	12	17.9%	26	38.8%	13	19.4%	13	19.4%	3	4.5%
5. Teachers and administrators work well together at this school.	13	19.4%	23	34.3%	16	23.9%	10	14.9%	5	7.5%
6. We have fully implemented Professional Learning Communities.	22	33.8%	27	41.5%	10	15.4%	5	7.7%	1	1.5%
7. This school campus safe.	27	40.3%	28	41.8%	7	10.4%	4	6.0%	1	1.5%
8. This school campuses is kept clean and attractive.	21	31.3%	28	41.8%	11	16.4%	7	10.4%	0	0.0%
9. Schoolwide rules are enforced with fairness by school administrators.	14	20.9%	19	28.4%	15	22.4%	13	19.4%	6	9.0%
10. Principal and assistant principals listen to my concerns.	18	27.3%	26	39.4%	7	10.6%	9	13.6%	6	9.1%
11. Adequate instructional materials are available in the school.	23	34.8%	34	51.5%	7	10.6%	2	3.0%	0	0.0%
12. Quality leadership is provided by the Superintendent.	4	6.2%	9	13.8%	27	41.5%	19	29.2%	6	9.2%
13. Quality leadership is provided by the School Board.	3	4.6%	18	27.7%	34	52.3%	8	12.3%	2	3.1%

		A		В		C		D		F
	Count	Row N %								
14. Teachers in your school?	39	58.2%	26	38.8%	2	3.0%	0	0.0%	0	0.0%
15. Administrative staff in your school?	21	31.8%	18	27.3%	14	21.2%	7	10.6%	6	9.1%
16. Regional office?	14	23.0%	20	32.8%	21	34.4%	6	9.8%	0	0.0%
17. Transportation Department?	9	14.3%	19	30.2%	28	44.4%	5	7.9%	2	3.2%
18. Curriculum and Instruction department?	12	19.7%	31	50.8%	15	24.6%	3	4.9%	0	0.0%
19. Instructional Technology department?	14	23.3%	26	43.3%	16	26.7%	4	6.7%	0	0.0%
20. Personnel department?	20	31.7%	28	44.4%	15	23.8%	0	0.0%	0	0.0%
21. Choice plan?	4	6.3%	16	25.4%	26	41.3%	8	12.7%	9	14.3%
22. Budget department?	5	9.3%	15	27.8%	26	48.1%	5	9.3%	3	5.6%
23. Auditing department?	12	22.2%	16	29.6%	22	40.7%	2	3.7%	2	3.7%
24. MIS department?	8	15.1%	17	32.1%	25	47.2%	3	5.7%	0	0.0%
25. Office of Professional Standards?	16	29.1%	15	27.3%	19	34.5%	4	7.3%	1	1.8%
26. School Board in Pinellas County?	5	8.3%	24	40.0%	22	36.7%	6	10.0%	3	5.0%

	Very Well		3		Well Unsatisfactorily		Very Unsatisfactorily	
	Count	Row N %	Count	Row N %	Count	Row N %	Count	Row N %
27. If you're school was included in year one of the "refresh" how well did the process go at your school?	6	15.4%	30	76.9%	2	5.1%	1	2.6%

	Very Extensively		Extensively		Somewhat		Not At All	
	Count	Row N %	Count	Row N %	Count	Row N %	Count	Row N %
28. To what extent does your school use currently available technology	7	11.1%	25	39.7%	31	49.2%	0	0.0%
29. Is the behavior of your students on campus better?	1	1.6%	14	21.9%	26	40.6%	23	35.9%
30. To what extent has faculty and staff morale improved on your campus?	1	1.7%	14	23.3%	25	41.7%	20	33.3%

BECOMBINE 50	SCHOOL	NORWOOD SECONDARY	Count 36
--------------	--------	----------------------	-------------

	Stron	ngly Agree	A	gree	Ne	eutral	Disagree		Strongl	y Disagree
	Count	Row N %	Count	Row N %	Count	Row N %	Count	Row N %	Count	Row N %
1. Teachers set high, appropriate, and achievable goals for each student.	8	22.9%	20	57.1%	5	14.3%	2	5.7%	0	0.0%
2. School personnel sent good example for students at this school.	11	31.4%	19	54.3%	4	11.4%	1	2.9%	0	0.0%
3. An atmosphere of respect, trust, and pride towards adult exists and this school.	9	25.0%	11	30.6%	7	19.4%	6	16.7%	3	8.3%
4. There is open communication among parents/guardians, faculty and administrators.	9	25.0%	19	52.8%	5	13.9%	0	0.0%	3	8.3%
5. Teachers and administrators work well together at this school.	12	33.3%	13	36.1%	4	11.1%	4	11.1%	3	8.3%
6. We have fully implemented Professional Learning Communities.	11	32.4%	17	50.0%	5	14.7%	1	2.9%	0	0.0%
7. This school campus safe.	7	19.4%	19	52.8%	3	8.3%	4	11.1%	3	8.3%
8. This school campuses is kept clean and attractive.	12	33.3%	21	58.3%	2	5.6%	0	0.0%	1	2.8%
9. Schoolwide rules are enforced with fairness by school administrators.	12	33.3%	15	41.7%	2	5.6%	5	13.9%	2	5.6%
10. Principal and assistant principals listen to my concerns.	16	44.4%	12	33.3%	5	13.9%	1	2.8%	2	5.6%
11. Adequate instructional materials are available in the school.	8	22.2%	13	36.1%	9	25.0%	5	13.9%	1	2.8%
12. Quality leadership is provided by the Superintendent.	4	11.4%	10	28.6%	9	25.7%	7	20.0%	5	14.3%
13. Quality leadership is provided by the School Board.	3	8.8%	8	23.5%	12	35.3%	7	20.6%	4	11.8%

		<u> </u>	1	D		•			1	
		A	В			C	D			F
	Count	Row N %	Count	Row N %	Count	Row N %	Count	Row N %	Count	Row N %
14. Teachers in your school?	15	42.9%	11	31.4%	8	22.9%	1	2.9%	0	0.0%
15. Administrative staff in your school?	17	47.2%	9	25.0%	6	16.7%	1	2.8%	3	8.3%
16. Regional office?	4	11.4%	11	31.4%	15	42.9%	4	11.4%	1	2.9%
17. Transportation Department?	2	5.7%	12	34.3%	14	40.0%	5	14.3%	2	5.7%
18. Curriculum and Instruction department?	11	30.6%	12	33.3%	9	25.0%	2	5.6%	2	5.6%
19. Instructional Technology department?	10	27.8%	20	55.6%	3	8.3%	3	8.3%	0	0.0%
20. Personnel department?	8	22.2%	16	44.4%	12	33.3%	0	0.0%	0	0.0%
21. Choice plan?	4	11.4%	6	17.1%	13	37.1%	3	8.6%	9	25.7%
22. Budget department?	1	2.9%	7	20.0%	15	42.9%	10	28.6%	2	5.7%
23. Auditing department?	2	6.1%	5	15.2%	20	60.6%	4	12.1%	2	6.1%
24. MIS department?	5	14.3%	10	28.6%	17	48.6%	2	5.7%	1	2.9%
25. Office of Professional Standards?	5	14.7%	11	32.4%	13	38.2%	3	8.8%	2	5.9%
26. School Board in Pinellas County?	3	8.8%	9	26.5%	13	38.2%	4	11.8%	5	14.7%

	Very Well		1	Vell	Unsatis	sfactorily	Very Unsatisfactorily	
	Count	Row N %	Count	Row N %	Count	Row N %	Count	Row N %
27. If you're school was included in year one of the "refresh" how well did the process go at your school?	11	36.7%	15	50.0%	1	3.3%	3	10.0%

	Very l	Very Extensively		ensively	Som	newhat	Not At All	
	Count	Row N %	Count	Row N %	Count	Row N %	Count	Row N %
28. To what extent does your school use currently available technology	6	16.7%	18	50.0%	12	33.3%	0	0.0%
29. Is the behavior of your students on campus better?	1	2.9%	12	34.3%	16	45.7%	6	17.1%
30. To what extent has faculty and staff morale improved on your campus?	2	5.6%	12	33.3%	15	41.7%	7	19.4%

SCHOOL	OAK GROVE MID	Count 50

	Stron	igly Agree	A	gree	Ne	utral	Disagree		Strongl	y Disagree
	Count	Row N %	Count	Row N %	Count	Row N %	Count	Row N %	Count	Row N %
1. Teachers set high, appropriate, and achievable goals for each student.	20	40.8%	22	44.9%	6	12.2%	1	2.0%	0	0.0%
2. School personnel sent good example for students at this school.	20	40.8%	24	49.0%	5	10.2%	0	0.0%	0	0.0%
3. An atmosphere of respect, trust, and pride towards adult exists and this school.	2	4.1%	18	36.7%	19	38.8%	5	10.2%	5	10.2%
4. There is open communication among parents/guardians, faculty and administrators.	12	25.5%	19	40.4%	11	23.4%	4	8.5%	1	2.1%
5. Teachers and administrators work well together at this school.	13	27.1%	20	41.7%	10	20.8%	5	10.4%	0	0.0%
6. We have fully implemented Professional Learning Communities.	14	29.8%	17	36.2%	12	25.5%	4	8.5%	0	0.0%
7. This school campus safe.	16	32.7%	23	46.9%	6	12.2%	4	8.2%	0	0.0%
8. This school campuses is kept clean and attractive.	21	42.9%	14	28.6%	10	20.4%	4	8.2%	0	0.0%
9. Schoolwide rules are enforced with fairness by school administrators.	9	18.8%	26	54.2%	7	14.6%	5	10.4%	1	2.1%
10. Principal and assistant principals listen to my concerns.	17	35.4%	16	33.3%	10	20.8%	5	10.4%	0	0.0%
11. Adequate instructional materials are available in the school.	10	22.2%	23	51.1%	7	15.6%	4	8.9%	1	2.2%
12. Quality leadership is provided by the Superintendent.	1	2.1%	7	14.6%	13	27.1%	11	22.9%	16	33.3%
13. Quality leadership is provided by the School Board.	1	2.1%	5	10.4%	24	50.0%	4	8.3%	14	29.2%

		A		В		C	D			F
	Count	Row N %								
14. Teachers in your school?	21	42.9%	25	51.0%	3	6.1%	0	0.0%	0	0.0%
15. Administrative staff in your school?	25	51.0%	16	32.7%	8	16.3%	0	0.0%	0	0.0%
16. Regional office?	4	9.3%	16	37.2%	13	30.2%	8	18.6%	2	4.7%
17. Transportation Department?	7	15.6%	15	33.3%	15	33.3%	4	8.9%	4	8.9%
18. Curriculum and Instruction department?	8	17.8%	18	40.0%	10	22.2%	8	17.8%	1	2.2%
19. Instructional Technology department?	14	32.6%	21	48.8%	7	16.3%	0	0.0%	1	2.3%
20. Personnel department?	10	22.2%	17	37.8%	15	33.3%	2	4.4%	1	2.2%
21. Choice plan?	1	2.2%	6	13.3%	12	26.7%	11	24.4%	15	33.3%
22. Budget department?	1	2.3%	8	18.2%	17	38.6%	4	9.1%	14	31.8%
23. Auditing department?	1	2.5%	11	27.5%	20	50.0%	3	7.5%	5	12.5%
24. MIS department?	2	5.9%	13	38.2%	16	47.1%	2	5.9%	1	2.9%
25. Office of Professional Standards?	2	4.8%	20	47.6%	16	38.1%	3	7.1%	1	2.4%
26. School Board in Pinellas County?	1	2.1%	11	22.9%	15	31.3%	12	25.0%	9	18.8%

	Ve	ry Well	\ \ \ \ \ \ \ \ \ \ \ \ \ \ \ \ \ \ \	Vell	Unsatis	sfactorily	Very Unsatisfactorily	
	Count	Row N %	Count	Row N %	Count	Row N %	Count	Row N %
27. If you're school was included in year one of the "refresh" how well did the process go at your school?	6	23.1%	19	73.1%	1	3.8%	0	0.0%

	Very l	Very Extensively		ensively	Som	newhat	Not At All	
	Count	Row N %	Count	Row N %	Count	Row N %	Count	Row N %
28. To what extent does your school use currently available technology	12	26.7%	20	44.4%	13	28.9%	0	0.0%
29. Is the behavior of your students on campus better?	4	8.3%	9	18.8%	27	56.3%	8	16.7%
30. To what extent has faculty and staff morale improved on your campus?	0	0.0%	14	29.8%	13	27.7%	20	42.6%

|--|

	Stron	ngly Agree	A	gree	Ne	eutral	Disagree		Strongl	y Disagree
	Count	Row N %	Count	Row N %	Count	Row N %	Count	Row N %	Count	Row N %
1. Teachers set high, appropriate, and achievable goals for each student.	38	84.4%	7	15.6%	0	0.0%	0	0.0%	0	0.0%
2. School personnel sent good example for students at this school.	34	75.6%	10	22.2%	1	2.2%	0	0.0%	0	0.0%
3. An atmosphere of respect, trust, and pride towards adult exists and this school.	26	57.8%	12	26.7%	4	8.9%	3	6.7%	0	0.0%
4. There is open communication among parents/guardians, faculty and administrators.	27	60.0%	15	33.3%	1	2.2%	2	4.4%	0	0.0%
5. Teachers and administrators work well together at this school.	29	64.4%	11	24.4%	3	6.7%	2	4.4%	0	0.0%
6. We have fully implemented Professional Learning Communities.	31	68.9%	11	24.4%	3	6.7%	0	0.0%	0	0.0%
7. This school campus safe.	27	60.0%	13	28.9%	2	4.4%	3	6.7%	0	0.0%
8. This school campuses is kept clean and attractive.	40	88.9%	5	11.1%	0	0.0%	0	0.0%	0	0.0%
9. Schoolwide rules are enforced with fairness by school administrators.	29	64.4%	11	24.4%	2	4.4%	2	4.4%	1	2.2%
10. Principal and assistant principals listen to my concerns.	29	64.4%	11	24.4%	3	6.7%	1	2.2%	1	2.2%
11. Adequate instructional materials are available in the school.	19	42.2%	19	42.2%	3	6.7%	4	8.9%	0	0.0%
12. Quality leadership is provided by the Superintendent.	5	11.1%	3	6.7%	20	44.4%	5	11.1%	12	26.7%
13. Quality leadership is provided by the School Board.	4	8.9%	7	15.6%	19	42.2%	10	22.2%	5	11.1%

		A	1	В		C	D		1	F
		A N. O.		_		L NA				r D No.
	Count	Row N %	Count	Row N %	Count	Row N %	Count	Row N %	Count	Row N %
14. Teachers in your school?	40	88.9%	5	11.1%	0	0.0%	0	0.0%	0	0.0%
15. Administrative staff in your school?	31	72.1%	9	20.9%	1	2.3%	1	2.3%	1	2.3%
16. Regional office?	12	27.3%	19	43.2%	11	25.0%	1	2.3%	1	2.3%
17. Transportation Department?	11	26.2%	13	31.0%	14	33.3%	4	9.5%	0	0.0%
18. Curriculum and Instruction department?	9	21.4%	21	50.0%	10	23.8%	2	4.8%	0	0.0%
19. Instructional Technology department?	12	27.9%	17	39.5%	12	27.9%	1	2.3%	1	2.3%
20. Personnel department?	16	38.1%	14	33.3%	11	26.2%	1	2.4%	0	0.0%
21. Choice plan?	2	4.9%	6	14.6%	18	43.9%	8	19.5%	7	17.1%
22. Budget department?	2	4.7%	8	18.6%	14	32.6%	12	27.9%	7	16.3%
23. Auditing department?	4	10.0%	11	27.5%	21	52.5%	2	5.0%	2	5.0%
24. MIS department?	4	10.0%	17	42.5%	17	42.5%	1	2.5%	1	2.5%
25. Office of Professional Standards?	10	24.4%	17	41.5%	12	29.3%	1	2.4%	1	2.4%
26. School Board in Pinellas County?	2	4.4%	15	33.3%	18	40.0%	6	13.3%	4	8.9%

	Very Well		Well		Unsatis	sfactorily	Very Unsatisfactorily	
	Count	Row N %	Count	Row N %	Count	Row N %	Count	Row N %
27. If you're school was included in year one of the "refresh" how well did the process go at your school?	20	50.0%	20	50.0%	0	0.0%	0	0.0%

	Very l	Extensively	Exte	ensively	Somewhat		No	ot At All
	Count	Row N %	Count	Row N %	Count	Row N %	Count	Row N %
28. To what extent does your school use currently available technology	6	13.6%	29	65.9%	9	20.5%	0	0.0%
29. Is the behavior of your students on campus better?	5	11.6%	22	51.2%	11	25.6%	5	11.6%
30. To what extent has faculty and staff morale improved on your campus?	1	2.4%	15	35.7%	15	35.7%	11	26.2%

SCHOOL	OLDSMAR ELEM	Count 69

	Stron	igly Agree	A	gree	Ne	utral	D)isagree	Strongl	y Disagree
	Count	Row N %	Count	Row N %	Count	Row N %	Count	Row N %	Count	Row N %
1. Teachers set high, appropriate, and achievable goals for each student.	47	70.1%	16	23.9%	4	6.0%	0	0.0%	0	0.0%
2. School personnel sent good example for students at this school.	47	68.1%	19	27.5%	3	4.3%	0	0.0%	0	0.0%
3. An atmosphere of respect, trust, and pride towards adult exists and this school.	41	59.4%	19	27.5%	4	5.8%	5	7.2%	0	0.0%
4. There is open communication among parents/guardians, faculty and administrators.	42	62.7%	16	23.9%	7	10.4%	2	3.0%	0	0.0%
5. Teachers and administrators work well together at this school.	45	66.2%	20	29.4%	2	2.9%	1	1.5%	0	0.0%
6. We have fully implemented Professional Learning Communities.	41	62.1%	24	36.4%	1	1.5%	0	0.0%	0	0.0%
7. This school campus safe.	46	66.7%	22	31.9%	1	1.4%	0	0.0%	0	0.0%
8. This school campuses is kept clean and attractive.	38	55.1%	22	31.9%	7	10.1%	2	2.9%	0	0.0%
9. Schoolwide rules are enforced with fairness by school administrators.	42	61.8%	19	27.9%	7	10.3%	0	0.0%	0	0.0%
10. Principal and assistant principals listen to my concerns.	41	61.2%	19	28.4%	6	9.0%	1	1.5%	0	0.0%
11. Adequate instructional materials are available in the school.	41	62.1%	20	30.3%	4	6.1%	1	1.5%	0	0.0%
12. Quality leadership is provided by the Superintendent.	4	6.2%	6	9.2%	27	41.5%	16	24.6%	12	18.5%
13. Quality leadership is provided by the School Board.	8	12.1%	13	19.7%	21	31.8%	21	31.8%	3	4.5%

		<u> </u>	1	D		•		- D	1	
		A		В		C		D		F
	Count	Row N %	Count	Row N %	Count	Row N %	Count	Row N %	Count	Row N %
14. Teachers in your school?	49	71.0%	19	27.5%	1	1.4%	0	0.0%	0	0.0%
15. Administrative staff in your school?	52	75.4%	14	20.3%	3	4.3%	0	0.0%	0	0.0%
16. Regional office?	13	21.0%	29	46.8%	20	32.3%	0	0.0%	0	0.0%
17. Transportation Department?	8	12.7%	20	31.7%	27	42.9%	5	7.9%	3	4.8%
18. Curriculum and Instruction department?	18	28.1%	28	43.8%	16	25.0%	2	3.1%	0	0.0%
19. Instructional Technology department?	7	10.9%	25	39.1%	23	35.9%	6	9.4%	3	4.7%
20. Personnel department?	19	31.1%	24	39.3%	16	26.2%	2	3.3%	0	0.0%
21. Choice plan?	4	6.1%	9	13.6%	22	33.3%	13	19.7%	18	27.3%
22. Budget department?	4	6.3%	10	15.6%	29	45.3%	13	20.3%	8	12.5%
23. Auditing department?	8	13.3%	11	18.3%	36	60.0%	4	6.7%	1	1.7%
24. MIS department?	7	12.1%	18	31.0%	29	50.0%	3	5.2%	1	1.7%
25. Office of Professional Standards?	9	15.5%	17	29.3%	28	48.3%	4	6.9%	0	0.0%
26. School Board in Pinellas County?	5	7.5%	14	20.9%	34	50.7%	8	11.9%	6	9.0%

	Very Well		Well		Unsatisfactorily		Very Unsatisfactori	
	Count	Row N %	Count	Row N %	Count	Row N %	Count	Row N %
27. If you're school was included in year one of the "refresh" how well did the process go at your school?	9	17.3%	28	53.8%	15	28.8%	0	0.0%

	Very l	Extensively	Extensively		Som	ewhat	No	ot At All
	Count	Row N %	Count	Row N %	Count	Row N %	Count	Row N %
28. To what extent does your school use currently available technology	6	9.7%	36	58.1%	20	32.3%	0	0.0%
29. Is the behavior of your students on campus better?	6	10.5%	22	38.6%	28	49.1%	1	1.8%
30. To what extent has faculty and staff morale improved on your campus?	3	5.3%	18	31.6%	34	59.6%	2	3.5%

TOOLIOS	ORANGE GROVE	Count
SCHOOL	ELEM	34

	Stron	gly Agree	A	gree	Ne	utral	Disagree		Strongl	y Disagree
	Count	Row N %	Count	Row N %	Count	Row N %	Count	Row N %	Count	Row N %
1. Teachers set high, appropriate, and achievable goals for each student.	27	81.8%	6	18.2%	0	0.0%	0	0.0%	0	0.0%
2. School personnel sent good example for students at this school.	32	94.1%	2	5.9%	0	0.0%	0	0.0%	0	0.0%
3. An atmosphere of respect, trust, and pride towards adult exists and this school.	30	88.2%	4	11.8%	0	0.0%	0	0.0%	0	0.0%
4. There is open communication among parents/guardians, faculty and administrators.	28	84.8%	5	15.2%	0	0.0%	0	0.0%	0	0.0%
5. Teachers and administrators work well together at this school.	31	93.9%	2	6.1%	0	0.0%	0	0.0%	0	0.0%
6. We have fully implemented Professional Learning Communities.	29	85.3%	4	11.8%	1	2.9%	0	0.0%	0	0.0%
7. This school campus safe.	30	88.2%	3	8.8%	0	0.0%	1	2.9%	0	0.0%
8. This school campuses is kept clean and attractive.	22	66.7%	8	24.2%	1	3.0%	2	6.1%	0	0.0%
9. Schoolwide rules are enforced with fairness by school administrators.	25	75.8%	8	24.2%	0	0.0%	0	0.0%	0	0.0%
10. Principal and assistant principals listen to my concerns.	25	73.5%	9	26.5%	0	0.0%	0	0.0%	0	0.0%
11. Adequate instructional materials are available in the school.	22	73.3%	4	13.3%	4	13.3%	0	0.0%	0	0.0%
12. Quality leadership is provided by the Superintendent.	9	30.0%	8	26.7%	5	16.7%	6	20.0%	2	6.7%
13. Quality leadership is provided by the School Board.	8	26.7%	12	40.0%	8	26.7%	2	6.7%	0	0.0%

			I	D		•		- D	1	
		A		В		C		D		F
	Count	Row N %								
14. Teachers in your school?	31	93.9%	2	6.1%	0	0.0%	0	0.0%	0	0.0%
15. Administrative staff in your school?	30	90.9%	3	9.1%	0	0.0%	0	0.0%	0	0.0%
16. Regional office?	9	33.3%	12	44.4%	6	22.2%	0	0.0%	0	0.0%
17. Transportation Department?	7	22.6%	14	45.2%	9	29.0%	1	3.2%	0	0.0%
18. Curriculum and Instruction department?	17	58.6%	7	24.1%	5	17.2%	0	0.0%	0	0.0%
19. Instructional Technology department?	15	51.7%	12	41.4%	2	6.9%	0	0.0%	0	0.0%
20. Personnel department?	12	41.4%	14	48.3%	3	10.3%	0	0.0%	0	0.0%
21. Choice plan?	4	13.3%	7	23.3%	14	46.7%	4	13.3%	1	3.3%
22. Budget department?	5	20.0%	5	20.0%	14	56.0%	1	4.0%	0	0.0%
23. Auditing department?	7	29.2%	9	37.5%	8	33.3%	0	0.0%	0	0.0%
24. MIS department?	7	31.8%	11	50.0%	4	18.2%	0	0.0%	0	0.0%
25. Office of Professional Standards?	7	30.4%	11	47.8%	5	21.7%	0	0.0%	0	0.0%
26. School Board in Pinellas County?	9	30.0%	9	30.0%	12	40.0%	0	0.0%	0	0.0%

	Very Well		Well		Unsatisfactorily		Very Unsatisfactoril	
	Count	Row N %	Count	Row N %	Count	Row N %	Count	Row N %
27. If you're school was included in year one of the "refresh" how well did the process go at your school?	10	41.7%	14	58.3%	0	0.0%	0	0.0%

	Very 1	Very Extensively		Extensively		newhat	No	ot At All
	Count	Row N %	Count	Row N %	Count	Row N %	Count	Row N %
28. To what extent does your school use currently available technology	7	23.3%	20	66.7%	3	10.0%	0	0.0%
29. Is the behavior of your students on campus better?	4	14.8%	11	40.7%	12	44.4%	0	0.0%
30. To what extent has faculty and staff morale improved on your campus?	3	11.1%	13	48.1%	9	33.3%	2	7.4%

SCHOOL	OSCEOLA HIGH	Count 115

	Stron	igly Agree	A	gree	Ne	eutral	Γ	Disagree	Strongl	y Disagree
	Count	Row N %	Count	Row N %	Count	Row N %	Count	Row N %	Count	Row N %
1. Teachers set high, appropriate, and achievable goals for each student.	31	27.7%	54	48.2%	23	20.5%	4	3.6%	0	0.0%
2. School personnel sent good example for students at this school.	23	20.2%	58	50.9%	19	16.7%	11	9.6%	3	2.6%
3. An atmosphere of respect, trust, and pride towards adult exists and this school.	10	8.7%	37	32.2%	30	26.1%	26	22.6%	12	10.4%
4. There is open communication among parents/guardians, faculty and administrators.	15	13.3%	46	40.7%	22	19.5%	19	16.8%	11	9.7%
5. Teachers and administrators work well together at this school.	7	6.1%	34	29.8%	27	23.7%	22	19.3%	24	21.1%
6. We have fully implemented Professional Learning Communities.	17	15.0%	49	43.4%	30	26.5%	11	9.7%	6	5.3%
7. This school campus safe.	16	13.9%	60	52.2%	27	23.5%	10	8.7%	2	1.7%
8. This school campuses is kept clean and attractive.	15	13.0%	52	45.2%	26	22.6%	15	13.0%	7	6.1%
9. Schoolwide rules are enforced with fairness by school administrators.	3	2.7%	28	24.8%	18	15.9%	28	24.8%	36	31.9%
10. Principal and assistant principals listen to my concerns.	10	8.8%	40	35.4%	28	24.8%	19	16.8%	16	14.2%
11. Adequate instructional materials are available in the school.	8	7.3%	54	49.1%	27	24.5%	15	13.6%	6	5.5%
12. Quality leadership is provided by the Superintendent.	5	4.5%	15	13.4%	38	33.9%	27	24.1%	27	24.1%
13. Quality leadership is provided by the School Board.	5	4.4%	15	13.3%	58	51.3%	22	19.5%	13	11.5%

				~						_
		A		В		C		D		F
	Count	Row N %	Count	Row N %	Count	Row N %	Count	Row N %	Count	Row N %
14. Teachers in your school?	37	33.0%	62	55.4%	12	10.7%	1	0.9%	0	0.0%
15. Administrative staff in your school?	12	10.6%	27	23.9%	37	32.7%	14	12.4%	23	20.4%
16. Regional office?	6	5.9%	32	31.4%	47	46.1%	12	11.8%	5	4.9%
17. Transportation Department?	8	7.8%	30	29.4%	50	49.0%	9	8.8%	5	4.9%
18. Curriculum and Instruction department?	12	11.5%	40	38.5%	41	39.4%	7	6.7%	4	3.8%
19. Instructional Technology department?	13	12.9%	37	36.6%	36	35.6%	11	10.9%	4	4.0%
20. Personnel department?	16	15.2%	42	40.0%	43	41.0%	2	1.9%	2	1.9%
21. Choice plan?	2	2.0%	16	15.8%	35	34.7%	24	23.8%	24	23.8%
22. Budget department?	3	2.9%	14	13.5%	39	37.5%	20	19.2%	28	26.9%
23. Auditing department?	5	5.0%	27	27.0%	58	58.0%	7	7.0%	3	3.0%
24. MIS department?	6	6.5%	25	26.9%	55	59.1%	4	4.3%	3	3.2%
25. Office of Professional Standards?	5	5.2%	26	27.1%	50	52.1%	10	10.4%	5	5.2%
26. School Board in Pinellas County?	3	2.8%	23	21.5%	51	47.7%	18	16.8%	12	11.2%

	Ve	ry Well		Well	Unsatis	sfactorily	Very Unsatisfactorily	
	Count	Row N %	Count	Row N %	Count	Row N %	Count	Row N %
27. If you're school was included in year one of the "refresh" how well did the process go at your school?	7	9.6%	45	61.6%	16	21.9%	5	6.8%

	Very 1	Extensively	Exte	ensively	Som	newhat	Not At All	
	Count	Row N %	Count	Row N %	Count	Row N %	Count	Row N %
28. To what extent does your school use currently available technology	6	5.5%	47	43.1%	56	51.4%	0	0.0%
29. Is the behavior of your students on campus better?	2	1.9%	23	21.9%	60	57.1%	20	19.0%
30. To what extent has faculty and staff morale improved on your campus?	0	0.0%	6	5.8%	33	31.7%	65	62.5%

50	SCHOOL	OSCEOLA MID	Count 36
----	--------	-------------	-------------

	Stron	igly Agree	A	gree	Ne	utral	Γ	Disagree	Strongl	y Disagree
	Count	Row N %	Count	Row N %	Count	Row N %	Count	Row N %	Count	Row N %
1. Teachers set high, appropriate, and achievable goals for each student.	20	55.6%	13	36.1%	2	5.6%	1	2.8%	0	0.0%
2. School personnel sent good example for students at this school.	17	47.2%	15	41.7%	3	8.3%	1	2.8%	0	0.0%
3. An atmosphere of respect, trust, and pride towards adult exists and this school.	15	41.7%	13	36.1%	5	13.9%	2	5.6%	1	2.8%
4. There is open communication among parents/guardians, faculty and administrators.	15	41.7%	13	36.1%	4	11.1%	3	8.3%	1	2.8%
5. Teachers and administrators work well together at this school.	18	50.0%	11	30.6%	2	5.6%	4	11.1%	1	2.8%
6. We have fully implemented Professional Learning Communities.	11	30.6%	15	41.7%	7	19.4%	1	2.8%	2	5.6%
7. This school campus safe.	21	58.3%	12	33.3%	3	8.3%	0	0.0%	0	0.0%
8. This school campuses is kept clean and attractive.	31	86.1%	5	13.9%	0	0.0%	0	0.0%	0	0.0%
9. Schoolwide rules are enforced with fairness by school administrators.	11	30.6%	17	47.2%	3	8.3%	4	11.1%	1	2.8%
10. Principal and assistant principals listen to my concerns.	17	47.2%	10	27.8%	5	13.9%	4	11.1%	0	0.0%
11. Adequate instructional materials are available in the school.	14	40.0%	14	40.0%	7	20.0%	0	0.0%	0	0.0%
12. Quality leadership is provided by the Superintendent.	0	0.0%	7	21.2%	5	15.2%	7	21.2%	14	42.4%
13. Quality leadership is provided by the School Board.	2	5.9%	10	29.4%	11	32.4%	5	14.7%	6	17.6%

		A		В		С		D		F
	Count	Row N %								
14. Teachers in your school?	26	74.3%	8	22.9%	1	2.9%	0	0.0%	0	0.0%
15. Administrative staff in your school?	23	63.9%	6	16.7%	4	11.1%	1	2.8%	2	5.6%
16. Regional office?	4	12.1%	14	42.4%	8	24.2%	6	18.2%	1	3.0%
17. Transportation Department?	2	5.7%	19	54.3%	9	25.7%	3	8.6%	2	5.7%
18. Curriculum and Instruction department?	6	18.8%	17	53.1%	6	18.8%	2	6.3%	1	3.1%
19. Instructional Technology department?	10	30.3%	16	48.5%	4	12.1%	2	6.1%	1	3.0%
20. Personnel department?	8	24.2%	14	42.4%	10	30.3%	0	0.0%	1	3.0%
21. Choice plan?	3	9.4%	4	12.5%	16	50.0%	6	18.8%	3	9.4%
22. Budget department?	0	0.0%	6	17.6%	9	26.5%	9	26.5%	10	29.4%
23. Auditing department?	2	7.4%	7	25.9%	16	59.3%	1	3.7%	1	3.7%
24. MIS department?	2	7.4%	7	25.9%	16	59.3%	0	0.0%	2	7.4%
25. Office of Professional Standards?	3	10.0%	10	33.3%	13	43.3%	3	10.0%	1	3.3%
26. School Board in Pinellas County?	3	9.1%	7	21.2%	12	36.4%	6	18.2%	5	15.2%

	Ve	ry Well	V	Vell	Unsatis	sfactorily	Very Unsatisfactorily	
	Count	Row N %	Count	Row N %	Count	Row N %	Count	Row N %
27. If you're school was included in year one of the "refresh" how well did the process go at your school?	11	37.9%	15	51.7%	2	6.9%	1	3.4%

	Very I	Very Extensively		ensively	Som	ewhat	Not At All	
	Count	Row N %	Count	Row N %	Count	Row N %	Count	Row N %
28. To what extent does your school use currently available technology	20	55.6%	15	41.7%	1	2.8%	0	0.0%
29. Is the behavior of your students on campus better?	2	5.6%	17	47.2%	14	38.9%	3	8.3%
30. To what extent has faculty and staff morale improved on your campus?	3	8.6%	8	22.9%	12	34.3%	12	34.3%

|--|

	Stron	igly Agree	A	gree	Ne	utral	D)isagree	Strongl	y Disagree
	Count	Row N %	Count	Row N %	Count	Row N %	Count	Row N %	Count	Row N %
1. Teachers set high, appropriate, and achievable goals for each student.	50	87.7%	7	12.3%	0	0.0%	0	0.0%	0	0.0%
2. School personnel sent good example for students at this school.	53	91.4%	5	8.6%	0	0.0%	0	0.0%	0	0.0%
3. An atmosphere of respect, trust, and pride towards adult exists and this school.	32	55.2%	22	37.9%	1	1.7%	2	3.4%	1	1.7%
4. There is open communication among parents/guardians, faculty and administrators.	33	57.9%	18	31.6%	4	7.0%	1	1.8%	1	1.8%
5. Teachers and administrators work well together at this school.	33	56.9%	17	29.3%	6	10.3%	1	1.7%	1	1.7%
6. We have fully implemented Professional Learning Communities.	40	70.2%	14	24.6%	2	3.5%	0	0.0%	1	1.8%
7. This school campus safe.	49	84.5%	8	13.8%	0	0.0%	1	1.7%	0	0.0%
8. This school campuses is kept clean and attractive.	44	77.2%	8	14.0%	1	1.8%	4	7.0%	0	0.0%
9. Schoolwide rules are enforced with fairness by school administrators.	33	56.9%	21	36.2%	2	3.4%	1	1.7%	1	1.7%
10. Principal and assistant principals listen to my concerns.	40	69.0%	12	20.7%	4	6.9%	1	1.7%	1	1.7%
11. Adequate instructional materials are available in the school.	34	59.6%	19	33.3%	2	3.5%	1	1.8%	1	1.8%
12. Quality leadership is provided by the Superintendent.	5	9.3%	19	35.2%	22	40.7%	6	11.1%	2	3.7%
13. Quality leadership is provided by the School Board.	6	11.3%	16	30.2%	24	45.3%	7	13.2%	0	0.0%

		A		В		C		D		F
	Count	Row N %								
14. Teachers in your school?	54	93.1%	4	6.9%	0	0.0%	0	0.0%	0	0.0%
15. Administrative staff in your school?	46	80.7%	9	15.8%	1	1.8%	1	1.8%	0	0.0%
16. Regional office?	17	34.0%	24	48.0%	9	18.0%	0	0.0%	0	0.0%
17. Transportation Department?	11	21.6%	22	43.1%	17	33.3%	1	2.0%	0	0.0%
18. Curriculum and Instruction department?	16	32.7%	23	46.9%	10	20.4%	0	0.0%	0	0.0%
19. Instructional Technology department?	22	43.1%	20	39.2%	9	17.6%	0	0.0%	0	0.0%
20. Personnel department?	11	22.4%	25	51.0%	11	22.4%	1	2.0%	1	2.0%
21. Choice plan?	3	6.1%	9	18.4%	21	42.9%	10	20.4%	6	12.2%
22. Budget department?	5	11.1%	13	28.9%	18	40.0%	7	15.6%	2	4.4%
23. Auditing department?	7	17.1%	20	48.8%	14	34.1%	0	0.0%	0	0.0%
24. MIS department?	5	13.9%	17	47.2%	14	38.9%	0	0.0%	0	0.0%
25. Office of Professional Standards?	10	22.7%	21	47.7%	13	29.5%	0	0.0%	0	0.0%
26. School Board in Pinellas County?	8	15.4%	18	34.6%	22	42.3%	4	7.7%	0	0.0%

	Ve	Very Well		Well			Very Unsatisfactorily	
	Count	Row N %	Count	Row N %	Count	Row N %	Count	Row N %
27. If you're school was included in year one of the "refresh" how well did the process go at your school?	28	52.8%	24	45.3%	0	0.0%	1	1.9%

	Very l	Extensively	Exte	ensively	Som	ewhat	Not At All	
	Count	Row N %	Count	Row N %	Count	Row N %	Count	Row N %
28. To what extent does your school use currently available technology	28	49.1%	26	45.6%	3	5.3%	0	0.0%
29. Is the behavior of your students on campus better?	5	8.9%	28	50.0%	19	33.9%	4	7.1%
30. To what extent has faculty and staff morale improved on your campus?	3	5.6%	24	44.4%	12	22.2%	15	27.8%

SCHOOL CURTIS FUND ELEM $\frac{Count}{31}$
--

	Stron	igly Agree	A	gree	Ne	utral	D)isagree	Strongl	y Disagree
	Count	Row N %	Count	Row N %	Count	Row N %	Count	Row N %	Count	Row N %
1. Teachers set high, appropriate, and achievable goals for each student.	24	77.4%	7	22.6%	0	0.0%	0	0.0%	0	0.0%
2. School personnel sent good example for students at this school.	25	80.6%	6	19.4%	0	0.0%	0	0.0%	0	0.0%
3. An atmosphere of respect, trust, and pride towards adult exists and this school.	19	61.3%	12	38.7%	0	0.0%	0	0.0%	0	0.0%
4. There is open communication among parents/guardians, faculty and administrators.	21	70.0%	8	26.7%	1	3.3%	0	0.0%	0	0.0%
5. Teachers and administrators work well together at this school.	21	67.7%	8	25.8%	2	6.5%	0	0.0%	0	0.0%
6. We have fully implemented Professional Learning Communities.	22	71.0%	8	25.8%	0	0.0%	1	3.2%	0	0.0%
7. This school campus safe.	21	67.7%	6	19.4%	3	9.7%	0	0.0%	1	3.2%
8. This school campuses is kept clean and attractive.	21	67.7%	7	22.6%	2	6.5%	1	3.2%	0	0.0%
9. Schoolwide rules are enforced with fairness by school administrators.	16	51.6%	12	38.7%	3	9.7%	0	0.0%	0	0.0%
10. Principal and assistant principals listen to my concerns.	22	71.0%	7	22.6%	2	6.5%	0	0.0%	0	0.0%
11. Adequate instructional materials are available in the school.	20	69.0%	9	31.0%	0	0.0%	0	0.0%	0	0.0%
12. Quality leadership is provided by the Superintendent.	2	7.1%	14	50.0%	7	25.0%	3	10.7%	2	7.1%
13. Quality leadership is provided by the School Board.	3	10.7%	13	46.4%	9	32.1%	3	10.7%	0	0.0%

		A		В		C		n		F
	Count	Row N %	Count	Row N %	Count	Row N %	Count	Row N %	Count	Row N %
14. Teachers in your school?	26	83.9%	5	16.1%	0	0.0%	0	0.0%	0	0.0%
15. Administrative staff in your school?	24	77.4%	6	19.4%	1	3.2%	0	0.0%	0	0.0%
16. Regional office?	9	42.9%	7	33.3%	5	23.8%	0	0.0%	0	0.0%
17. Transportation Department?	4	26.7%	6	40.0%	4	26.7%	1	6.7%	0	0.0%
18. Curriculum and Instruction department?	12	48.0%	8	32.0%	5	20.0%	0	0.0%	0	0.0%
19. Instructional Technology department?	12	52.2%	8	34.8%	3	13.0%	0	0.0%	0	0.0%
20. Personnel department?	8	40.0%	9	45.0%	3	15.0%	0	0.0%	0	0.0%
21. Choice plan?	1	5.3%	10	52.6%	4	21.1%	1	5.3%	3	15.8%
22. Budget department?	3	13.6%	4	18.2%	6	27.3%	8	36.4%	1	4.5%
23. Auditing department?	5	31.3%	4	25.0%	6	37.5%	0	0.0%	1	6.3%
24. MIS department?	2	16.7%	6	50.0%	3	25.0%	0	0.0%	1	8.3%
25. Office of Professional Standards?	4	25.0%	5	31.3%	6	37.5%	0	0.0%	1	6.3%
26. School Board in Pinellas County?	3	12.5%	9	37.5%	9	37.5%	3	12.5%	0	0.0%

	Very Well				Well		Unsatis	sfactorily	Very Unsatisfactorily	
	Count	Row N %	Count	Row N %	Count	Row N %	Count	Row N %		
27. If you're school was included in year one of the "refresh" how well did the process go at your school?	12	63.2%	7	36.8%	0	0.0%	0	0.0%		

	Very 1	Very Extensively		ensively	Som	ewhat	No	ot At All
	Count	Row N %	Count	Row N %	Count	Row N %	Count	Row N %
28. To what extent does your school use currently available technology	6	20.0%	15	50.0%	9	30.0%	0	0.0%
29. Is the behavior of your students on campus better?	4	17.4%	11	47.8%	7	30.4%	1	4.3%
30. To what extent has faculty and staff morale improved on your campus?	0	0.0%	10	45.5%	10	45.5%	2	9.1%

TOUTON	PALM HARBOR	Count
SCHOOL	ELEM	46

	Stron	igly Agree	A	gree	Ne	utral	D)isagree	Strongl	y Disagree
	Count	Row N %	Count	Row N %	Count	Row N %	Count	Row N %	Count	Row N %
1. Teachers set high, appropriate, and achievable goals for each student.	20	45.5%	23	52.3%	1	2.3%	0	0.0%	0	0.0%
2. School personnel sent good example for students at this school.	16	34.8%	26	56.5%	3	6.5%	1	2.2%	0	0.0%
3. An atmosphere of respect, trust, and pride towards adult exists and this school.	10	22.7%	25	56.8%	7	15.9%	2	4.5%	0	0.0%
4. There is open communication among parents/guardians, faculty and administrators.	12	26.7%	22	48.9%	10	22.2%	1	2.2%	0	0.0%
5. Teachers and administrators work well together at this school.	12	26.7%	23	51.1%	7	15.6%	2	4.4%	1	2.2%
6. We have fully implemented Professional Learning Communities.	5	11.6%	19	44.2%	12	27.9%	7	16.3%	0	0.0%
7. This school campus safe.	18	40.0%	20	44.4%	6	13.3%	1	2.2%	0	0.0%
8. This school campuses is kept clean and attractive.	15	32.6%	19	41.3%	12	26.1%	0	0.0%	0	0.0%
9. Schoolwide rules are enforced with fairness by school administrators.	16	34.8%	19	41.3%	8	17.4%	2	4.3%	1	2.2%
10. Principal and assistant principals listen to my concerns.	19	41.3%	17	37.0%	8	17.4%	0	0.0%	2	4.3%
11. Adequate instructional materials are available in the school.	13	29.5%	23	52.3%	5	11.4%	3	6.8%	0	0.0%
12. Quality leadership is provided by the Superintendent.	6	13.3%	14	31.1%	12	26.7%	8	17.8%	5	11.1%
13. Quality leadership is provided by the School Board.	3	6.7%	12	26.7%	19	42.2%	9	20.0%	2	4.4%

		A		В		C		D		F
	Count	Row N %								
14. Teachers in your school?	24	52.2%	20	43.5%	2	4.3%	0	0.0%	0	0.0%
15. Administrative staff in your school?	17	37.8%	19	42.2%	6	13.3%	3	6.7%	0	0.0%
16. Regional office?	7	16.3%	25	58.1%	9	20.9%	2	4.7%	0	0.0%
17. Transportation Department?	3	6.8%	15	34.1%	16	36.4%	7	15.9%	3	6.8%
18. Curriculum and Instruction department?	17	38.6%	18	40.9%	9	20.5%	0	0.0%	0	0.0%
19. Instructional Technology department?	6	13.3%	18	40.0%	19	42.2%	0	0.0%	2	4.4%
20. Personnel department?	11	24.4%	27	60.0%	5	11.1%	2	4.4%	0	0.0%
21. Choice plan?	3	7.3%	5	12.2%	10	24.4%	14	34.1%	9	22.0%
22. Budget department?	0	0.0%	8	19.0%	22	52.4%	8	19.0%	4	9.5%
23. Auditing department?	2	5.0%	15	37.5%	20	50.0%	2	5.0%	1	2.5%
24. MIS department?	0	0.0%	11	31.4%	18	51.4%	4	11.4%	2	5.7%
25. Office of Professional Standards?	2	5.0%	20	50.0%	14	35.0%	4	10.0%	0	0.0%
26. School Board in Pinellas County?	1	2.3%	11	25.6%	19	44.2%	11	25.6%	1	2.3%

	Ve	ry Well	Well		Unsatisfactorily		Very Unsatisfactoril	
	Count	Row N %	Count	Row N %	Count	Row N %	Count	Row N %
27. If you're school was included in year one of the "refresh" how well did the process go at	1	3.8%	17	65.4%	7	26.9%	1	3.8%
your school?								

	Very l	Extensively	Exte	ensively	Son	ewhat	No	ot At All
	Count	Row N %	Count	Row N %	Count	Row N %	Count	Row N %
28. To what extent does your school use currently available technology	7	18.9%	18	48.6%	12	32.4%	0	0.0%
29. Is the behavior of your students on campus better?	1	2.6%	15	39.5%	19	50.0%	3	7.9%
30. To what extent has faculty and staff morale improved on your campus?	1	2.6%	10	26.3%	17	44.7%	10	26.3%

|--|

	Stron	gly Agree	A	gree	Ne	eutral	Г	Disagree	Strongl	v Disagree
	Count	Row N %	Count	Row N %	Count	Row N %	Count	Row N %	Count	Row N %
1. Teachers set high, appropriate, and achievable goals for each student.	51	55.4%	39	42.4%	2	2.2%	0	0.0%	0	0.0%
2. School personnel sent good example for students at this school.	53	57.0%	35	37.6%	4	4.3%	1	1.1%	0	0.0%
3. An atmosphere of respect, trust, and pride towards adult exists and this school.	29	31.5%	42	45.7%	15	16.3%	6	6.5%	0	0.0%
4. There is open communication among parents/guardians, faculty and administrators.	28	30.4%	42	45.7%	13	14.1%	8	8.7%	1	1.1%
5. Teachers and administrators work well together at this school.	34	37.0%	45	48.9%	11	12.0%	2	2.2%	0	0.0%
6. We have fully implemented Professional Learning Communities.	29	31.2%	43	46.2%	13	14.0%	5	5.4%	3	3.2%
7. This school campus safe.	48	51.6%	37	39.8%	4	4.3%	3	3.2%	1	1.1%
8. This school campuses is kept clean and attractive.	43	46.7%	36	39.1%	1	1.1%	10	10.9%	2	2.2%
9. Schoolwide rules are enforced with fairness by school administrators.	26	27.7%	38	40.4%	17	18.1%	12	12.8%	1	1.1%
10. Principal and assistant principals listen to my concerns.	39	41.5%	39	41.5%	10	10.6%	5	5.3%	1	1.1%
11. Adequate instructional materials are available in the school.	30	32.6%	46	50.0%	9	9.8%	6	6.5%	1	1.1%
12. Quality leadership is provided by the Superintendent.	9	9.6%	14	14.9%	26	27.7%	26	27.7%	19	20.2%
13. Quality leadership is provided by the School Board.	7	7.4%	15	16.0%	31	33.0%	25	26.6%	16	17.0%

		A		В		C		D		F
	Count	Row N %								
14. Teachers in your school?	63	67.7%	28	30.1%	1	1.1%	1	1.1%	0	0.0%
15. Administrative staff in your school?	42	45.7%	35	38.0%	12	13.0%	3	3.3%	0	0.0%
16. Regional office?	15	17.9%	24	28.6%	34	40.5%	9	10.7%	2	2.4%
17. Transportation Department?	9	10.3%	30	34.5%	31	35.6%	7	8.0%	10	11.5%
18. Curriculum and Instruction department?	18	21.2%	34	40.0%	19	22.4%	12	14.1%	2	2.4%
19. Instructional Technology department?	20	23.8%	38	45.2%	20	23.8%	6	7.1%	0	0.0%
20. Personnel department?	16	19.3%	42	50.6%	20	24.1%	4	4.8%	1	1.2%
21. Choice plan?	2	2.2%	8	9.0%	28	31.5%	23	25.8%	28	31.5%
22. Budget department?	3	3.3%	9	10.0%	22	24.4%	23	25.6%	33	36.7%
23. Auditing department?	5	5.9%	19	22.4%	40	47.1%	9	10.6%	12	14.1%
24. MIS department?	8	10.4%	16	20.8%	44	57.1%	3	3.9%	6	7.8%
25. Office of Professional Standards?	9	10.6%	29	34.1%	38	44.7%	4	4.7%	5	5.9%
26. School Board in Pinellas County?	4	4.5%	14	15.7%	34	38.2%	21	23.6%	16	18.0%

	Ve	ry Well	1	Vell	Unsatis	sfactorily	Very U	nsatisfactorily
	Count	Row N %	Count	Row N %	Count	Row N %	Count	Row N %
27. If you're school was included in year one of the "refresh" how well did the process go at your school?	12	17.9%	46	68.7%	8	11.9%	1	1.5%

	Very I	Extensively	Exte	nsively	Son	ewhat	No	ot At All
	Count	Row N %	Count	Row N %	Count	Row N %	Count	Row N %
28. To what extent does your school use currently available technology	21	23.3%	41	45.6%	26	28.9%	2	2.2%
29. Is the behavior of your students on campus better?	7	8.0%	34	39.1%	35	40.2%	11	12.6%
30. To what extent has faculty and staff morale improved on your campus?	1	1.2%	13	15.3%	33	38.8%	38	44.7%

TOUTON	SANDERS EXCEP.	Count
SCHOOL	CTR	86

	Stron	igly Agree	A	gree	Ne	eutral	D	Disagree	Strongl	y Disagree
	Count	Row N %	Count	Row N %	Count	Row N %	Count	Row N %	Count	Row N %
1. Teachers set high, appropriate, and achievable goals for each student.	22	26.5%	40	48.2%	16	19.3%	5	6.0%	0	0.0%
2. School personnel sent good example for students at this school.	15	17.4%	47	54.7%	18	20.9%	5	5.8%	1	1.2%
3. An atmosphere of respect, trust, and pride towards adult exists and this school.	6	7.1%	26	31.0%	28	33.3%	11	13.1%	13	15.5%
4. There is open communication among parents/guardians, faculty and administrators.	11	13.3%	37	44.6%	18	21.7%	13	15.7%	4	4.8%
5. Teachers and administrators work well together at this school.	10	11.9%	37	44.0%	25	29.8%	7	8.3%	5	6.0%
6. We have fully implemented Professional Learning Communities.	22	26.2%	42	50.0%	12	14.3%	7	8.3%	1	1.2%
7. This school campus safe.	12	14.3%	33	39.3%	20	23.8%	13	15.5%	6	7.1%
8. This school campuses is kept clean and attractive.	30	35.3%	45	52.9%	5	5.9%	4	4.7%	1	1.2%
9. Schoolwide rules are enforced with fairness by school administrators.	14	16.3%	26	30.2%	16	18.6%	18	20.9%	12	14.0%
10. Principal and assistant principals listen to my concerns.	24	27.9%	35	40.7%	14	16.3%	8	9.3%	5	5.8%
11. Adequate instructional materials are available in the school.	33	38.8%	33	38.8%	19	22.4%	0	0.0%	0	0.0%
12. Quality leadership is provided by the Superintendent.	5	6.0%	10	11.9%	29	34.5%	25	29.8%	15	17.9%
13. Quality leadership is provided by the School Board.	5	5.9%	20	23.5%	34	40.0%	20	23.5%	6	7.1%

				T		a				_
		A		В		C		D		F .
	Count	Row N %	Count	Row N %	Count	Row N %	Count	Row N %	Count	Row N %
14. Teachers in your school?	30	35.3%	31	36.5%	23	27.1%	1	1.2%	0	0.0%
15. Administrative staff in your school?	23	26.7%	29	33.7%	22	25.6%	9	10.5%	3	3.5%
16. Regional office?	9	11.4%	22	27.8%	37	46.8%	7	8.9%	4	5.1%
17. Transportation Department?	12	14.3%	27	32.1%	30	35.7%	13	15.5%	2	2.4%
18. Curriculum and Instruction department?	27	33.3%	31	38.3%	20	24.7%	3	3.7%	0	0.0%
19. Instructional Technology department?	28	34.1%	29	35.4%	18	22.0%	5	6.1%	2	2.4%
20. Personnel department?	18	21.7%	31	37.3%	28	33.7%	4	4.8%	2	2.4%
21. Choice plan?	2	2.5%	13	16.3%	36	45.0%	18	22.5%	11	13.8%
22. Budget department?	2	2.4%	15	18.3%	27	32.9%	15	18.3%	23	28.0%
23. Auditing department?	4	5.2%	22	28.6%	36	46.8%	11	14.3%	4	5.2%
24. MIS department?	8	10.5%	20	26.3%	40	52.6%	6	7.9%	2	2.6%
25. Office of Professional Standards?	12	15.2%	26	32.9%	33	41.8%	6	7.6%	2	2.5%
26. School Board in Pinellas County?	5	6.1%	17	20.7%	35	42.7%	17	20.7%	8	9.8%

	Ve	ry Well	7	Vell	Unsatis	sfactorily	Very Unsa	tisfactorily
	Count	Row N %	Count	Row N %	Count	Row N %	Count	Row N %
27. If you're school was included in year one of the "refresh" how well did the process go at your school?	15	23.8%	32	50.8%	9	14.3%	7	11.1%

	Very l	Extensively	Exte	nsively	Som	ewhat	No	ot At All
	Count	Row N %	Count	Row N %	Count	Row N %	Count	Row N %
28. To what extent does your school use currently available technology	7	8.8%	41	51.3%	30	37.5%	2	2.5%
29. Is the behavior of your students on campus better?	4	4.9%	18	22.0%	37	45.1%	23	28.0%
30. To what extent has faculty and staff morale improved on your campus?	4	5.1%	19	24.1%	31	39.2%	25	31.6%

SCHOOL	PASADENA FUND	Count
SCHOOL	ELEM	35

	Stron	gly Agree	A	gree	Ne	utral	D)isagree	Strongl	y Disagree
	Count	Row N %	Count	Row N %	Count	Row N %	Count	Row N %	Count	Row N %
1. Teachers set high, appropriate, and achievable goals for each student.	34	97.1%	0	0.0%	1	2.9%	0	0.0%	0	0.0%
2. School personnel sent good example for students at this school.	33	94.3%	2	5.7%	0	0.0%	0	0.0%	0	0.0%
3. An atmosphere of respect, trust, and pride towards adult exists and this school.	24	68.6%	10	28.6%	1	2.9%	0	0.0%	0	0.0%
4. There is open communication among parents/guardians, faculty and administrators.	24	68.6%	11	31.4%	0	0.0%	0	0.0%	0	0.0%
5. Teachers and administrators work well together at this school.	21	60.0%	12	34.3%	2	5.7%	0	0.0%	0	0.0%
6. We have fully implemented Professional Learning Communities.	26	74.3%	9	25.7%	0	0.0%	0	0.0%	0	0.0%
7. This school campus safe.	24	70.6%	9	26.5%	1	2.9%	0	0.0%	0	0.0%
8. This school campuses is kept clean and attractive.	25	71.4%	9	25.7%	0	0.0%	1	2.9%	0	0.0%
9. Schoolwide rules are enforced with fairness by school administrators.	23	67.6%	11	32.4%	0	0.0%	0	0.0%	0	0.0%
10. Principal and assistant principals listen to my concerns.	25	73.5%	8	23.5%	1	2.9%	0	0.0%	0	0.0%
11. Adequate instructional materials are available in the school.	19	55.9%	13	38.2%	1	2.9%	1	2.9%	0	0.0%
12. Quality leadership is provided by the Superintendent.	1	2.9%	14	41.2%	8	23.5%	9	26.5%	2	5.9%
13. Quality leadership is provided by the School Board.	0	0.0%	15	44.1%	13	38.2%	5	14.7%	1	2.9%

		A		В		С		D		F
	Count	Row N %								
14. Teachers in your school?	33	94.3%	2	5.7%	0	0.0%	0	0.0%	0	0.0%
15. Administrative staff in your school?	29	82.9%	5	14.3%	1	2.9%	0	0.0%	0	0.0%
16. Regional office?	10	29.4%	18	52.9%	5	14.7%	1	2.9%	0	0.0%
17. Transportation Department?	1	4.3%	8	34.8%	13	56.5%	1	4.3%	0	0.0%
18. Curriculum and Instruction department?	9	26.5%	13	38.2%	11	32.4%	1	2.9%	0	0.0%
19. Instructional Technology department?	5	15.2%	17	51.5%	9	27.3%	1	3.0%	1	3.0%
20. Personnel department?	7	25.0%	12	42.9%	8	28.6%	1	3.6%	0	0.0%
21. Choice plan?	2	6.3%	6	18.8%	16	50.0%	6	18.8%	2	6.3%
22. Budget department?	1	3.3%	3	10.0%	12	40.0%	6	20.0%	8	26.7%
23. Auditing department?	3	12.5%	8	33.3%	13	54.2%	0	0.0%	0	0.0%
24. MIS department?	2	7.1%	15	53.6%	11	39.3%	0	0.0%	0	0.0%
25. Office of Professional Standards?	6	21.4%	10	35.7%	12	42.9%	0	0.0%	0	0.0%
26. School Board in Pinellas County?	0	0.0%	14	43.8%	11	34.4%	6	18.8%	1	3.1%

	Ve	ry Well	Well		Unsatisfactorily		Very Unsatisfactorily	
	Count	Row N %	Count	Row N %	Count	Row N %	Count	Row N %
27. If you're school was included in year one of the "refresh" how well did the process go at	5	15.2%	22	66.7%	6	18.2%	0	0.0%
your school?	_						_	

	Very l	Extensively	Extensively		Somewhat		No	ot At All
	Count	Row N %	Count	Row N %	Count	Row N %	Count	Row N %
28. To what extent does your school use currently available technology	8	23.5%	18	52.9%	8	23.5%	0	0.0%
29. Is the behavior of your students on campus better?	8	22.9%	19	54.3%	8	22.9%	0	0.0%
30. To what extent has faculty and staff morale improved on your campus?	5	15.2%	16	48.5%	5	15.2%	7	21.2%

|--|

	Stron	gly Agree	A	gree	Ne	eutral	D	Disagree	Strongl	y Disagree
	Count	Row N %	Count	Row N %	Count	Row N %	Count	Row N %	Count	Row N %
1. Teachers set high, appropriate, and achievable goals for each student.	21	42.9%	24	49.0%	2	4.1%	2	4.1%	0	0.0%
2. School personnel sent good example for students at this school.	19	39.6%	21	43.8%	6	12.5%	2	4.2%	0	0.0%
3. An atmosphere of respect, trust, and pride towards adult exists and this school.	5	10.2%	22	44.9%	5	10.2%	14	28.6%	3	6.1%
4. There is open communication among parents/guardians, faculty and administrators.	10	20.4%	26	53.1%	4	8.2%	8	16.3%	1	2.0%
5. Teachers and administrators work well together at this school.	10	20.8%	18	37.5%	13	27.1%	6	12.5%	1	2.1%
6. We have fully implemented Professional Learning Communities.	14	28.6%	22	44.9%	8	16.3%	5	10.2%	0	0.0%
7. This school campus safe.	13	26.5%	26	53.1%	4	8.2%	6	12.2%	0	0.0%
8. This school campuses is kept clean and attractive.	27	55.1%	17	34.7%	5	10.2%	0	0.0%	0	0.0%
9. Schoolwide rules are enforced with fairness by school administrators.	7	14.6%	16	33.3%	7	14.6%	17	35.4%	1	2.1%
10. Principal and assistant principals listen to my concerns.	11	22.4%	28	57.1%	6	12.2%	3	6.1%	1	2.0%
11. Adequate instructional materials are available in the school.	11	22.4%	23	46.9%	9	18.4%	6	12.2%	0	0.0%
12. Quality leadership is provided by the Superintendent.	0	0.0%	8	16.3%	17	34.7%	15	30.6%	9	18.4%
13. Quality leadership is provided by the School Board.	1	2.0%	13	26.5%	19	38.8%	11	22.4%	5	10.2%

		A	I	n		C		D	I	T-2
		A		В		U		D		r
	Count	Row N %	Count	Row N %	Count	Row N %	Count	Row N %	Count	Row N %
14. Teachers in your school?	20	40.8%	25	51.0%	4	8.2%	0	0.0%	0	0.0%
15. Administrative staff in your school?	10	21.3%	24	51.1%	9	19.1%	3	6.4%	1	2.1%
16. Regional office?	4	8.9%	15	33.3%	18	40.0%	7	15.6%	1	2.2%
17. Transportation Department?	3	6.5%	22	47.8%	16	34.8%	4	8.7%	1	2.2%
18. Curriculum and Instruction department?	7	15.2%	24	52.2%	13	28.3%	2	4.3%	0	0.0%
19. Instructional Technology department?	10	21.7%	23	50.0%	11	23.9%	2	4.3%	0	0.0%
20. Personnel department?	10	20.8%	18	37.5%	16	33.3%	3	6.3%	1	2.1%
21. Choice plan?	1	2.1%	3	6.4%	27	57.4%	7	14.9%	9	19.1%
22. Budget department?	2	4.3%	5	10.9%	20	43.5%	8	17.4%	11	23.9%
23. Auditing department?	2	4.7%	13	30.2%	25	58.1%	2	4.7%	1	2.3%
24. MIS department?	1	2.4%	15	35.7%	25	59.5%	1	2.4%	0	0.0%
25. Office of Professional Standards?	3	6.7%	21	46.7%	13	28.9%	3	6.7%	5	11.1%
26. School Board in Pinellas County?	3	6.3%	15	31.3%	14	29.2%	8	16.7%	8	16.7%

	Ve	ry Well	Well		Vell Unsatisfactori		Very Unsatisfactor	
	Count	Row N %	Count	Row N %	Count	Row N %	Count	Row N %
27. If you're school was included in year one of the "refresh" how well did the process go at your school?	15	36.6%	24	58.5%	2	4.9%	0	0.0%

	Very l	Extensively	Exte	Extensively		ewhat	No	ot At All
	Count	Row N %	Count	Row N %	Count	Row N %	Count	Row N %
28. To what extent does your school use currently available technology	6	12.2%	21	42.9%	22	44.9%	0	0.0%
29. Is the behavior of your students on campus better?	0	0.0%	7	14.6%	27	56.3%	14	29.2%
30. To what extent has faculty and staff morale improved on your campus?	0	0.0%	7	14.9%	17	36.2%	23	48.9%

|--|

	Strong	gly Agree	A	gree	Ne	utral	Dis	agree	Strong	ly Disagree
	Count	Row N %	Count	Row N %	Count	Row N %	Count	Row N %	Count	Row N %
1. Teachers set high, appropriate, and achievable goals for each student.	44	53.0%	35	42.2%	4	4.8%	0	0.0%	0	0.0%
2. School personnel sent good example for students at this school.	39	47.0%	34	41.0%	9	10.8%	1	1.2%	0	0.0%
3. An atmosphere of respect, trust, and pride towards adult exists and this school.	18	21.7%	37	44.6%	15	18.1%	12	14.5%	1	1.2%
4. There is open communication among parents/guardians, faculty and administrators.	16	19.3%	40	48.2%	14	16.9%	9	10.8%	4	4.8%
5. Teachers and administrators work well together at this school.	18	21.7%	31	37.3%	13	15.7%	15	18.1%	6	7.2%
6. We have fully implemented Professional Learning Communities.	25	31.6%	40	50.6%	13	16.5%	1	1.3%	0	0.0%
7. This school campus safe.	29	35.4%	40	48.8%	10	12.2%	3	3.7%	0	0.0%
8. This school campuses is kept clean and attractive.	13	15.9%	36	43.9%	18	22.0%	13	15.9%	2	2.4%
9. Schoolwide rules are enforced with fairness by school administrators.	28	33.7%	30	36.1%	12	14.5%	10	12.0%	3	3.6%
10. Principal and assistant principals listen to my concerns.	37	44.6%	19	22.9%	14	16.9%	10	12.0%	3	3.6%
11. Adequate instructional materials are available in the school.	31	38.3%	32	39.5%	12	14.8%	6	7.4%	0	0.0%
12. Quality leadership is provided by the Superintendent.	5	6.2%	23	28.4%	32	39.5%	18	22.2%	3	3.7%
13. Quality leadership is provided by the School Board.	5	6.2%	23	28.4%	39	48.1%	14	17.3%	0	0.0%

		A		В		C		D		F
	Count	Row N %								
14. Teachers in your school?	46	55.4%	32	38.6%	5	6.0%	0	0.0%	0	0.0%
15. Administrative staff in your school?	37	45.1%	18	22.0%	13	15.9%	10	12.2%	4	4.9%
16. Regional office?	13	18.3%	26	36.6%	29	40.8%	3	4.2%	0	0.0%
17. Transportation Department?	12	15.8%	33	43.4%	25	32.9%	6	7.9%	0	0.0%
18. Curriculum and Instruction department?	22	30.1%	37	50.7%	12	16.4%	2	2.7%	0	0.0%
19. Instructional Technology department?	26	36.1%	24	33.3%	20	27.8%	2	2.8%	0	0.0%
20. Personnel department?	24	31.2%	34	44.2%	16	20.8%	1	1.3%	2	2.6%
21. Choice plan?	5	6.7%	22	29.3%	34	45.3%	7	9.3%	7	9.3%
22. Budget department?	5	6.9%	11	15.3%	36	50.0%	7	9.7%	13	18.1%
23. Auditing department?	7	11.9%	19	32.2%	29	49.2%	1	1.7%	3	5.1%
24. MIS department?	8	16.3%	16	32.7%	23	46.9%	2	4.1%	0	0.0%
25. Office of Professional Standards?	13	20.3%	25	39.1%	25	39.1%	1	1.6%	0	0.0%
26. School Board in Pinellas County?	7	8.8%	29	36.3%	28	35.0%	13	16.3%	3	3.8%

	Ver	y Well	Well		Unsatisfactorily		Very Unsatisfactor	
	Count	Row N %	Count	Row N %	Count	Row N %	Count	Row N %
27. If you're school was included in year one of the "refresh" how well did the process go at your school?	14	24.6%	35	61.4%	8	14.0%	0	0.0%

	Very E	xtensively	Extensively		Somewhat		Not	At All
	Count	Row N %	Count	Row N %	Count	Row N %	Count	Row N %
28. To what extent does your school use currently available technology	27	34.2%	39	49.4%	13	16.5%	0	0.0%
29. Is the behavior of your students on campus better?	4	5.5%	28	38.4%	35	47.9%	6	8.2%
30. To what extent has faculty and staff morale improved on your campus?	5	6.7%	23	30.7%	21	28.0%	26	34.7%

SCHOOL	SEMINOLE	Count
SCHOOL	VOCATIONAL ED	8

	Strons	gly Agree	A	gree	Ne	utral	Dis	agree	Strongly Disagree	
	Count	Row N %	Count	Row N %	Count	Row N %	Count	Row N %	Count	Row N %
1. Teachers set high, appropriate, and achievable goals for each student.	2	28.6%	5	71.4%	0	0.0%	0	0.0%	0	0.0%
2. School personnel sent good example for students at this school.	3	37.5%	5	62.5%	0	0.0%	0	0.0%	0	0.0%
3. An atmosphere of respect, trust, and pride towards adult exists and this school.	1	12.5%	5	62.5%	2	25.0%	0	0.0%	0	0.0%
4. There is open communication among parents/guardians, faculty and administrators.	2	25.0%	2	25.0%	3	37.5%	1	12.5%	0	0.0%
5. Teachers and administrators work well together at this school.	0	0.0%	1	14.3%	3	42.9%	2	28.6%	1	14.3%
6. We have fully implemented Professional Learning Communities.	1	14.3%	3	42.9%	2	28.6%	1	14.3%	0	0.0%
7. This school campus safe.	3	37.5%	5	62.5%	0	0.0%	0	0.0%	0	0.0%
8. This school campuses is kept clean and attractive.	7	87.5%	1	12.5%	0	0.0%	0	0.0%	0	0.0%
9. Schoolwide rules are enforced with fairness by school administrators.	1	14.3%	2	28.6%	3	42.9%	1	14.3%	0	0.0%
10. Principal and assistant principals listen to my concerns.	2	28.6%	2	28.6%	1	14.3%	1	14.3%	1	14.3%
11. Adequate instructional materials are available in the school.	1	20.0%	2	40.0%	0	0.0%	1	20.0%	1	20.0%
12. Quality leadership is provided by the Superintendent.	0	0.0%	0	0.0%	2	28.6%	4	57.1%	1	14.3%
13. Quality leadership is provided by the School Board.	0	0.0%	1	14.3%	3	42.9%	2	28.6%	1	14.3%

		A		В		C		D		F
	Count	Row N %								
14. Teachers in your school?	3	37.5%	4	50.0%	1	12.5%	0	0.0%	0	0.0%
15. Administrative staff in your school?	1	12.5%	1	12.5%	2	25.0%	4	50.0%	0	0.0%
16. Regional office?	2	28.6%	2	28.6%	2	28.6%	1	14.3%	0	0.0%
17. Transportation Department?	1	16.7%	3	50.0%	2	33.3%	0	0.0%	0	0.0%
18. Curriculum and Instruction department?	1	20.0%	2	40.0%	2	40.0%	0	0.0%	0	0.0%
19. Instructional Technology department?	1	20.0%	1	20.0%	3	60.0%	0	0.0%	0	0.0%
20. Personnel department?	1	16.7%	4	66.7%	1	16.7%	0	0.0%	0	0.0%
21. Choice plan?	0	0.0%	0	0.0%	2	50.0%	2	50.0%	0	0.0%
22. Budget department?	1	16.7%	0	0.0%	1	16.7%	4	66.7%	0	0.0%
23. Auditing department?	1	20.0%	1	20.0%	3	60.0%	0	0.0%	0	0.0%
24. MIS department?	0	0.0%	2	50.0%	2	50.0%	0	0.0%	0	0.0%
25. Office of Professional Standards?	1	16.7%	2	33.3%	2	33.3%	1	16.7%	0	0.0%
26. School Board in Pinellas County?	0	0.0%	1	14.3%	3	42.9%	2	28.6%	1	14.3%

	Ver	y Well Well			Unsatis	sfactorily	Very Unsatisfactor	
	Count	Row N %	Count	Row N %	Count	Row N %	Count	Row N %
27. If you're school was included in year one of the "refresh" how well did the process go at	1	14.3%	4	57.1%	2	28.6%	0	0.0%
vour school?	_			****				

	Very E	Very Extensively		Extensively		Somewhat		At All
	Count	Row N %	Count	Row N %	Count	Row N %	Count	Row N %
28. To what extent does your school use currently available technology	1	14.3%	4	57.1%	2	28.6%	0	0.0%
29. Is the behavior of your students on campus better?	0	0.0%	2	28.6%	3	42.9%	2	28.6%
30. To what extent has faculty and staff morale improved on your campus?	0	0.0%	0	0.0%	0	0.0%	7	100.0%

67	SCHOOL PINELLAS PARK ELEM	unt 7
----	---------------------------	----------

	Strong	ly Agree	A	gree	Ne	utral	Dis	agree	Strongl	y Disagree
	Count	Row N %	Count	Row N %	Count	Row N %	Count	Row N %	Count	Row N %
1. Teachers set high, appropriate, and achievable goals for each student.	29	43.3%	34	50.7%	2	3.0%	2	3.0%	0	0.0%
2. School personnel sent good example for students at this school.	24	36.4%	32	48.5%	9	13.6%	1	1.5%	0	0.0%
3. An atmosphere of respect, trust, and pride towards adult exists and this school.	16	25.0%	21	32.8%	13	20.3%	10	15.6%	4	6.3%
4. There is open communication among parents/guardians, faculty and administrators.	16	24.2%	25	37.9%	10	15.2%	8	12.1%	7	10.6%
5. Teachers and administrators work well together at this school.	10	15.6%	24	37.5%	12	18.8%	9	14.1%	9	14.1%
6. We have fully implemented Professional Learning Communities.	13	19.7%	28	42.4%	15	22.7%	7	10.6%	3	4.5%
7. This school campus safe.	15	22.4%	25	37.3%	12	17.9%	11	16.4%	4	6.0%
8. This school campuses is kept clean and attractive.	31	47.0%	27	40.9%	6	9.1%	1	1.5%	1	1.5%
9. Schoolwide rules are enforced with fairness by school administrators.	12	18.2%	18	27.3%	13	19.7%	14	21.2%	9	13.6%
10. Principal and assistant principals listen to my concerns.	25	37.3%	24	35.8%	6	9.0%	6	9.0%	6	9.0%
11. Adequate instructional materials are available in the school.	26	39.4%	33	50.0%	5	7.6%	2	3.0%	0	0.0%
12. Quality leadership is provided by the Superintendent.	1	1.6%	3	4.8%	22	34.9%	16	25.4%	21	33.3%
13. Quality leadership is provided by the School Board.	1	1.6%	9	14.3%	23	36.5%	16	25.4%	14	22.2%

		A		В		C		D		F
	Count	Row N %								
14. Teachers in your school?	29	43.3%	33	49.3%	4	6.0%	1	1.5%	0	0.0%
15. Administrative staff in your school?	20	30.8%	20	30.8%	11	16.9%	8	12.3%	6	9.2%
16. Regional office?	4	6.8%	17	28.8%	15	25.4%	10	16.9%	13	22.0%
17. Transportation Department?	6	10.0%	21	35.0%	24	40.0%	6	10.0%	3	5.0%
18. Curriculum and Instruction department?	14	23.7%	24	40.7%	18	30.5%	3	5.1%	0	0.0%
19. Instructional Technology department?	22	34.9%	22	34.9%	11	17.5%	6	9.5%	2	3.2%
20. Personnel department?	16	26.2%	27	44.3%	18	29.5%	0	0.0%	0	0.0%
21. Choice plan?	1	1.7%	10	16.7%	28	46.7%	9	15.0%	12	20.0%
22. Budget department?	2	3.4%	2	3.4%	19	32.8%	12	20.7%	23	39.7%
23. Auditing department?	2	3.8%	9	17.0%	27	50.9%	5	9.4%	10	18.9%
24. MIS department?	1	1.9%	20	37.7%	25	47.2%	4	7.5%	3	5.7%
25. Office of Professional Standards?	4	7.7%	11	21.2%	28	53.8%	6	11.5%	3	5.8%
26. School Board in Pinellas County?	1	1.6%	19	29.7%	22	34.4%	15	23.4%	7	10.9%

	Ver	y Well	Well		Unsatisfactorily		Very Unsatisfactor	
	Count	Row N %	Count	Row N %	Count	Row N %	Count	Row N %
27. If you're school was included in year one of the "refresh" how well did the process go at your school?	16	29.6%	32	59.3%	3	5.6%	3	5.6%
your school:								

	Very Extensively		Extensively		Somewhat		Not At All	
	Count	Row N %	Count	Row N %	Count	Row N %	Count	Row N %
28. To what extent does your school use currently available technology	36	54.5%	22	33.3%	8	12.1%	0	0.0%
29. Is the behavior of your students on campus better?	1	1.6%	5	7.9%	26	41.3%	31	49.2%
30. To what extent has faculty and staff morale improved on your campus?	1	1.6%	11	17.5%	15	23.8%	36	57.1%

SCHOOL PINELLAS PARK Count MIDDLE 53

	Strong	ly Agree	A	gree	Ne	utral	Disagree		Strongl	y Disagree
	Count	Row N %	Count	Row N %	Count	Row N %	Count	Row N %	Count	Row N %
1. Teachers set high, appropriate, and achievable goals for each student.	7	14.0%	28	56.0%	14	28.0%	1	2.0%	0	0.0%
2. School personnel sent good example for students at this school.	4	8.0%	29	58.0%	11	22.0%	5	10.0%	1	2.0%
3. An atmosphere of respect, trust, and pride towards adult exists and this school.	0	0.0%	5	9.4%	9	17.0%	17	32.1%	22	41.5%
4. There is open communication among parents/guardians, faculty and administrators.	0	0.0%	16	31.4%	13	25.5%	13	25.5%	9	17.6%
5. Teachers and administrators work well together at this school.	0	0.0%	9	17.3%	17	32.7%	16	30.8%	10	19.2%
6. We have fully implemented Professional Learning Communities.	1	2.0%	12	24.5%	18	36.7%	9	18.4%	9	18.4%
7. This school campus safe.	2	3.8%	10	18.9%	8	15.1%	18	34.0%	15	28.3%
8. This school campuses is kept clean and attractive.	6	11.3%	18	34.0%	15	28.3%	12	22.6%	2	3.8%
9. Schoolwide rules are enforced with fairness by school administrators.	1	2.0%	13	26.0%	9	18.0%	14	28.0%	13	26.0%
10. Principal and assistant principals listen to my concerns.	8	15.4%	14	26.9%	8	15.4%	12	23.1%	10	19.2%
11. Adequate instructional materials are available in the school.	7	14.6%	19	39.6%	11	22.9%	10	20.8%	1	2.1%
12. Quality leadership is provided by the Superintendent.	0	0.0%	6	11.5%	15	28.8%	14	26.9%	17	32.7%
13. Quality leadership is provided by the School Board.	0	0.0%	11	22.0%	18	36.0%	14	28.0%	7	14.0%

		A		В		C		D		F
	Count	Row N %								
14. Teachers in your school?	8	15.4%	29	55.8%	12	23.1%	3	5.8%	0	0.0%
15. Administrative staff in your school?	4	7.7%	14	26.9%	13	25.0%	11	21.2%	10	19.2%
16. Regional office?	2	4.8%	9	21.4%	17	40.5%	8	19.0%	6	14.3%
17. Transportation Department?	4	8.9%	13	28.9%	15	33.3%	9	20.0%	4	8.9%
18. Curriculum and Instruction department?	5	12.8%	16	41.0%	15	38.5%	2	5.1%	1	2.6%
19. Instructional Technology department?	5	11.6%	15	34.9%	15	34.9%	7	16.3%	1	2.3%
20. Personnel department?	4	9.1%	20	45.5%	17	38.6%	3	6.8%	0	0.0%
21. Choice plan?	3	7.0%	7	16.3%	13	30.2%	10	23.3%	10	23.3%
22. Budget department?	1	2.4%	5	12.2%	13	31.7%	11	26.8%	11	26.8%
23. Auditing department?	2	5.6%	6	16.7%	23	63.9%	4	11.1%	1	2.8%
24. MIS department?	1	3.0%	8	24.2%	20	60.6%	3	9.1%	1	3.0%
25. Office of Professional Standards?	5	12.2%	14	34.1%	14	34.1%	5	12.2%	3	7.3%
26. School Board in Pinellas County?	0	0.0%	11	23.9%	18	39.1%	12	26.1%	5	10.9%

	Ver	y Well	V	Vell	Unsatis	sfactorily	Very Unsatisfactor	
	Count	Row N %	Count	Row N %	Count	Row N %	Count	Row N %
27. If you're school was included in year one of the "refresh" how well did the process go at your school?	4	13.3%	21	70.0%	4	13.3%	1	3.3%

	Very Extensively		Exte	nsively	Som	ewhat	Not	At All
	Count	Row N %	Count	Row N %	Count	Row N %	Count	Row N %
28. To what extent does your school use currently available technology	3	6.5%	19	41.3%	24	52.2%	0	0.0%
29. Is the behavior of your students on campus better?	0	0.0%	2	4.3%	17	36.2%	28	59.6%
30. To what extent has faculty and staff morale improved on your campus?	1	2.2%	1	2.2%	10	22.2%	33	73.3%

SCHOOL PINELLAS PARK HIGH Count 123	PINELLAS PARK HIGH Count
-------------------------------------	--------------------------

	Strong	gly Agree	A	gree	Ne	utral	Dis	agree	Strong	ly Disagree
	Count	Row N %	Count	Row N %	Count	Row N %	Count	Row N %	Count	Row N %
1. Teachers set high, appropriate, and achievable goals for each student.	27	22.5%	71	59.2%	16	13.3%	4	3.3%	2	1.7%
2. School personnel sent good example for students at this school.	23	18.9%	73	59.8%	17	13.9%	7	5.7%	2	1.6%
3. An atmosphere of respect, trust, and pride towards adult exists and this school.	10	8.5%	57	48.3%	24	20.3%	23	19.5%	4	3.4%
4. There is open communication among parents/guardians, faculty and administrators.	15	12.5%	71	59.2%	24	20.0%	8	6.7%	2	1.7%
5. Teachers and administrators work well together at this school.	29	24.2%	59	49.2%	20	16.7%	9	7.5%	3	2.5%
6. We have fully implemented Professional Learning Communities.	29	24.6%	55	46.6%	25	21.2%	7	5.9%	2	1.7%
7. This school campus safe.	18	14.9%	79	65.3%	11	9.1%	11	9.1%	2	1.7%
8. This school campuses is kept clean and attractive.	67	55.4%	47	38.8%	5	4.1%	2	1.7%	0	0.0%
9. Schoolwide rules are enforced with fairness by school administrators.	19	16.0%	41	34.5%	30	25.2%	19	16.0%	10	8.4%
10. Principal and assistant principals listen to my concerns.	34	28.3%	56	46.7%	13	10.8%	12	10.0%	5	4.2%
11. Adequate instructional materials are available in the school.	15	13.0%	48	41.7%	30	26.1%	15	13.0%	7	6.1%
12. Quality leadership is provided by the Superintendent.	1	0.9%	6	5.1%	31	26.5%	35	29.9%	44	37.6%
13. Quality leadership is provided by the School Board.	3	2.5%	12	10.1%	44	37.0%	32	26.9%	28	23.5%

		A		В		C		D		F
	Count	Row N %								
14. Teachers in your school?	34	28.6%	69	58.0%	15	12.6%	0	0.0%	1	0.8%
15. Administrative staff in your school?	38	32.2%	46	39.0%	28	23.7%	6	5.1%	0	0.0%
16. Regional office?	6	5.6%	37	34.6%	44	41.1%	18	16.8%	2	1.9%
17. Transportation Department?	7	6.4%	27	24.5%	56	50.9%	17	15.5%	3	2.7%
18. Curriculum and Instruction department?	14	12.3%	52	45.6%	35	30.7%	12	10.5%	1	0.9%
19. Instructional Technology department?	13	11.7%	45	40.5%	41	36.9%	10	9.0%	2	1.8%
20. Personnel department?	17	15.9%	44	41.1%	34	31.8%	8	7.5%	4	3.7%
21. Choice plan?	3	2.7%	9	8.0%	37	33.0%	31	27.7%	32	28.6%
22. Budget department?	2	1.8%	6	5.5%	35	32.1%	36	33.0%	30	27.5%
23. Auditing department?	3	2.9%	20	19.6%	55	53.9%	16	15.7%	8	7.8%
24. MIS department?	5	5.3%	13	13.8%	65	69.1%	9	9.6%	2	2.1%
25. Office of Professional Standards?	11	10.8%	24	23.5%	46	45.1%	12	11.8%	9	8.8%
26. School Board in Pinellas County?	5	4.5%	19	17.0%	35	31.3%	23	20.5%	30	26.8%

	Ver	y Well	V	Vell	Unsatis	sfactorily	Very Unsatisfactor	
	Count	Row N %	Count	Row N %	Count	Row N %	Count	Row N %
27. If you're school was included in year one of the "refresh" how well did the process go at your school?	13	14.4%	62	68.9%	8	8.9%	7	7.8%

	Very Extensively		Exte	nsively	Som	ewhat	Not	At All
	Count	Row N %	Count	Row N %	Count	Row N %	Count	Row N %
28. To what extent does your school use currently available technology	20	17.4%	55	47.8%	39	33.9%	1	0.9%
29. Is the behavior of your students on campus better?	3	2.6%	24	21.1%	66	57.9%	21	18.4%
30. To what extent has faculty and staff morale improved on your campus?	6	5.6%	29	26.9%	48	44.4%	25	23.1%

SCHOOL PLUM	ELEM Count
-------------	--------------

	Strong	ly Agree	A	gree	Ne	utral	Dis	agree	Strongl	y Disagree
	Count	Row N %	Count	Row N %	Count	Row N %	Count	Row N %	Count	Row N %
1. Teachers set high, appropriate, and achievable goals for each student.	42	68.9%	18	29.5%	1	1.6%	0	0.0%	0	0.0%
2. School personnel sent good example for students at this school.	35	57.4%	22	36.1%	3	4.9%	1	1.6%	0	0.0%
3. An atmosphere of respect, trust, and pride towards adult exists and this school.	22	36.1%	31	50.8%	6	9.8%	1	1.6%	1	1.6%
4. There is open communication among parents/guardians, faculty and administrators.	27	45.0%	31	51.7%	1	1.7%	1	1.7%	0	0.0%
5. Teachers and administrators work well together at this school.	25	41.0%	30	49.2%	3	4.9%	2	3.3%	1	1.6%
6. We have fully implemented Professional Learning Communities.	25	41.0%	29	47.5%	6	9.8%	1	1.6%	0	0.0%
7. This school campus safe.	25	41.0%	29	47.5%	3	4.9%	4	6.6%	0	0.0%
8. This school campuses is kept clean and attractive.	33	54.1%	22	36.1%	4	6.6%	2	3.3%	0	0.0%
9. Schoolwide rules are enforced with fairness by school administrators.	19	31.7%	30	50.0%	6	10.0%	4	6.7%	1	1.7%
10. Principal and assistant principals listen to my concerns.	31	50.8%	25	41.0%	3	4.9%	2	3.3%	0	0.0%
11. Adequate instructional materials are available in the school.	36	60.0%	21	35.0%	2	3.3%	0	0.0%	1	1.7%
12. Quality leadership is provided by the Superintendent.	1	1.7%	14	23.3%	22	36.7%	13	21.7%	10	16.7%
13. Quality leadership is provided by the School Board.	3	4.9%	14	23.0%	26	42.6%	12	19.7%	6	9.8%

		A		В		C		D		F
	Count	Row N %								
14. Teachers in your school?	42	68.9%	17	27.9%	2	3.3%	0	0.0%	0	0.0%
15. Administrative staff in your school?	39	63.9%	19	31.1%	2	3.3%	1	1.6%	0	0.0%
16. Regional office?	10	16.9%	18	30.5%	22	37.3%	9	15.3%	0	0.0%
17. Transportation Department?	10	17.2%	20	34.5%	22	37.9%	5	8.6%	1	1.7%
18. Curriculum and Instruction department?	11	18.3%	27	45.0%	21	35.0%	1	1.7%	0	0.0%
19. Instructional Technology department?	13	22.8%	18	31.6%	22	38.6%	4	7.0%	0	0.0%
20. Personnel department?	18	32.7%	15	27.3%	15	27.3%	5	9.1%	2	3.6%
21. Choice plan?	1	1.8%	13	23.6%	20	36.4%	15	27.3%	6	10.9%
22. Budget department?	5	9.4%	13	24.5%	15	28.3%	16	30.2%	4	7.5%
23. Auditing department?	8	16.0%	20	40.0%	17	34.0%	3	6.0%	2	4.0%
24. MIS department?	8	15.7%	22	43.1%	15	29.4%	4	7.8%	2	3.9%
25. Office of Professional Standards?	10	19.2%	21	40.4%	19	36.5%	0	0.0%	2	3.8%
26. School Board in Pinellas County?	5	8.6%	13	22.4%	25	43.1%	11	19.0%	4	6.9%

	Ver	y Well			Unsatisfactorily		Very Uns	atisfactorily
	Count	Row N %	Count	Row N %	Count	Row N %	Count	Row N %
27. If you're school was included in year one of the "refresh" how well did the process go at	20	37.0%	22	59.3%	2	3 7%	0	0.0%
your school?	20	37.070	32	37.3/0		3.7 /0	U	0.070

	Very Extensively		Exte	nsively	Son	ewhat	Not	At All
	Count	Row N %	Count	Row N %	Count	Row N %	Count	Row N %
28. To what extent does your school use currently available technology	14	23.3%	37	61.7%	9	15.0%	0	0.0%
29. Is the behavior of your students on campus better?	2	3.3%	8	13.1%	41	67.2%	10	16.4%
30. To what extent has faculty and staff morale improved on your campus?	4	6.9%	9	15.5%	17	29.3%	28	48.3%

	Strong	ly Agree	A	gree	Ne	utral	Dis	agree	Strongl	y Disagree
	Count	Row N %	Count	Row N %	Count	Row N %	Count	Row N %	Count	Row N %
1. Teachers set high, appropriate, and achievable goals for each student.	40	70.2%	17	29.8%	0	0.0%	0	0.0%	0	0.0%
2. School personnel sent good example for students at this school.	36	63.2%	19	33.3%	2	3.5%	0	0.0%	0	0.0%
3. An atmosphere of respect, trust, and pride towards adult exists and this school.	17	30.4%	24	42.9%	7	12.5%	6	10.7%	2	3.6%
4. There is open communication among parents/guardians, faculty and administrators.	19	33.3%	32	56.1%	3	5.3%	3	5.3%	0	0.0%
5. Teachers and administrators work well together at this school.	26	46.4%	20	35.7%	6	10.7%	4	7.1%	0	0.0%
6. We have fully implemented Professional Learning Communities.	37	64.9%	14	24.6%	5	8.8%	1	1.8%	0	0.0%
7. This school campus safe.	7	12.3%	18	31.6%	11	19.3%	18	31.6%	3	5.3%
8. This school campuses is kept clean and attractive.	3	5.3%	7	12.3%	14	24.6%	13	22.8%	20	35.1%
9. Schoolwide rules are enforced with fairness by school administrators.	16	28.6%	24	42.9%	7	12.5%	9	16.1%	0	0.0%
10. Principal and assistant principals listen to my concerns.	30	52.6%	15	26.3%	7	12.3%	4	7.0%	1	1.8%
11. Adequate instructional materials are available in the school.	26	46.4%	22	39.3%	7	12.5%	1	1.8%	0	0.0%
12. Quality leadership is provided by the Superintendent.	1	1.8%	5	9.1%	17	30.9%	24	43.6%	8	14.5%
13. Quality leadership is provided by the School Board.	2	3.6%	12	21.8%	26	47.3%	12	21.8%	3	5.5%

		A		В		C		D		F
	Count	Row N %								
14. Teachers in your school?	48	84.2%	9	15.8%	0	0.0%	0	0.0%	0	0.0%
15. Administrative staff in your school?	33	60.0%	12	21.8%	8	14.5%	2	3.6%	0	0.0%
16. Regional office?	11	22.4%	17	34.7%	19	38.8%	1	2.0%	1	2.0%
17. Transportation Department?	6	12.0%	20	40.0%	19	38.0%	5	10.0%	0	0.0%
18. Curriculum and Instruction department?	14	27.5%	26	51.0%	10	19.6%	1	2.0%	0	0.0%
19. Instructional Technology department?	11	22.0%	25	50.0%	11	22.0%	3	6.0%	0	0.0%
20. Personnel department?	15	30.0%	25	50.0%	9	18.0%	1	2.0%	0	0.0%
21. Choice plan?	1	2.0%	6	12.2%	17	34.7%	17	34.7%	8	16.3%
22. Budget department?	3	6.8%	6	13.6%	19	43.2%	12	27.3%	4	9.1%
23. Auditing department?	5	11.6%	13	30.2%	23	53.5%	2	4.7%	0	0.0%
24. MIS department?	8	18.2%	15	34.1%	20	45.5%	1	2.3%	0	0.0%
25. Office of Professional Standards?	12	29.3%	14	34.1%	14	34.1%	0	0.0%	1	2.4%
26. School Board in Pinellas County?	6	11.8%	16	31.4%	19	37.3%	7	13.7%	3	5.9%

	Ver	y Well	V	Vell	Unsatis	sfactorily	Very Unsatisfactor	
	Count	Row N %	Count	Row N %	Count	Row N %	Count	Row N %
27. If you're school was included in year one of the "refresh" how well did the process go at	12	25.0%	27	71.2%	0	0.0%	2	3.8%
your school?	13	23.070	37	/1.2/0	U	0.070	2	3.0 /0

	Very Extensively		Exte	nsively	Som	ewhat	Not At All	
	Count	Row N %	Count	Row N %	Count	Row N %	Count	Row N %
28. To what extent does your school use currently available technology	11	19.3%	33	57.9%	13	22.8%	0	0.0%
29. Is the behavior of your students on campus better?	1	1.8%	10	17.9%	33	58.9%	12	21.4%
30. To what extent has faculty and staff morale improved on your campus?	1	1.9%	13	25.0%	27	51.9%	11	21.2%

SCHOOL RIDGECREST ELEM 72

	Strong	gly Agree	A	gree	Ne	utral	Dis	agree	Strong	ly Disagree
	Count	Row N %	Count	Row N %	Count	Row N %	Count	Row N %	Count	Row N %
1. Teachers set high, appropriate, and achievable goals for each student.	45	64.3%	20	28.6%	4	5.7%	1	1.4%	0	0.0%
2. School personnel sent good example for students at this school.	46	64.8%	21	29.6%	2	2.8%	2	2.8%	0	0.0%
3. An atmosphere of respect, trust, and pride towards adult exists and this school.	30	41.7%	26	36.1%	12	16.7%	3	4.2%	1	1.4%
4. There is open communication among parents/guardians, faculty and administrators.	34	47.2%	24	33.3%	7	9.7%	6	8.3%	1	1.4%
5. Teachers and administrators work well together at this school.	31	43.1%	23	31.9%	11	15.3%	5	6.9%	2	2.8%
6. We have fully implemented Professional Learning Communities.	37	54.4%	25	36.8%	3	4.4%	3	4.4%	0	0.0%
7. This school campus safe.	44	61.1%	24	33.3%	3	4.2%	1	1.4%	0	0.0%
8. This school campuses is kept clean and attractive.	54	75.0%	18	25.0%	0	0.0%	0	0.0%	0	0.0%
9. Schoolwide rules are enforced with fairness by school administrators.	22	31.4%	28	40.0%	9	12.9%	8	11.4%	3	4.3%
10. Principal and assistant principals listen to my concerns.	38	52.8%	20	27.8%	9	12.5%	3	4.2%	2	2.8%
11. Adequate instructional materials are available in the school.	26	38.8%	26	38.8%	9	13.4%	3	4.5%	3	4.5%
12. Quality leadership is provided by the Superintendent.	5	7.5%	27	40.3%	18	26.9%	9	13.4%	8	11.9%
13. Quality leadership is provided by the School Board.	5	7.6%	33	50.0%	17	25.8%	5	7.6%	6	9.1%

		A		В		C		D		F
	Count	Row N %								
14. Teachers in your school?	59	83.1%	9	12.7%	3	4.2%	0	0.0%	0	0.0%
15. Administrative staff in your school?	46	65.7%	13	18.6%	6	8.6%	3	4.3%	2	2.9%
16. Regional office?	26	41.9%	16	25.8%	16	25.8%	2	3.2%	2	3.2%
17. Transportation Department?	13	20.6%	29	46.0%	16	25.4%	4	6.3%	1	1.6%
18. Curriculum and Instruction department?	27	43.5%	16	25.8%	15	24.2%	4	6.5%	0	0.0%
19. Instructional Technology department?	31	50.8%	18	29.5%	11	18.0%	1	1.6%	0	0.0%
20. Personnel department?	21	34.4%	26	42.6%	10	16.4%	3	4.9%	1	1.6%
21. Choice plan?	4	6.3%	21	33.3%	21	33.3%	9	14.3%	8	12.7%
22. Budget department?	6	10.3%	11	19.0%	15	25.9%	12	20.7%	14	24.1%
23. Auditing department?	16	28.6%	17	30.4%	18	32.1%	4	7.1%	1	1.8%
24. MIS department?	13	24.1%	17	31.5%	21	38.9%	2	3.7%	1	1.9%
25. Office of Professional Standards?	12	21.4%	23	41.1%	15	26.8%	5	8.9%	1	1.8%
26. School Board in Pinellas County?	11	17.2%	22	34.4%	18	28.1%	7	10.9%	6	9.4%

	Very Well							sfactorily	Very Unsatisfactoril		
	Count	Row N %	Count	Row N %	Count	Row N %	Count	Row N %			
27. If you're school was included in year one of the "refresh" how well did the process go at	35	53.0%	27	40.9%	4	6.1%	0	0.0%			
vour school?								1			

	Very Extensively		Extensively		Somewhat		Not At All	
	Count	Row N %	Count	Row N %	Count	Row N %	Count	Row N %
28. To what extent does your school use currently available technology	36	52.2%	26	37.7%	7	10.1%	0	0.0%
29. Is the behavior of your students on campus better?	5	7.5%	15	22.4%	31	46.3%	16	23.9%
30. To what extent has faculty and staff morale improved on your campus?	5	7.5%	26	38.8%	26	38.8%	10	14.9%

SCHOOL RIO VISTA ELEM Count 29

	Strong	ly Agree	A	gree	Ne	utral	Dis	agree	Strongl	y Disagree
	Count	Row N %	Count	Row N %	Count	Row N %	Count	Row N %	Count	Row N %
1. Teachers set high, appropriate, and achievable goals for each student.	17	58.6%	12	41.4%	0	0.0%	0	0.0%	0	0.0%
2. School personnel sent good example for students at this school.	16	55.2%	13	44.8%	0	0.0%	0	0.0%	0	0.0%
3. An atmosphere of respect, trust, and pride towards adult exists and this school.	9	31.0%	13	44.8%	4	13.8%	1	3.4%	2	6.9%
4. There is open communication among parents/guardians, faculty and administrators.	8	29.6%	14	51.9%	2	7.4%	3	11.1%	0	0.0%
5. Teachers and administrators work well together at this school.	15	51.7%	11	37.9%	3	10.3%	0	0.0%	0	0.0%
6. We have fully implemented Professional Learning Communities.	15	51.7%	13	44.8%	0	0.0%	1	3.4%	0	0.0%
7. This school campus safe.	1	3.6%	11	39.3%	7	25.0%	7	25.0%	2	7.1%
8. This school campuses is kept clean and attractive.	13	44.8%	13	44.8%	2	6.9%	1	3.4%	0	0.0%
9. Schoolwide rules are enforced with fairness by school administrators.	13	44.8%	9	31.0%	4	13.8%	2	6.9%	1	3.4%
10. Principal and assistant principals listen to my concerns.	15	53.6%	8	28.6%	2	7.1%	1	3.6%	2	7.1%
11. Adequate instructional materials are available in the school.	10	34.5%	17	58.6%	1	3.4%	1	3.4%	0	0.0%
12. Quality leadership is provided by the Superintendent.	2	6.9%	18	62.1%	6	20.7%	2	6.9%	1	3.4%
13. Quality leadership is provided by the School Board.	1	3.4%	14	48.3%	11	37.9%	2	6.9%	1	3.4%

		A		В		C		D		F
	Count	Row N %								
14. Teachers in your school?	20	69.0%	8	27.6%	1	3.4%	0	0.0%	0	0.0%
15. Administrative staff in your school?	18	62.1%	8	27.6%	1	3.4%	2	6.9%	0	0.0%
16. Regional office?	4	19.0%	12	57.1%	2	9.5%	2	9.5%	1	4.8%
17. Transportation Department?	4	17.4%	11	47.8%	7	30.4%	1	4.3%	0	0.0%
18. Curriculum and Instruction department?	10	41.7%	10	41.7%	3	12.5%	1	4.2%	0	0.0%
19. Instructional Technology department?	3	15.8%	12	63.2%	3	15.8%	1	5.3%	0	0.0%
20. Personnel department?	8	38.1%	10	47.6%	3	14.3%	0	0.0%	0	0.0%
21. Choice plan?	2	9.1%	6	27.3%	9	40.9%	3	13.6%	2	9.1%
22. Budget department?	4	22.2%	4	22.2%	6	33.3%	2	11.1%	2	11.1%
23. Auditing department?	4	25.0%	4	25.0%	8	50.0%	0	0.0%	0	0.0%
24. MIS department?	3	18.8%	6	37.5%	7	43.8%	0	0.0%	0	0.0%
25. Office of Professional Standards?	4	21.1%	9	47.4%	5	26.3%	1	5.3%	0	0.0%
26. School Board in Pinellas County?	4	18.2%	6	27.3%	10	45.5%	2	9.1%	0	0.0%

	Very Well				Unsatisfactorily		Very Unsatisfactor	
	Count	Row N %	Count	Row N %	Count	Row N %	Count	Row N %
27. If you're school was included in year one of the "refresh" how well did the process go at your school?	3	20.0%	12	80.0%	0	0.0%	0	0.0%

	Very Extensively		Exte	nsively	Somewhat		Not At All	
	Count	Row N %	Count	Row N %	Count	Row N %	Count	Row N %
28. To what extent does your school use currently available technology	5	17.2%	22	75.9%	2	6.9%	0	0.0%
29. Is the behavior of your students on campus better?	1	3.8%	7	26.9%	14	53.8%	4	15.4%
30. To what extent has faculty and staff morale improved on your campus?	3	12.0%	10	40.0%	7	28.0%	5	20.0%

	RIVIERA	Count
SCHOOL	MIDDLE	59

	Strong	ly Agree	A	gree	Ne	utral	Dis	agree	Strongl	y Disagree
	Count	Row N %	Count	Row N %	Count	Row N %	Count	Row N %	Count	Row N %
1. Teachers set high, appropriate, and achievable goals for each student.	11	19.3%	29	50.9%	9	15.8%	4	7.0%	4	7.0%
2. School personnel sent good example for students at this school.	10	16.9%	34	57.6%	10	16.9%	3	5.1%	2	3.4%
3. An atmosphere of respect, trust, and pride towards adult exists and this school.	7	11.9%	13	22.0%	13	22.0%	16	27.1%	10	16.9%
4. There is open communication among parents/guardians, faculty and administrators.	6	10.5%	24	42.1%	15	26.3%	8	14.0%	4	7.0%
5. Teachers and administrators work well together at this school.	9	15.3%	20	33.9%	18	30.5%	8	13.6%	4	6.8%
6. We have fully implemented Professional Learning Communities.	12	21.8%	26	47.3%	11	20.0%	5	9.1%	1	1.8%
7. This school campus safe.	9	15.3%	13	22.0%	14	23.7%	13	22.0%	10	16.9%
8. This school campuses is kept clean and attractive.	10	17.2%	14	24.1%	9	15.5%	16	27.6%	9	15.5%
9. Schoolwide rules are enforced with fairness by school administrators.	4	7.1%	20	35.7%	9	16.1%	18	32.1%	5	8.9%
10. Principal and assistant principals listen to my concerns.	9	16.1%	21	37.5%	12	21.4%	9	16.1%	5	8.9%
11. Adequate instructional materials are available in the school.	13	23.6%	10	18.2%	16	29.1%	10	18.2%	6	10.9%
12. Quality leadership is provided by the Superintendent.	2	3.6%	8	14.5%	16	29.1%	17	30.9%	12	21.8%
13. Quality leadership is provided by the School Board.	4	7.1%	10	17.9%	22	39.3%	15	26.8%	5	8.9%

		A		В		C		D		F
	Count	Row N %								
14. Teachers in your school?	14	23.7%	30	50.8%	13	22.0%	0	0.0%	2	3.4%
15. Administrative staff in your school?	6	10.3%	29	50.0%	15	25.9%	2	3.4%	6	10.3%
16. Regional office?	3	5.8%	17	32.7%	23	44.2%	6	11.5%	3	5.8%
17. Transportation Department?	5	9.4%	20	37.7%	20	37.7%	6	11.3%	2	3.8%
18. Curriculum and Instruction department?	9	16.7%	24	44.4%	14	25.9%	4	7.4%	3	5.6%
19. Instructional Technology department?	11	20.0%	23	41.8%	14	25.5%	3	5.5%	4	7.3%
20. Personnel department?	11	20.0%	25	45.5%	15	27.3%	2	3.6%	2	3.6%
21. Choice plan?	6	10.7%	10	17.9%	18	32.1%	13	23.2%	9	16.1%
22. Budget department?	3	5.6%	7	13.0%	12	22.2%	20	37.0%	12	22.2%
23. Auditing department?	3	5.6%	9	16.7%	26	48.1%	8	14.8%	8	14.8%
24. MIS department?	5	9.8%	16	31.4%	24	47.1%	4	7.8%	2	3.9%
25. Office of Professional Standards?	5	9.6%	15	28.8%	21	40.4%	6	11.5%	5	9.6%
26. School Board in Pinellas County?	4	7.0%	8	14.0%	28	49.1%	11	19.3%	6	10.5%

	Very Well		V	Vell	Unsatisfactorily		Very Unsatisfactoril	
	Count	Row N %	Count	Row N %	Count	Row N %	Count	Row N %
27. If you're school was included in year one of the "refresh" how well did the process go at	8	16.7%	26	54.2%	7	14.6%	7	14.6%
your school?		10.770		3270	•	1070	_ ′	1

	Very Extensively		Extensively		Somewhat		Not At All	
	Count	Row N %	Count	Row N %	Count	Row N %	Count	Row N %
28. To what extent does your school use currently available technology	5	9.3%	17	31.5%	29	53.7%	3	5.6%
29. Is the behavior of your students on campus better?	2	3.7%	7	13.0%	26	48.1%	19	35.2%
30. To what extent has faculty and staff morale improved on your campus?	5	8.9%	7	12.5%	20	35.7%	24	42.9%

TO THE STATE OF TH	SAFETY HARBOR	Count
SCHOOL	ELEM	83

	Strong	gly Agree	A	gree	Ne	utral	Disagree		Strongly Disagree	
	Count	Row N %	Count	Row N %	Count	Row N %	Count	Row N %	Count	Row N %
1. Teachers set high, appropriate, and achievable goals for each student.	52	63.4%	22	26.8%	8	9.8%	0	0.0%	0	0.0%
2. School personnel sent good example for students at this school.	46	55.4%	26	31.3%	9	10.8%	2	2.4%	0	0.0%
3. An atmosphere of respect, trust, and pride towards adult exists and this school.	26	32.1%	28	34.6%	10	12.3%	14	17.3%	3	3.7%
4. There is open communication among parents/guardians, faculty and administrators.	21	25.9%	28	34.6%	19	23.5%	9	11.1%	4	4.9%
5. Teachers and administrators work well together at this school.	23	28.0%	23	28.0%	24	29.3%	8	9.8%	4	4.9%
6. We have fully implemented Professional Learning Communities.	36	43.4%	25	30.1%	20	24.1%	2	2.4%	0	0.0%
7. This school campus safe.	35	42.7%	33	40.2%	13	15.9%	0	0.0%	1	1.2%
8. This school campuses is kept clean and attractive.	53	63.9%	25	30.1%	2	2.4%	2	2.4%	1	1.2%
9. Schoolwide rules are enforced with fairness by school administrators.	18	22.0%	25	30.5%	16	19.5%	15	18.3%	8	9.8%
10. Principal and assistant principals listen to my concerns.	32	39.5%	21	25.9%	12	14.8%	13	16.0%	3	3.7%
11. Adequate instructional materials are available in the school.	28	35.0%	28	35.0%	15	18.8%	9	11.3%	0	0.0%
12. Quality leadership is provided by the Superintendent.	4	5.0%	20	25.0%	25	31.3%	19	23.8%	12	15.0%
13. Quality leadership is provided by the School Board.	5	6.3%	20	25.3%	34	43.0%	12	15.2%	8	10.1%

		A		В		C		D		F
	Count	Row N %								
14. Teachers in your school?	66	79.5%	16	19.3%	1	1.2%	0	0.0%	0	0.0%
15. Administrative staff in your school?	30	36.1%	26	31.3%	19	22.9%	4	4.8%	4	4.8%
16. Regional office?	16	21.1%	22	28.9%	28	36.8%	5	6.6%	5	6.6%
17. Transportation Department?	15	19.2%	29	37.2%	28	35.9%	5	6.4%	1	1.3%
18. Curriculum and Instruction department?	19	25.7%	31	41.9%	19	25.7%	4	5.4%	1	1.4%
19. Instructional Technology department?	24	32.0%	28	37.3%	17	22.7%	5	6.7%	1	1.3%
20. Personnel department?	22	28.6%	31	40.3%	18	23.4%	4	5.2%	2	2.6%
21. Choice plan?	4	5.1%	11	13.9%	18	22.8%	18	22.8%	28	35.4%
22. Budget department?	5	6.4%	13	16.7%	28	35.9%	18	23.1%	14	17.9%
23. Auditing department?	8	11.0%	16	21.9%	36	49.3%	8	11.0%	5	6.8%
24. MIS department?	8	11.3%	17	23.9%	42	59.2%	1	1.4%	3	4.2%
25. Office of Professional Standards?	11	14.3%	26	33.8%	33	42.9%	2	2.6%	5	6.5%
26. School Board in Pinellas County?	5	6.6%	21	27.6%	29	38.2%	13	17.1%	8	10.5%

	Ver	y Well	Well				Very Unsatisfactori	
	Count	Row N %	Count	Row N %	Count	Row N %	Count	Row N %
27. If you're school was included in year one of the "refresh" how well did the process go at	23	40.4%	34	59.6%	0	0.0%	0	0.0%
your school?	23	10.470	54	32.070		0.070		0.070

	Very E	xtensively	Exte	nsively	Son	ewhat	Not At All	
	Count	Row N %	Count	Row N %	Count	Row N %	Count	Row N %
28. To what extent does your school use currently available technology	13	16.5%	50	63.3%	16	20.3%	0	0.0%
29. Is the behavior of your students on campus better?	3	4.0%	13	17.3%	36	48.0%	23	30.7%
30. To what extent has faculty and staff morale improved on your campus?	3	4.1%	13	17.6%	26	35.1%	32	43.2%

|--|

	Strong	gly Agree	A	gree	Ne	utral	Disagree		Strongly Disagree	
	Count	Row N %	Count	Row N %	Count	Row N %	Count	Row N %	Count	Row N %
1. Teachers set high, appropriate, and achievable goals for each student.	49	77.8%	13	20.6%	0	0.0%	1	1.6%	0	0.0%
2. School personnel sent good example for students at this school.	42	66.7%	18	28.6%	1	1.6%	2	3.2%	0	0.0%
3. An atmosphere of respect, trust, and pride towards adult exists and this school.	20	32.8%	25	41.0%	6	9.8%	8	13.1%	2	3.3%
4. There is open communication among parents/guardians, faculty and administrators.	18	28.6%	30	47.6%	7	11.1%	4	6.3%	4	6.3%
5. Teachers and administrators work well together at this school.	16	25.4%	28	44.4%	7	11.1%	9	14.3%	3	4.8%
6. We have fully implemented Professional Learning Communities.	28	45.2%	24	38.7%	6	9.7%	3	4.8%	1	1.6%
7. This school campus safe.	36	57.1%	24	38.1%	2	3.2%	1	1.6%	0	0.0%
8. This school campuses is kept clean and attractive.	53	85.5%	9	14.5%	0	0.0%	0	0.0%	0	0.0%
9. Schoolwide rules are enforced with fairness by school administrators.	22	35.5%	30	48.4%	2	3.2%	7	11.3%	1	1.6%
10. Principal and assistant principals listen to my concerns.	18	29.0%	24	38.7%	6	9.7%	10	16.1%	4	6.5%
11. Adequate instructional materials are available in the school.	25	41.0%	27	44.3%	3	4.9%	6	9.8%	0	0.0%
12. Quality leadership is provided by the Superintendent.	8	13.3%	15	25.0%	20	33.3%	11	18.3%	6	10.0%
13. Quality leadership is provided by the School Board.	7	11.7%	14	23.3%	28	46.7%	7	11.7%	4	6.7%

		A		В		C		D		F
	Count	Row N %								
14. Teachers in your school?	52	82.5%	11	17.5%	0	0.0%	0	0.0%	0	0.0%
15. Administrative staff in your school?	21	34.4%	22	36.1%	9	14.8%	7	11.5%	2	3.3%
16. Regional office?	8	15.1%	21	39.6%	23	43.4%	0	0.0%	1	1.9%
17. Transportation Department?	4	7.3%	26	47.3%	24	43.6%	1	1.8%	0	0.0%
18. Curriculum and Instruction department?	12	22.6%	25	47.2%	12	22.6%	3	5.7%	1	1.9%
19. Instructional Technology department?	15	27.8%	24	44.4%	13	24.1%	1	1.9%	1	1.9%
20. Personnel department?	13	24.5%	26	49.1%	11	20.8%	2	3.8%	1	1.9%
21. Choice plan?	4	7.1%	9	16.1%	13	23.2%	15	26.8%	15	26.8%
22. Budget department?	3	5.7%	5	9.4%	21	39.6%	11	20.8%	13	24.5%
23. Auditing department?	7	14.9%	13	27.7%	24	51.1%	0	0.0%	3	6.4%
24. MIS department?	6	14.0%	10	23.3%	23	53.5%	2	4.7%	2	4.7%
25. Office of Professional Standards?	11	22.4%	14	28.6%	21	42.9%	1	2.0%	2	4.1%
26. School Board in Pinellas County?	3	5.5%	19	34.5%	27	49.1%	2	3.6%	4	7.3%

	Ver	y Well	V	Vell	Unsatis	sfactorily	Very Unsa	atisfactorily
	Count	Row N %	Count	Row N %	Count	Row N %	Count	Row N %
27. If you're school was included in year one of the "refresh" how well did the process go at your school?	9	34.6%	17	65.4%	0	0.0%	0	0.0%

	Very E	xtensively	Exte	nsively	Som	ewhat	Not At All	
	Count	Row N %	Count	Row N %	Count	Row N %	Count	Row N %
28. To what extent does your school use currently available technology	24	38.7%	31	50.0%	7	11.3%	0	0.0%
29. Is the behavior of your students on campus better?	1	1.7%	23	39.0%	21	35.6%	14	23.7%
30. To what extent has faculty and staff morale improved on your campus?	3	5.3%	13	22.8%	12	21.1%	29	50.9%

NOTION.	SAWGRASS LAKE	Count
SCHOOL	ELEM	62

	Strong	ly Agree	A	gree	Neutral		Disagree		Strongly Disagree	
	Count	Row N %	Count	Row N %	Count	Row N %	Count	Row N %	Count	Row N %
1. Teachers set high, appropriate, and achievable goals for each student.	36	59.0%	23	37.7%	2	3.3%	0	0.0%	0	0.0%
2. School personnel sent good example for students at this school.	27	43.5%	27	43.5%	7	11.3%	1	1.6%	0	0.0%
3. An atmosphere of respect, trust, and pride towards adult exists and this school.	15	24.2%	18	29.0%	16	25.8%	12	19.4%	1	1.6%
4. There is open communication among parents/guardians, faculty and administrators.	9	15.5%	28	48.3%	10	17.2%	5	8.6%	6	10.3%
5. Teachers and administrators work well together at this school.	18	29.5%	21	34.4%	9	14.8%	5	8.2%	8	13.1%
6. We have fully implemented Professional Learning Communities.	23	37.7%	29	47.5%	6	9.8%	3	4.9%	0	0.0%
7. This school campus safe.	19	31.1%	25	41.0%	10	16.4%	5	8.2%	2	3.3%
8. This school campuses is kept clean and attractive.	31	50.0%	23	37.1%	4	6.5%	4	6.5%	0	0.0%
9. Schoolwide rules are enforced with fairness by school administrators.	11	18.3%	23	38.3%	9	15.0%	11	18.3%	6	10.0%
10. Principal and assistant principals listen to my concerns.	24	38.7%	20	32.3%	8	12.9%	5	8.1%	5	8.1%
11. Adequate instructional materials are available in the school.	21	33.9%	35	56.5%	3	4.8%	1	1.6%	2	3.2%
12. Quality leadership is provided by the Superintendent.	6	10.2%	15	25.4%	16	27.1%	13	22.0%	9	15.3%
13. Quality leadership is provided by the School Board.	6	10.0%	23	38.3%	14	23.3%	11	18.3%	6	10.0%

		A		В		C		D		F
	Count	Row N %								
14. Teachers in your school?	40	66.7%	20	33.3%	0	0.0%	0	0.0%	0	0.0%
15. Administrative staff in your school?	19	31.7%	23	38.3%	8	13.3%	4	6.7%	6	10.0%
16. Regional office?	12	20.7%	28	48.3%	16	27.6%	1	1.7%	1	1.7%
17. Transportation Department?	6	10.2%	24	40.7%	22	37.3%	5	8.5%	2	3.4%
18. Curriculum and Instruction department?	16	27.6%	32	55.2%	7	12.1%	3	5.2%	0	0.0%
19. Instructional Technology department?	12	20.7%	19	32.8%	16	27.6%	8	13.8%	3	5.2%
20. Personnel department?	15	25.0%	36	60.0%	9	15.0%	0	0.0%	0	0.0%
21. Choice plan?	3	5.4%	14	25.0%	23	41.1%	11	19.6%	5	8.9%
22. Budget department?	3	5.6%	15	27.8%	21	38.9%	11	20.4%	4	7.4%
23. Auditing department?	3	5.9%	24	47.1%	22	43.1%	2	3.9%	0	0.0%
24. MIS department?	5	10.2%	18	36.7%	23	46.9%	1	2.0%	2	4.1%
25. Office of Professional Standards?	7	13.0%	24	44.4%	19	35.2%	3	5.6%	1	1.9%
26. School Board in Pinellas County?	3	5.0%	23	38.3%	19	31.7%	12	20.0%	3	5.0%

	Very Well Count Row N %		Very Well Well		Unsatisfactorily		y Very Unsatisfacto	
	Count	Row N %	Count	Row N %	Count	Row N %	Count	Row N %
27. If you're school was included in year one of the "refresh" how well did the process go at your school?	9	18.0%	26	52.0%	13	26.0%	2	4.0%

	Very E	xtensively	Extensively		Somewhat		Not At All	
	Count	Row N %	Count	Row N %	Count	Row N %	Count	Row N %
28. To what extent does your school use currently available technology	9	15.0%	25	41.7%	26	43.3%	0	0.0%
29. Is the behavior of your students on campus better?	6	10.0%	22	36.7%	21	35.0%	11	18.3%
30. To what extent has faculty and staff morale improved on your campus?	3	5.5%	25	45.5%	17	30.9%	10	18.2%

|--|

	Strong	ly Agree	A	gree	Ne	utral	Dis	agree	Strongl	y Disagree
	Count	Row N %	Count	Row N %	Count	Row N %	Count	Row N %	Count	Row N %
1. Teachers set high, appropriate, and achievable goals for each student.	31	49.2%	30	47.6%	2	3.2%	0	0.0%	0	0.0%
2. School personnel sent good example for students at this school.	29	45.3%	32	50.0%	3	4.7%	0	0.0%	0	0.0%
3. An atmosphere of respect, trust, and pride towards adult exists and this school.	9	14.1%	28	43.8%	10	15.6%	15	23.4%	2	3.1%
4. There is open communication among parents/guardians, faculty and administrators.	17	26.6%	34	53.1%	10	15.6%	3	4.7%	0	0.0%
5. Teachers and administrators work well together at this school.	27	42.2%	31	48.4%	5	7.8%	1	1.6%	0	0.0%
6. We have fully implemented Professional Learning Communities.	34	52.3%	28	43.1%	3	4.6%	0	0.0%	0	0.0%
7. This school campus safe.	15	22.7%	29	43.9%	11	16.7%	9	13.6%	2	3.0%
8. This school campuses is kept clean and attractive.	36	53.7%	21	31.3%	7	10.4%	3	4.5%	0	0.0%
9. Schoolwide rules are enforced with fairness by school administrators.	14	21.9%	26	40.6%	13	20.3%	6	9.4%	5	7.8%
10. Principal and assistant principals listen to my concerns.	35	53.0%	24	36.4%	3	4.5%	4	6.1%	0	0.0%
11. Adequate instructional materials are available in the school.	39	60.9%	17	26.6%	5	7.8%	3	4.7%	0	0.0%
12. Quality leadership is provided by the Superintendent.	4	6.6%	16	26.2%	22	36.1%	12	19.7%	7	11.5%
13. Quality leadership is provided by the School Board.	4	6.3%	21	32.8%	32	50.0%	5	7.8%	2	3.1%

		A		В		C		D		F
	Count	Row N %								
14. Teachers in your school?	38	57.6%	26	39.4%	1	1.5%	1	1.5%	0	0.0%
15. Administrative staff in your school?	38	58.5%	20	30.8%	5	7.7%	2	3.1%	0	0.0%
16. Regional office?	13	23.6%	24	43.6%	16	29.1%	1	1.8%	1	1.8%
17. Transportation Department?	7	11.3%	27	43.5%	23	37.1%	4	6.5%	1	1.6%
18. Curriculum and Instruction department?	22	36.7%	27	45.0%	9	15.0%	1	1.7%	1	1.7%
19. Instructional Technology department?	24	40.0%	25	41.7%	9	15.0%	2	3.3%	0	0.0%
20. Personnel department?	21	36.2%	31	53.4%	6	10.3%	0	0.0%	0	0.0%
21. Choice plan?	6	10.5%	17	29.8%	20	35.1%	10	17.5%	4	7.0%
22. Budget department?	6	10.9%	12	21.8%	21	38.2%	11	20.0%	5	9.1%
23. Auditing department?	7	14.6%	15	31.3%	22	45.8%	3	6.3%	1	2.1%
24. MIS department?	8	17.4%	15	32.6%	22	47.8%	1	2.2%	0	0.0%
25. Office of Professional Standards?	15	30.0%	17	34.0%	17	34.0%	1	2.0%	0	0.0%
26. School Board in Pinellas County?	6	10.0%	29	48.3%	18	30.0%	4	6.7%	3	5.0%

	Very Well				Unsatisfactorily		Very Unsatisfactor	
	Count	Row N %	Count	Row N %	Count	Row N %	Count	Row N %
27. If you're school was included in year one of the "refresh" how well did the process go at your school?	17	45.9%	20	54.1%	0	0.0%	0	0.0%

	Very E	xtensively	Exte	nsively	Som	ewhat	Not At All	
	Count	Row N %	Count	Row N %	Count	Row N %	Count	Row N %
28. To what extent does your school use currently available technology	43	67.2%	16	25.0%	5	7.8%	0	0.0%
29. Is the behavior of your students on campus better?	1	1.6%	16	26.2%	34	55.7%	10	16.4%
30. To what extent has faculty and staff morale improved on your campus?	4	7.0%	24	42.1%	25	43.9%	4	7.0%

SCHOOL ST PETERSBURG HIGH Count 110	SCHOOL	ST PETERSBURG HIGH	Count 110
-------------------------------------	--------	--------------------	--------------

	Strong	ly Agree	A	gree	Ne	utral	Dis	agree	Strongl	y Disagree
	Count	Row N %	Count	Row N %	Count	Row N %	Count	Row N %	Count	Row N %
1. Teachers set high, appropriate, and achievable goals for each student.	37	34.3%	58	53.7%	7	6.5%	6	5.6%	0	0.0%
2. School personnel sent good example for students at this school.	34	31.5%	62	57.4%	8	7.4%	4	3.7%	0	0.0%
3. An atmosphere of respect, trust, and pride towards adult exists and this school.	25	22.9%	48	44.0%	26	23.9%	9	8.3%	1	0.9%
4. There is open communication among parents/guardians, faculty and administrators.	33	30.6%	60	55.6%	13	12.0%	1	0.9%	1	0.9%
5. Teachers and administrators work well together at this school.	40	37.0%	58	53.7%	7	6.5%	3	2.8%	0	0.0%
6. We have fully implemented Professional Learning Communities.	26	24.5%	53	50.0%	17	16.0%	10	9.4%	0	0.0%
7. This school campus safe.	22	20.2%	71	65.1%	13	11.9%	2	1.8%	1	0.9%
8. This school campuses is kept clean and attractive.	28	25.7%	52	47.7%	20	18.3%	8	7.3%	1	0.9%
9. Schoolwide rules are enforced with fairness by school administrators.	17	15.7%	53	49.1%	26	24.1%	11	10.2%	1	0.9%
10. Principal and assistant principals listen to my concerns.	41	38.3%	54	50.5%	8	7.5%	3	2.8%	1	0.9%
11. Adequate instructional materials are available in the school.	17	15.7%	60	55.6%	20	18.5%	9	8.3%	2	1.9%
12. Quality leadership is provided by the Superintendent.	5	4.7%	28	26.2%	41	38.3%	24	22.4%	9	8.4%
13. Quality leadership is provided by the School Board.	4	3.7%	32	29.6%	46	42.6%	16	14.8%	10	9.3%

		A		В		C		D		F
	Count	Row N %								
14. Teachers in your school?	54	49.5%	48	44.0%	7	6.4%	0	0.0%	0	0.0%
15. Administrative staff in your school?	41	38.0%	54	50.0%	10	9.3%	3	2.8%	0	0.0%
16. Regional office?	12	12.1%	45	45.5%	38	38.4%	4	4.0%	0	0.0%
17. Transportation Department?	13	14.0%	28	30.1%	43	46.2%	7	7.5%	2	2.2%
18. Curriculum and Instruction department?	22	22.4%	49	50.0%	23	23.5%	4	4.1%	0	0.0%
19. Instructional Technology department?	21	21.9%	40	41.7%	27	28.1%	7	7.3%	1	1.0%
20. Personnel department?	19	20.4%	44	47.3%	25	26.9%	4	4.3%	1	1.1%
21. Choice plan?	5	5.0%	18	18.0%	40	40.0%	19	19.0%	18	18.0%
22. Budget department?	5	5.4%	14	15.1%	36	38.7%	24	25.8%	14	15.1%
23. Auditing department?	7	8.4%	18	21.7%	50	60.2%	6	7.2%	2	2.4%
24. MIS department?	11	14.3%	17	22.1%	49	63.6%	0	0.0%	0	0.0%
25. Office of Professional Standards?	15	17.0%	26	29.5%	41	46.6%	4	4.5%	2	2.3%
26. School Board in Pinellas County?	8	8.2%	23	23.5%	41	41.8%	14	14.3%	12	12.2%

Γ	Very Well		Very Well Well Unsatisfacto				sfactorily	ly Very Unsatisfacto		
	Count	Row N %	Count	Row N %	Count	Row N %	Count	Row N %		
27. If you're school was included in year one of the "refresh" how well did the process go at your school?	17	19.1%	63	70.8%	6	6.7%	3	3.4%		

	Very E	xtensively	Exte	nsively	Som	ewhat	Not At All	
	Count	Row N %	Count	Row N %	Count	Row N %	Count	Row N %
28. To what extent does your school use currently available technology	13	12.3%	52	49.1%	40	37.7%	1	0.9%
29. Is the behavior of your students on campus better?	4	3.9%	38	36.9%	54	52.4%	7	6.8%
30. To what extent has faculty and staff morale improved on your campus?	8	7.9%	49	48.5%	32	31.7%	12	11.9%

SCHOOL PTEC ST PETE

	Strong	ly Agree	A	gree	Ne	utral	Disagree		Strongl	y Disagree
	Count	Row N %	Count	Row N %	Count	Row N %	Count	Row N %	Count	Row N %
1. Teachers set high, appropriate, and achievable goals for each student.	24	50.0%	16	33.3%	7	14.6%	1	2.1%	0	0.0%
2. School personnel sent good example for students at this school.	18	37.5%	22	45.8%	6	12.5%	2	4.2%	0	0.0%
3. An atmosphere of respect, trust, and pride towards adult exists and this school.	15	32.6%	18	39.1%	7	15.2%	5	10.9%	1	2.2%
4. There is open communication among parents/guardians, faculty and administrators.	11	22.9%	19	39.6%	9	18.8%	7	14.6%	2	4.2%
5. Teachers and administrators work well together at this school.	14	28.6%	13	26.5%	11	22.4%	7	14.3%	4	8.2%
6. We have fully implemented Professional Learning Communities.	8	18.2%	15	34.1%	11	25.0%	8	18.2%	2	4.5%
7. This school campus safe.	16	32.7%	20	40.8%	10	20.4%	2	4.1%	1	2.0%
8. This school campuses is kept clean and attractive.	9	18.8%	23	47.9%	8	16.7%	6	12.5%	2	4.2%
9. Schoolwide rules are enforced with fairness by school administrators.	7	14.6%	17	35.4%	13	27.1%	7	14.6%	4	8.3%
10. Principal and assistant principals listen to my concerns.	15	31.3%	17	35.4%	9	18.8%	3	6.3%	4	8.3%
11. Adequate instructional materials are available in the school.	7	14.6%	19	39.6%	16	33.3%	6	12.5%	0	0.0%
12. Quality leadership is provided by the Superintendent.	3	6.7%	13	28.9%	15	33.3%	7	15.6%	7	15.6%
13. Quality leadership is provided by the School Board.	2	4.3%	15	32.6%	16	34.8%	8	17.4%	5	10.9%

		A		В		C	D			F
	Count	Row N %								
14. Teachers in your school?	22	45.8%	15	31.3%	10	20.8%	1	2.1%	0	0.0%
15. Administrative staff in your school?	12	25.0%	17	35.4%	10	20.8%	4	8.3%	5	10.4%
16. Regional office?	4	11.1%	12	33.3%	18	50.0%	0	0.0%	2	5.6%
17. Transportation Department?	3	8.6%	14	40.0%	14	40.0%	2	5.7%	2	5.7%
18. Curriculum and Instruction department?	11	25.0%	16	36.4%	15	34.1%	1	2.3%	1	2.3%
19. Instructional Technology department?	7	15.9%	17	38.6%	12	27.3%	7	15.9%	1	2.3%
20. Personnel department?	9	22.0%	18	43.9%	12	29.3%	1	2.4%	1	2.4%
21. Choice plan?	2	4.9%	8	19.5%	20	48.8%	6	14.6%	5	12.2%
22. Budget department?	4	9.5%	8	19.0%	22	52.4%	6	14.3%	2	4.8%
23. Auditing department?	4	10.8%	8	21.6%	25	67.6%	0	0.0%	0	0.0%
24. MIS department?	3	7.7%	11	28.2%	21	53.8%	4	10.3%	0	0.0%
25. Office of Professional Standards?	5	12.5%	13	32.5%	18	45.0%	3	7.5%	1	2.5%
26. School Board in Pinellas County?	2	4.4%	14	31.1%	21	46.7%	4	8.9%	4	8.9%

	Very Well		V	Vell	Unsati	sfactorily	Very Uns	atisfactorily
	Count	Row N %	Count	Row N %	Count	Row N %	Count	Row N %
27. If you're school was included in year one of the "refresh" how well did the process go at	0	0.0%	16	69.6%	5	21.7%	2	8.7%
your school?								

	Very Extensively		Exte	nsively	Som	ewhat	Not	At All
	Count	Row N %	Count	Row N %	Count	Row N %	Count	Row N %
28. To what extent does your school use currently available technology	7	15.6%	27	60.0%	10	22.2%	1	2.2%
29. Is the behavior of your students on campus better?	0	0.0%	13	35.1%	20	54.1%	4	10.8%
30. To what extent has faculty and staff morale improved on your campus?	0	0.0%	5	11.9%	16	38.1%	21	50.0%

SCHOOL SAN JOSE ELEM	Count 53
----------------------	-------------

	Strong	dy Agree	A	gree	Ne	utral	Disagree		Strong	ly Disagree
	Count	Row N %	Count	Row N %	Count	Row N %	Count	Row N %	Count	Row N %
1. Teachers set high, appropriate, and achievable goals for each student.	27	51.9%	21	40.4%	4	7.7%	0	0.0%	0	0.0%
2. School personnel sent good example for students at this school.	28	52.8%	21	39.6%	4	7.5%	0	0.0%	0	0.0%
3. An atmosphere of respect, trust, and pride towards adult exists and this school.	17	32.1%	24	45.3%	11	20.8%	1	1.9%	0	0.0%
4. There is open communication among parents/guardians, faculty and administrators.	16	30.8%	26	50.0%	10	19.2%	0	0.0%	0	0.0%
5. Teachers and administrators work well together at this school.	22	41.5%	19	35.8%	11	20.8%	1	1.9%	0	0.0%
6. We have fully implemented Professional Learning Communities.	18	34.6%	20	38.5%	14	26.9%	0	0.0%	0	0.0%
7. This school campus safe.	26	49.1%	26	49.1%	1	1.9%	0	0.0%	0	0.0%
8. This school campuses is kept clean and attractive.	29	54.7%	19	35.8%	5	9.4%	0	0.0%	0	0.0%
9. Schoolwide rules are enforced with fairness by school administrators.	16	30.8%	21	40.4%	13	25.0%	2	3.8%	0	0.0%
10. Principal and assistant principals listen to my concerns.	24	45.3%	18	34.0%	11	20.8%	0	0.0%	0	0.0%
11. Adequate instructional materials are available in the school.	17	33.3%	21	41.2%	9	17.6%	2	3.9%	2	3.9%
12. Quality leadership is provided by the Superintendent.	4	7.7%	17	32.7%	22	42.3%	7	13.5%	2	3.8%
13. Quality leadership is provided by the School Board.	2	3.8%	18	34.6%	20	38.5%	8	15.4%	4	7.7%

		A		В		C	D		F	
	Count	Row N %								
14. Teachers in your school?	28	52.8%	20	37.7%	5	9.4%	0	0.0%	0	0.0%
15. Administrative staff in your school?	26	49.1%	18	34.0%	9	17.0%	0	0.0%	0	0.0%
16. Regional office?	9	18.0%	16	32.0%	20	40.0%	4	8.0%	1	2.0%
17. Transportation Department?	4	7.7%	17	32.7%	25	48.1%	5	9.6%	1	1.9%
18. Curriculum and Instruction department?	11	22.0%	20	40.0%	17	34.0%	1	2.0%	1	2.0%
19. Instructional Technology department?	10	20.0%	18	36.0%	20	40.0%	1	2.0%	1	2.0%
20. Personnel department?	12	23.5%	19	37.3%	18	35.3%	1	2.0%	1	2.0%
21. Choice plan?	1	2.0%	6	11.8%	23	45.1%	9	17.6%	12	23.5%
22. Budget department?	1	2.0%	8	16.0%	22	44.0%	8	16.0%	11	22.0%
23. Auditing department?	3	6.7%	8	17.8%	30	66.7%	2	4.4%	2	4.4%
24. MIS department?	7	14.6%	8	16.7%	28	58.3%	3	6.3%	2	4.2%
25. Office of Professional Standards?	8	16.3%	11	22.4%	27	55.1%	2	4.1%	1	2.0%
26. School Board in Pinellas County?	3	5.7%	10	18.9%	25	47.2%	12	22.6%	3	5.7%

	Very Well		Well		Unsatisfactorily		Very Uns	atisfactorily
	Count	Row N %	Count	Row N %	Count	Row N %	Count	Row N %
27. If you're school was included in year one of the "refresh" how well did the process go at	6	15.8%	22	57.9%	6	15.8%	1	10.5%
your school?	U	13.070	22	37.970	U	13.0 /0	4	10.5 /6

	Very Extensively		Exte	nsively	Son	ewhat	Not	At All
	Count	Row N %	Count	Row N %	Count	Row N %	Count	Row N %
28. To what extent does your school use currently available technology	5	10.4%	18	37.5%	25	52.1%	0	0.0%
29. Is the behavior of your students on campus better?	0	0.0%	6	13.3%	27	60.0%	12	26.7%
30. To what extent has faculty and staff morale improved on your campus?	4	8.9%	16	35.6%	16	35.6%	9	20.0%

	Strong	ly Agree	A	gree	Ne	utral	Disagree		Strongl	ly Disagree
	Count	Row N %	Count	Row N %	Count	Row N %	Count	Row N %	Count	Row N %
1. Teachers set high, appropriate, and achievable goals for each student.	17	43.6%	18	46.2%	4	10.3%	0	0.0%	0	0.0%
2. School personnel sent good example for students at this school.	11	27.5%	23	57.5%	3	7.5%	1	2.5%	2	5.0%
3. An atmosphere of respect, trust, and pride towards adult exists and this school.	5	12.5%	9	22.5%	6	15.0%	10	25.0%	10	25.0%
4. There is open communication among parents/guardians, faculty and administrators.	7	17.5%	4	10.0%	8	20.0%	11	27.5%	10	25.0%
5. Teachers and administrators work well together at this school.	4	10.5%	7	18.4%	6	15.8%	9	23.7%	12	31.6%
6. We have fully implemented Professional Learning Communities.	9	23.7%	17	44.7%	3	7.9%	6	15.8%	3	7.9%
7. This school campus safe.	4	10.3%	10	25.6%	6	15.4%	8	20.5%	11	28.2%
8. This school campuses is kept clean and attractive.	6	15.0%	13	32.5%	8	20.0%	9	22.5%	4	10.0%
9. Schoolwide rules are enforced with fairness by school administrators.	6	15.4%	6	15.4%	5	12.8%	10	25.6%	12	30.8%
10. Principal and assistant principals listen to my concerns.	9	23.1%	6	15.4%	9	23.1%	4	10.3%	11	28.2%
11. Adequate instructional materials are available in the school.	11	28.9%	20	52.6%	5	13.2%	2	5.3%	0	0.0%
12. Quality leadership is provided by the Superintendent.	1	2.7%	6	16.2%	8	21.6%	8	21.6%	14	37.8%
13. Quality leadership is provided by the School Board.	1	2.6%	10	26.3%	10	26.3%	12	31.6%	5	13.2%

		A		В		C		D		F
	Count	Row N %								
14. Teachers in your school?	17	42.5%	19	47.5%	4	10.0%	0	0.0%	0	0.0%
15. Administrative staff in your school?	5	12.8%	9	23.1%	7	17.9%	11	28.2%	7	17.9%
16. Regional office?	4	11.1%	6	16.7%	13	36.1%	8	22.2%	5	13.9%
17. Transportation Department?	3	8.3%	15	41.7%	16	44.4%	1	2.8%	1	2.8%
18. Curriculum and Instruction department?	9	24.3%	16	43.2%	9	24.3%	2	5.4%	1	2.7%
19. Instructional Technology department?	5	13.9%	17	47.2%	12	33.3%	2	5.6%	0	0.0%
20. Personnel department?	4	10.8%	17	45.9%	12	32.4%	3	8.1%	1	2.7%
21. Choice plan?	2	5.6%	2	5.6%	6	16.7%	7	19.4%	19	52.8%
22. Budget department?	1	2.8%	6	16.7%	9	25.0%	8	22.2%	12	33.3%
23. Auditing department?	3	8.8%	8	23.5%	15	44.1%	4	11.8%	4	11.8%
24. MIS department?	2	5.9%	9	26.5%	19	55.9%	2	5.9%	2	5.9%
25. Office of Professional Standards?	4	11.4%	13	37.1%	11	31.4%	3	8.6%	4	11.4%
26. School Board in Pinellas County?	2	5.6%	8	22.2%	15	41.7%	6	16.7%	5	13.9%

	Ver	y Well	l Well			sfactorily	Very Unsatisfactori	
	Count	Row N %	Count	Row N %	Count	Row N %	Count	Row N %
27. If you're school was included in year one of the "refresh" how well did the process go at	1	14.8%	17	63.0%	-5	18.5%	1	3.7%
your school?	4	14.070	17	03.0%	3	10.5%	1	3.7 70

	Very E	xtensively	Exte	nsively	Son	iewhat	Not At All	
	Count	Row N %	Count	Row N %	Count	Row N %	Count	Row N %
28. To what extent does your school use currently available technology	6	15.0%	26	65.0%	8	20.0%	0	0.0%
29. Is the behavior of your students on campus better?	1	2.5%	4	10.0%	10	25.0%	25	62.5%
30. To what extent has faculty and staff morale improved on your campus?	1	2.6%	4	10.5%	9	23.7%	24	63.2%

SCHOOL SEMINOLE ELEM	Count 50
----------------------	-------------

	Strong	ly Agree	A	gree	Ne	utral	Dis	agree	Strongl	y Disagree
	Count	Row N %	Count	Row N %	Count	Row N %	Count	Row N %	Count	Row N %
1. Teachers set high, appropriate, and achievable goals for each student.	24	50.0%	22	45.8%	1	2.1%	1	2.1%	0	0.0%
2. School personnel sent good example for students at this school.	17	35.4%	25	52.1%	4	8.3%	2	4.2%	0	0.0%
3. An atmosphere of respect, trust, and pride towards adult exists and this school.	11	22.4%	24	49.0%	8	16.3%	4	8.2%	2	4.1%
4. There is open communication among parents/guardians, faculty and administrators.	11	22.0%	25	50.0%	8	16.0%	6	12.0%	0	0.0%
5. Teachers and administrators work well together at this school.	11	22.4%	26	53.1%	10	20.4%	2	4.1%	0	0.0%
6. We have fully implemented Professional Learning Communities.	16	33.3%	28	58.3%	4	8.3%	0	0.0%	0	0.0%
7. This school campus safe.	16	32.0%	28	56.0%	5	10.0%	1	2.0%	0	0.0%
8. This school campuses is kept clean and attractive.	17	34.0%	19	38.0%	12	24.0%	2	4.0%	0	0.0%
9. Schoolwide rules are enforced with fairness by school administrators.	14	28.0%	20	40.0%	7	14.0%	5	10.0%	4	8.0%
10. Principal and assistant principals listen to my concerns.	16	32.7%	23	46.9%	5	10.2%	4	8.2%	1	2.0%
11. Adequate instructional materials are available in the school.	8	16.3%	30	61.2%	5	10.2%	6	12.2%	0	0.0%
12. Quality leadership is provided by the Superintendent.	3	6.3%	15	31.3%	21	43.8%	7	14.6%	2	4.2%
13. Quality leadership is provided by the School Board.	4	8.3%	17	35.4%	21	43.8%	4	8.3%	2	4.2%

		A		В		C		D		F
	Count	Row N %								
14. Teachers in your school?	31	62.0%	17	34.0%	2	4.0%	0	0.0%	0	0.0%
15. Administrative staff in your school?	25	50.0%	16	32.0%	5	10.0%	3	6.0%	1	2.0%
16. Regional office?	9	19.1%	24	51.1%	12	25.5%	2	4.3%	0	0.0%
17. Transportation Department?	7	14.0%	17	34.0%	20	40.0%	6	12.0%	0	0.0%
18. Curriculum and Instruction department?	9	18.8%	25	52.1%	10	20.8%	3	6.3%	1	2.1%
19. Instructional Technology department?	12	24.5%	23	46.9%	10	20.4%	2	4.1%	2	4.1%
20. Personnel department?	11	22.4%	25	51.0%	13	26.5%	0	0.0%	0	0.0%
21. Choice plan?	6	12.5%	11	22.9%	16	33.3%	8	16.7%	7	14.6%
22. Budget department?	4	8.2%	13	26.5%	18	36.7%	9	18.4%	5	10.2%
23. Auditing department?	5	11.6%	14	32.6%	21	48.8%	1	2.3%	2	4.7%
24. MIS department?	4	10.0%	15	37.5%	21	52.5%	0	0.0%	0	0.0%
25. Office of Professional Standards?	8	17.0%	19	40.4%	18	38.3%	2	4.3%	0	0.0%
26. School Board in Pinellas County?	5	10.6%	18	38.3%	17	36.2%	4	8.5%	3	6.4%

	Ver	y Well	V	Vell	Unsatis	sfactorily	Very Unsatisfactori	
	Count	Row N %	Count	Row N %	Count	Row N %	Count	Row N %
27. If you're school was included in year one of the "refresh" how well did the process go at	12	35.3%	20	58.8%	1	2.9%	1	2.9%
your school?	12	00.070		55.570		2.270	*	2.5 /0

	Very E	xtensively	Exte	nsively	Som	ewhat	Not	At All
	Count	Row N %	Count	Row N %	Count	Row N %	Count	Row N %
28. To what extent does your school use currently available technology	3	6.7%	29	64.4%	13	28.9%	0	0.0%
29. Is the behavior of your students on campus better?	5	10.9%	17	37.0%	20	43.5%	4	8.7%
30. To what extent has faculty and staff morale improved on your campus?	3	6.4%	18	38.3%	22	46.8%	4	8.5%

SCHOOL SEMINOLE HIGH Con

	Strong	ly Agree	A	gree	Ne	utral	Dis	agree	Strongl	y Disagree
	Count	Row N %	Count	Row N %	Count	Row N %	Count	Row N %	Count	Row N %
1. Teachers set high, appropriate, and achievable goals for each student.	42	33.1%	65	51.2%	12	9.4%	8	6.3%	0	0.0%
2. School personnel sent good example for students at this school.	26	20.6%	70	55.6%	15	11.9%	12	9.5%	3	2.4%
3. An atmosphere of respect, trust, and pride towards adult exists and this school.	11	8.7%	40	31.7%	21	16.7%	38	30.2%	16	12.7%
4. There is open communication among parents/guardians, faculty and administrators.	19	14.8%	55	43.0%	24	18.8%	18	14.1%	12	9.4%
5. Teachers and administrators work well together at this school.	17	13.4%	42	33.1%	35	27.6%	18	14.2%	15	11.8%
6. We have fully implemented Professional Learning Communities.	35	28.0%	61	48.8%	21	16.8%	6	4.8%	2	1.6%
7. This school campus safe.	22	17.2%	62	48.4%	24	18.8%	15	11.7%	5	3.9%
8. This school campuses is kept clean and attractive.	8	6.3%	49	38.3%	23	18.0%	29	22.7%	19	14.8%
9. Schoolwide rules are enforced with fairness by school administrators.	8	6.3%	21	16.4%	36	28.1%	37	28.9%	26	20.3%
10. Principal and assistant principals listen to my concerns.	26	20.3%	51	39.8%	27	21.1%	11	8.6%	13	10.2%
11. Adequate instructional materials are available in the school.	20	15.6%	63	49.2%	34	26.6%	10	7.8%	1	0.8%
12. Quality leadership is provided by the Superintendent.	3	2.4%	11	8.7%	42	33.3%	29	23.0%	41	32.5%
13. Quality leadership is provided by the School Board.	3	2.4%	17	13.4%	52	40.9%	26	20.5%	29	22.8%

		A		В		C		D		F
	Count	Row N %								
14. Teachers in your school?	40	31.3%	72	56.3%	15	11.7%	1	0.8%	0	0.0%
15. Administrative staff in your school?	18	14.1%	48	37.5%	36	28.1%	14	10.9%	12	9.4%
16. Regional office?	9	7.3%	36	29.3%	52	42.3%	22	17.9%	4	3.3%
17. Transportation Department?	10	8.5%	33	28.0%	45	38.1%	21	17.8%	9	7.6%
18. Curriculum and Instruction department?	19	15.3%	55	44.4%	39	31.5%	8	6.5%	3	2.4%
19. Instructional Technology department?	24	19.2%	56	44.8%	39	31.2%	3	2.4%	3	2.4%
20. Personnel department?	22	17.6%	54	43.2%	39	31.2%	7	5.6%	3	2.4%
21. Choice plan?	5	4.1%	13	10.7%	25	20.7%	26	21.5%	52	43.0%
22. Budget department?	4	3.4%	12	10.2%	45	38.1%	23	19.5%	34	28.8%
23. Auditing department?	6	5.4%	24	21.4%	61	54.5%	14	12.5%	7	6.3%
24. MIS department?	5	4.6%	33	30.3%	61	56.0%	7	6.4%	3	2.8%
25. Office of Professional Standards?	9	7.7%	30	25.6%	54	46.2%	17	14.5%	7	6.0%
26. School Board in Pinellas County?	5	4.1%	26	21.1%	44	35.8%	29	23.6%	19	15.4%

	Ver				Well Unsatisfactorily			tisfactorily
	Count	Row N %	Count	Row N %	Count	Row N %	Count	Row N %
27. If you're school was included in year one of the "refresh" how well did the process go at your school?	29	27.4%	68	64.2%	9	8.5%	0	0.0%

	Very Extensively		Exte	nsively	Som	iewhat	Not At All	
	Count	Row N %	Count	Row N %	Count	Row N %	Count	Row N %
28. To what extent does your school use currently available technology	15	12.2%	62	50.4%	46	37.4%	0	0.0%
29. Is the behavior of your students on campus better?	2	1.7%	13	10.7%	44	36.4%	62	51.2%
30. To what extent has faculty and staff morale improved on your campus?	5	4.2%	19	15.8%	41	34.2%	55	45.8%

SCHOOL SEMINOLE MID Count 78

	Strong	ly Agree	Ag	ree	Ne	eutral	I	Disagree	Strongly	Disagree
	Count	Row N %	Count	Row N %	Count	Row N %	Count	Row N %	Count	Row N %
1. Teachers set high, appropriate, and achievable goals for each student.	39	52.0%	32	42.7%	4	5.3%	0	0.0%	0	0.0%
2. School personnel sent good example for students at this school.	33	43.4%	37	48.7%	3	3.9%	3	3.9%	0	0.0%
3. An atmosphere of respect, trust, and pride towards adult exists and this school.	9	12.0%	29	38.7%	14	18.7%	16	21.3%	7	9.3%
4. There is open communication among parents/guardians, faculty and administrators.	12	16.2%	44	59.5%	12	16.2%	5	6.8%	1	1.4%
5. Teachers and administrators work well together at this school.	21	27.6%	38	50.0%	7	9.2%	7	9.2%	3	3.9%
6. We have fully implemented Professional Learning Communities.	25	33.8%	33	44.6%	14	18.9%	1	1.4%	1	1.4%
7. This school campus safe.	17	22.1%	40	51.9%	14	18.2%	6	7.8%	0	0.0%
8. This school campuses is kept clean and attractive.	42	55.3%	28	36.8%	3	3.9%	2	2.6%	1	1.3%
9. Schoolwide rules are enforced with fairness by school administrators.	10	13.2%	32	42.1%	8	10.5%	22	28.9%	4	5.3%
10. Principal and assistant principals listen to my concerns.	29	37.7%	29	37.7%	9	11.7%	7	9.1%	3	3.9%
11. Adequate instructional materials are available in the school.	26	35.1%	35	47.3%	10	13.5%	2	2.7%	1	1.4%
12. Quality leadership is provided by the Superintendent.	2	2.7%	11	14.7%	24	32.0%	22	29.3%	16	21.3%
13. Quality leadership is provided by the School Board.	1	1.3%	15	19.7%	33	43.4%	15	19.7%	12	15.8%

		A]	В		C		D		F
	Count	Row N %								
14. Teachers in your school?	54	71.1%	20	26.3%	2	2.6%	0	0.0%	0	0.0%
15. Administrative staff in your school?	39	50.6%	24	31.2%	8	10.4%	5	6.5%	1	1.3%
16. Regional office?	14	20.0%	18	25.7%	33	47.1%	4	5.7%	1	1.4%
17. Transportation Department?	9	12.7%	28	39.4%	23	32.4%	10	14.1%	1	1.4%
18. Curriculum and Instruction department?	17	23.6%	28	38.9%	23	31.9%	4	5.6%	0	0.0%
19. Instructional Technology department?	41	56.2%	20	27.4%	10	13.7%	2	2.7%	0	0.0%
20. Personnel department?	24	32.9%	25	34.2%	24	32.9%	0	0.0%	0	0.0%
21. Choice plan?	2	2.9%	6	8.6%	17	24.3%	20	28.6%	25	35.7%
22. Budget department?	5	7.4%	7	10.3%	23	33.8%	12	17.6%	21	30.9%
23. Auditing department?	8	13.1%	11	18.0%	32	52.5%	7	11.5%	3	4.9%
24. MIS department?	6	10.2%	13	22.0%	37	62.7%	2	3.4%	1	1.7%
25. Office of Professional Standards?	8	12.3%	23	35.4%	29	44.6%	4	6.2%	1	1.5%
26. School Board in Pinellas County?	4	5.6%	16	22.2%	25	34.7%	14	19.4%	13	18.1%

	Very Well		Well		Unsatisfactorily		Very Unsatisfactoril	
	Count	Row N %	Count	Row N %	Count	Row N %	Count	Row N %
27. If you're school was included in year one of the "refresh" how well did the process go at your school?	29	56.9%	21	41.2%	0	0.0%	1	2.0%

	Very Extensively		Exter	nsively	Somewhat		Not At All	
	Count	Row N %	Count	Row N %	Count	Row N %	Count	Row N %
28. To what extent does your school use currently available technology	37	49.3%	33	44.0%	5	6.7%	0	0.0%
29. Is the behavior of your students on campus better?	6	8.3%	12	16.7%	32	44.4%	22	30.6%
30. To what extent has faculty and staff morale improved on your campus?	6	8.8%	15	22.1%	34	50.0%	13	19.1%

$\begin{array}{c c} \text{SCHOOL} & 74\text{TH ST ELEM} & \begin{array}{c} Count \\ 54 \end{array} \end{array}$

	Strong	ly Agree	Ag	ree	Ne	eutral	I	Disagree	Strongly	y Disagree
	Count	Row N %	Count	Row N %	Count	Row N %	Count	Row N %	Count	Row N %
1. Teachers set high, appropriate, and achievable goals for each student.	15	28.3%	30	56.6%	8	15.1%	0	0.0%	0	0.0%
2. School personnel sent good example for students at this school.	15	27.8%	31	57.4%	7	13.0%	1	1.9%	0	0.0%
3. An atmosphere of respect, trust, and pride towards adult exists and this school.	5	9.4%	19	35.8%	12	22.6%	13	24.5%	4	7.5%
4. There is open communication among parents/guardians, faculty and administrators.	11	20.8%	24	45.3%	15	28.3%	3	5.7%	0	0.0%
5. Teachers and administrators work well together at this school.	13	24.1%	35	64.8%	5	9.3%	1	1.9%	0	0.0%
6. We have fully implemented Professional Learning Communities.	12	22.2%	28	51.9%	9	16.7%	5	9.3%	0	0.0%
7. This school campus safe.	9	16.7%	33	61.1%	6	11.1%	6	11.1%	0	0.0%
8. This school campuses is kept clean and attractive.	14	25.9%	32	59.3%	5	9.3%	2	3.7%	1	1.9%
9. Schoolwide rules are enforced with fairness by school administrators.	6	11.3%	28	52.8%	9	17.0%	9	17.0%	1	1.9%
10. Principal and assistant principals listen to my concerns.	21	38.9%	28	51.9%	3	5.6%	2	3.7%	0	0.0%
11. Adequate instructional materials are available in the school.	11	20.8%	29	54.7%	7	13.2%	5	9.4%	1	1.9%
12. Quality leadership is provided by the Superintendent.	1	1.9%	9	17.3%	24	46.2%	9	17.3%	9	17.3%
13. Quality leadership is provided by the School Board.	0	0.0%	11	20.8%	30	56.6%	10	18.9%	2	3.8%

		A]	В		C		D		F
	Count	Row N %	Count	Row N %	Count	Row N %	Count	Row N %	Count	Row N %
14. Teachers in your school?	15	27.8%	29	53.7%	10	18.5%	0	0.0%	0	0.0%
15. Administrative staff in your school?	20	37.0%	29	53.7%	4	7.4%	1	1.9%	0	0.0%
16. Regional office?	4	8.0%	25	50.0%	18	36.0%	2	4.0%	1	2.0%
17. Transportation Department?	4	7.5%	24	45.3%	19	35.8%	6	11.3%	0	0.0%
18. Curriculum and Instruction department?	12	22.6%	29	54.7%	10	18.9%	2	3.8%	0	0.0%
19. Instructional Technology department?	10	19.2%	27	51.9%	12	23.1%	3	5.8%	0	0.0%
20. Personnel department?	16	30.8%	29	55.8%	6	11.5%	1	1.9%	0	0.0%
21. Choice plan?	2	3.9%	9	17.6%	18	35.3%	14	27.5%	8	15.7%
22. Budget department?	0	0.0%	10	20.0%	26	52.0%	10	20.0%	4	8.0%
23. Auditing department?	1	2.1%	19	40.4%	26	55.3%	1	2.1%	0	0.0%
24. MIS department?	3	6.5%	18	39.1%	21	45.7%	3	6.5%	1	2.2%
25. Office of Professional Standards?	3	6.0%	27	54.0%	15	30.0%	2	4.0%	3	6.0%
26. School Board in Pinellas County?	0	0.0%	21	38.9%	22	40.7%	7	13.0%	4	7.4%

	Very Well		Well		Unsatisfactorily		Very Unsatisfactoril	
	Count	Row N %	Count	Row N %	Count	Row N %	Count	Row N %
27. If you're school was included in year one of the "refresh" how well did the process go at your school?	7	14.0%	29	58.0%	14	28.0%	0	0.0%

	Very Ex	Very Extensively		sively	Somewhat		Not At All	
	Count	Row N %	Count	Row N %	Count	Row N %	Count	Row N %
28. To what extent does your school use currently available technology	3	5.8%	36	69.2%	13	25.0%	0	0.0%
29. Is the behavior of your students on campus better?	0	0.0%	11	22.0%	29	58.0%	10	20.0%
30. To what extent has faculty and staff morale improved on your campus?	1	2.1%	10	20.8%	26	54.2%	11	22.9%

TOOLOG	SHORE ACRES	Count
SCHOOL	ELEM	45

	Strongl	y Agree	Aş	gree	Ne	eutral	Ι	Disagree	Strongly	Disagree
	Count	Row N %	Count	Row N %	Count	Row N %	Count	Row N %	Count	Row N %
1. Teachers set high, appropriate, and achievable goals for each student.	22	48.9%	23	51.1%	0	0.0%	0	0.0%	0	0.0%
2. School personnel sent good example for students at this school.	18	40.0%	22	48.9%	3	6.7%	2	4.4%	0	0.0%
3. An atmosphere of respect, trust, and pride towards adult exists and this school.	8	18.2%	20	45.5%	10	22.7%	5	11.4%	1	2.3%
4. There is open communication among parents/guardians, faculty and administrators.	10	22.2%	24	53.3%	9	20.0%	1	2.2%	1	2.2%
5. Teachers and administrators work well together at this school.	7	15.6%	23	51.1%	10	22.2%	4	8.9%	1	2.2%
6. We have fully implemented Professional Learning Communities.	28	62.2%	13	28.9%	3	6.7%	0	0.0%	1	2.2%
7. This school campus safe.	22	48.9%	19	42.2%	3	6.7%	1	2.2%	0	0.0%
8. This school campuses is kept clean and attractive.	14	31.8%	20	45.5%	4	9.1%	4	9.1%	2	4.5%
9. Schoolwide rules are enforced with fairness by school administrators.	8	17.8%	20	44.4%	8	17.8%	7	15.6%	2	4.4%
10. Principal and assistant principals listen to my concerns.	16	35.6%	20	44.4%	7	15.6%	2	4.4%	0	0.0%
11. Adequate instructional materials are available in the school.	22	48.9%	20	44.4%	2	4.4%	1	2.2%	0	0.0%
12. Quality leadership is provided by the Superintendent.	4	8.9%	13	28.9%	19	42.2%	6	13.3%	3	6.7%
13. Quality leadership is provided by the School Board.	6	13.3%	13	28.9%	18	40.0%	5	11.1%	3	6.7%

		A]	В		C		D		F
	Count	Row N %	Count	Row N %	Count	Row N %	Count	Row N %	Count	Row N %
14. Teachers in your school?	26	57.8%	16	35.6%	3	6.7%	0	0.0%	0	0.0%
15. Administrative staff in your school?	16	35.6%	15	33.3%	11	24.4%	2	4.4%	1	2.2%
16. Regional office?	11	25.6%	16	37.2%	15	34.9%	1	2.3%	0	0.0%
17. Transportation Department?	6	14.6%	19	46.3%	16	39.0%	0	0.0%	0	0.0%
18. Curriculum and Instruction department?	11	25.0%	29	65.9%	3	6.8%	1	2.3%	0	0.0%
19. Instructional Technology department?	15	34.1%	16	36.4%	11	25.0%	2	4.5%	0	0.0%
20. Personnel department?	10	23.8%	24	57.1%	8	19.0%	0	0.0%	0	0.0%
21. Choice plan?	2	4.9%	12	29.3%	14	34.1%	9	22.0%	4	9.8%
22. Budget department?	2	4.8%	10	23.8%	16	38.1%	8	19.0%	6	14.3%
23. Auditing department?	2	5.3%	16	42.1%	16	42.1%	4	10.5%	0	0.0%
24. MIS department?	4	11.1%	15	41.7%	17	47.2%	0	0.0%	0	0.0%
25. Office of Professional Standards?	8	20.0%	21	52.5%	10	25.0%	1	2.5%	0	0.0%
26. School Board in Pinellas County?	4	9.3%	19	44.2%	13	30.2%	5	11.6%	2	4.7%

	Very	Well	W	Well		sfactorily	Very Unsatisfactorily	
	Count	Row N %	Count	Row N %	Count	Row N %	Count	Row N %
27. If you're school was included in year one of the "refresh" how well did the process go at your school?	8	28.6%	9	32.1%	10	35.7%	1	3.6%

	Very Extensively		Extensively		Somewhat		N	ot At All
	Count	Row N %	Count	Row N %	Count	Row N %	Count	Row N %
28. To what extent does your school use currently available technology	23	51.1%	21	46.7%	1	2.2%	0	0.0%
29. Is the behavior of your students on campus better?	0	0.0%	12	28.6%	26	61.9%	4	9.5%
30. To what extent has faculty and staff morale improved on your campus?	2	4.5%	11	25.0%	17	38.6%	14	31.8%

SCHOOL JOHN HOPKINS MID $\frac{Count}{72}$
--

	Strong	ly Agree	Ag	ree	Ne	eutral	I	Disagree	Strongly	y Disagree
	Count	Row N %	Count	Row N %	Count	Row N %	Count	Row N %	Count	Row N %
1. Teachers set high, appropriate, and achievable goals for each student.	21	29.6%	42	59.2%	7	9.9%	1	1.4%	0	0.0%
2. School personnel sent good example for students at this school.	11	15.5%	47	66.2%	9	12.7%	3	4.2%	1	1.4%
3. An atmosphere of respect, trust, and pride towards adult exists and this school.	2	2.9%	12	17.4%	16	23.2%	24	34.8%	15	21.7%
4. There is open communication among parents/guardians, faculty and administrators.	2	2.8%	29	40.8%	17	23.9%	18	25.4%	5	7.0%
5. Teachers and administrators work well together at this school.	2	2.8%	30	41.7%	16	22.2%	16	22.2%	8	11.1%
6. We have fully implemented Professional Learning Communities.	6	8.3%	35	48.6%	17	23.6%	8	11.1%	6	8.3%
7. This school campus safe.	5	6.9%	28	38.9%	17	23.6%	18	25.0%	4	5.6%
8. This school campuses is kept clean and attractive.	7	9.7%	38	52.8%	15	20.8%	9	12.5%	3	4.2%
9. Schoolwide rules are enforced with fairness by school administrators.	2	2.8%	19	26.4%	14	19.4%	21	29.2%	16	22.2%
10. Principal and assistant principals listen to my concerns.	9	12.7%	24	33.8%	18	25.4%	12	16.9%	8	11.3%
11. Adequate instructional materials are available in the school.	11	15.5%	35	49.3%	12	16.9%	8	11.3%	5	7.0%
12. Quality leadership is provided by the Superintendent.	0	0.0%	16	22.2%	24	33.3%	14	19.4%	18	25.0%
13. Quality leadership is provided by the School Board.	0	0.0%	17	24.3%	28	40.0%	17	24.3%	8	11.4%

		A]	В		C		D		F
	Count	Row N %	Count	Row N %	Count	Row N %	Count	Row N %	Count	Row N %
14. Teachers in your school?	26	36.1%	34	47.2%	11	15.3%	1	1.4%	0	0.0%
15. Administrative staff in your school?	12	16.9%	13	18.3%	30	42.3%	10	14.1%	6	8.5%
16. Regional office?	3	4.6%	17	26.2%	37	56.9%	5	7.7%	3	4.6%
17. Transportation Department?	6	8.7%	33	47.8%	24	34.8%	3	4.3%	3	4.3%
18. Curriculum and Instruction department?	11	15.9%	34	49.3%	20	29.0%	4	5.8%	0	0.0%
19. Instructional Technology department?	12	17.4%	32	46.4%	17	24.6%	6	8.7%	2	2.9%
20. Personnel department?	13	18.8%	34	49.3%	19	27.5%	1	1.4%	2	2.9%
21. Choice plan?	2	2.9%	14	20.6%	28	41.2%	12	17.6%	12	17.6%
22. Budget department?	0	0.0%	11	15.7%	25	35.7%	20	28.6%	14	20.0%
23. Auditing department?	3	4.6%	19	29.2%	37	56.9%	3	4.6%	3	4.6%
24. MIS department?	2	3.0%	18	27.3%	39	59.1%	4	6.1%	3	4.5%
25. Office of Professional Standards?	5	7.7%	26	40.0%	27	41.5%	3	4.6%	4	6.2%
26. School Board in Pinellas County?	2	2.8%	20	27.8%	30	41.7%	15	20.8%	5	6.9%

	Very	Well	W	ell	Unsati	sfactorily	Very Unsatisfactorily	
	Count	Row N %	Count	Row N %	Count	Row N %	Count	Row N %
27. If you're school was included in year one of the "refresh" how well did the process go at your school?	10	18.5%	33	61.1%	5	9.3%	6	11.1%

	Very Ex	tensively	Exter	sively	Somewhat		N	ot At All
	Count	Row N %	Count	Row N %	Count	Row N %	Count	Row N %
28. To what extent does your school use currently available technology	2	2.9%	35	50.0%	33	47.1%	0	0.0%
29. Is the behavior of your students on campus better?	0	0.0%	4	5.8%	29	42.0%	36	52.2%
30. To what extent has faculty and staff morale improved on your campus?	0	0.0%	6	9.1%	25	37.9%	35	53.0%

SCHOOL SKICKEST ELEM 64	SCHOOL	SKYCREST ELEM	Count 64
-------------------------	--------	---------------	-------------

	Strong	ly Agree	Ag	ree	Ne	eutral	I	Disagree	Strongly	y Disagree
	Count	Row N %	Count	Row N %	Count	Row N %	Count	Row N %	Count	Row N %
1. Teachers set high, appropriate, and achievable goals for each student.	59	92.2%	5	7.8%	0	0.0%	0	0.0%	0	0.0%
2. School personnel sent good example for students at this school.	48	75.0%	14	21.9%	1	1.6%	1	1.6%	0	0.0%
3. An atmosphere of respect, trust, and pride towards adult exists and this school.	37	57.8%	20	31.3%	5	7.8%	1	1.6%	1	1.6%
4. There is open communication among parents/guardians, faculty and administrators.	38	59.4%	21	32.8%	4	6.3%	1	1.6%	0	0.0%
5. Teachers and administrators work well together at this school.	38	60.3%	18	28.6%	5	7.9%	2	3.2%	0	0.0%
6. We have fully implemented Professional Learning Communities.	56	88.9%	6	9.5%	1	1.6%	0	0.0%	0	0.0%
7. This school campus safe.	42	65.6%	18	28.1%	2	3.1%	2	3.1%	0	0.0%
8. This school campuses is kept clean and attractive.	16	25.0%	24	37.5%	16	25.0%	6	9.4%	2	3.1%
9. Schoolwide rules are enforced with fairness by school administrators.	35	54.7%	22	34.4%	3	4.7%	3	4.7%	1	1.6%
10. Principal and assistant principals listen to my concerns.	37	58.7%	19	30.2%	4	6.3%	2	3.2%	1	1.6%
11. Adequate instructional materials are available in the school.	43	67.2%	17	26.6%	4	6.3%	0	0.0%	0	0.0%
12. Quality leadership is provided by the Superintendent.	9	14.3%	23	36.5%	20	31.7%	11	17.5%	0	0.0%
13. Quality leadership is provided by the School Board.	6	9.5%	19	30.2%	27	42.9%	9	14.3%	2	3.2%

		A		В		С	D			F
	Count	Row N %								
14. Teachers in your school?	57	90.5%	5	7.9%	1	1.6%	0	0.0%	0	0.0%
15. Administrative staff in your school?	51	79.7%	6	9.4%	6	9.4%	1	1.6%	0	0.0%
16. Regional office?	6	9.4%	17	26.6%	29	45.3%	6	9.4%	6	9.4%
17. Transportation Department?	10	15.6%	25	39.1%	23	35.9%	6	9.4%	0	0.0%
18. Curriculum and Instruction department?	23	35.9%	24	37.5%	16	25.0%	1	1.6%	0	0.0%
19. Instructional Technology department?	21	33.3%	26	41.3%	15	23.8%	1	1.6%	0	0.0%
20. Personnel department?	19	30.2%	28	44.4%	15	23.8%	1	1.6%	0	0.0%
21. Choice plan?	4	6.3%	9	14.3%	25	39.7%	12	19.0%	13	20.6%
22. Budget department?	2	3.2%	15	24.2%	28	45.2%	12	19.4%	5	8.1%
23. Auditing department?	3	4.8%	17	27.4%	36	58.1%	5	8.1%	1	1.6%
24. MIS department?	4	7.0%	17	29.8%	36	63.2%	0	0.0%	0	0.0%
25. Office of Professional Standards?	7	11.3%	21	33.9%	27	43.5%	7	11.3%	0	0.0%
26. School Board in Pinellas County?	6	9.4%	21	32.8%	24	37.5%	10	15.6%	3	4.7%

	Very	Well	Vell Well		Unsatisfactorily		Very Unsatisfactorily	
	Count	Row N %	Count	Row N %	Count	Row N %	Count	Row N %
27. If you're school was included in year one of the "refresh" how well did the process go at your school?	28	50.9%	25	45.5%	1	1.8%	1	1.8%

	Very Ex	tensively	Exter	sively	Somewhat		N	ot At All
	Count	Row N %	Count	Row N %	Count	Row N %	Count	Row N %
28. To what extent does your school use currently available technology	23	36.5%	38	60.3%	2	3.2%	0	0.0%
29. Is the behavior of your students on campus better?	9	14.3%	35	55.6%	14	22.2%	5	7.9%
30. To what extent has faculty and staff morale improved on your campus?	12	19.7%	23	37.7%	18	29.5%	8	13.1%

$\begin{array}{c c} \text{SCHOOL} & \text{SKYVIEW ELEM} & \begin{array}{c} Count \\ 50 \end{array}$

	Strong	ly Agree	Ag	ree	Ne	eutral	I	Disagree	Strongly	Disagree
	Count	Row N %	Count	Row N %	Count	Row N %	Count	Row N %	Count	Row N %
1. Teachers set high, appropriate, and achievable goals for each student.	40	80.0%	10	20.0%	0	0.0%	0	0.0%	0	0.0%
2. School personnel sent good example for students at this school.	40	80.0%	10	20.0%	0	0.0%	0	0.0%	0	0.0%
3. An atmosphere of respect, trust, and pride towards adult exists and this school.	38	76.0%	10	20.0%	2	4.0%	0	0.0%	0	0.0%
4. There is open communication among parents/guardians, faculty and administrators.	36	72.0%	11	22.0%	3	6.0%	0	0.0%	0	0.0%
5. Teachers and administrators work well together at this school.	42	84.0%	8	16.0%	0	0.0%	0	0.0%	0	0.0%
6. We have fully implemented Professional Learning Communities.	36	72.0%	12	24.0%	2	4.0%	0	0.0%	0	0.0%
7. This school campus safe.	18	36.0%	14	28.0%	12	24.0%	5	10.0%	1	2.0%
8. This school campuses is kept clean and attractive.	25	50.0%	16	32.0%	7	14.0%	2	4.0%	0	0.0%
9. Schoolwide rules are enforced with fairness by school administrators.	36	72.0%	9	18.0%	3	6.0%	2	4.0%	0	0.0%
10. Principal and assistant principals listen to my concerns.	39	78.0%	10	20.0%	1	2.0%	0	0.0%	0	0.0%
11. Adequate instructional materials are available in the school.	27	54.0%	19	38.0%	3	6.0%	1	2.0%	0	0.0%
12. Quality leadership is provided by the Superintendent.	6	12.5%	9	18.8%	16	33.3%	8	16.7%	9	18.8%
13. Quality leadership is provided by the School Board.	5	10.2%	13	26.5%	23	46.9%	5	10.2%	3	6.1%

		A]	В		C		D		F
	Count	Row N %								
14. Teachers in your school?	40	80.0%	9	18.0%	1	2.0%	0	0.0%	0	0.0%
15. Administrative staff in your school?	37	75.5%	10	20.4%	1	2.0%	1	2.0%	0	0.0%
16. Regional office?	6	13.6%	22	50.0%	14	31.8%	2	4.5%	0	0.0%
17. Transportation Department?	6	14.3%	16	38.1%	17	40.5%	3	7.1%	0	0.0%
18. Curriculum and Instruction department?	10	23.8%	21	50.0%	10	23.8%	1	2.4%	0	0.0%
19. Instructional Technology department?	15	34.1%	21	47.7%	7	15.9%	1	2.3%	0	0.0%
20. Personnel department?	8	20.0%	25	62.5%	6	15.0%	1	2.5%	0	0.0%
21. Choice plan?	3	8.1%	10	27.0%	13	35.1%	8	21.6%	3	8.1%
22. Budget department?	2	5.6%	9	25.0%	15	41.7%	6	16.7%	4	11.1%
23. Auditing department?	4	12.5%	9	28.1%	18	56.3%	1	3.1%	0	0.0%
24. MIS department?	3	9.7%	11	35.5%	17	54.8%	0	0.0%	0	0.0%
25. Office of Professional Standards?	4	11.8%	16	47.1%	12	35.3%	1	2.9%	1	2.9%
26. School Board in Pinellas County?	2	4.8%	11	26.2%	21	50.0%	5	11.9%	3	7.1%

	Very	Well	Well		Unsatisfactorily		Very Unsatisfactoril	
	Count	Row N %	Count	Row N %	Count	Row N %	Count	Row N %
27. If you're school was included in year one of the "refresh" how well did the process go at your school?	11	28.2%	28	71.8%	0	0.0%	0	0.0%

	Very Ex	tensively	Exter	sively	Somewhat		N	ot At All
	Count	Row N %	Count	Row N %	Count	Row N %	Count	Row N %
28. To what extent does your school use currently available technology	13	27.1%	31	64.6%	4	8.3%	0	0.0%
29. Is the behavior of your students on campus better?	9	21.4%	15	35.7%	16	38.1%	2	4.8%
30. To what extent has faculty and staff morale improved on your campus?	9	22.5%	16	40.0%	13	32.5%	2	5.0%

COHOOI	SOUTHSIDE FUND	Count
SCHOOL	MID	43

	Strongl	y Agree		ree		utral		Disagree		y Disagree
	Count	Row N %	Count	Row N %	Count	Row N %	Count	Row N %	Count	Row N %
1. Teachers set high, appropriate, and achievable goals for each student.	33	76.7%	10	23.3%	0	0.0%	0	0.0%	0	0.0%
2. School personnel sent good example for students at this school.	31	72.1%	12	27.9%	0	0.0%	0	0.0%	0	0.0%
3. An atmosphere of respect, trust, and pride towards adult exists and this school.	25	58.1%	16	37.2%	0	0.0%	0	0.0%	2	4.7%
4. There is open communication among parents/guardians, faculty and administrators.	24	58.5%	16	39.0%	1	2.4%	0	0.0%	0	0.0%
5. Teachers and administrators work well together at this school.	21	48.8%	18	41.9%	4	9.3%	0	0.0%	0	0.0%
6. We have fully implemented Professional Learning Communities.	18	47.4%	16	42.1%	3	7.9%	1	2.6%	0	0.0%
7. This school campus safe.	19	44.2%	17	39.5%	7	16.3%	0	0.0%	0	0.0%
8. This school campuses is kept clean and attractive.	7	16.3%	15	34.9%	13	30.2%	4	9.3%	4	9.3%
9. Schoolwide rules are enforced with fairness by school administrators.	15	34.9%	20	46.5%	4	9.3%	4	9.3%	0	0.0%
10. Principal and assistant principals listen to my concerns.	24	55.8%	16	37.2%	3	7.0%	0	0.0%	0	0.0%
11. Adequate instructional materials are available in the school.	16	39.0%	19	46.3%	3	7.3%	3	7.3%	0	0.0%
12. Quality leadership is provided by the Superintendent.	4	9.8%	5	12.2%	0	0.0%	9	22.0%	23	56.1%
13. Quality leadership is provided by the School Board.	2	5.0%	3	7.5%	8	20.0%	15	37.5%	12	30.0%

		A]	В		C		D		F
	Count	Row N %								
14. Teachers in your school?	36	83.7%	7	16.3%	0	0.0%	0	0.0%	0	0.0%
15. Administrative staff in your school?	25	59.5%	14	33.3%	3	7.1%	0	0.0%	0	0.0%
16. Regional office?	8	24.2%	10	30.3%	11	33.3%	4	12.1%	0	0.0%
17. Transportation Department?	4	16.0%	7	28.0%	13	52.0%	1	4.0%	0	0.0%
18. Curriculum and Instruction department?	11	32.4%	13	38.2%	9	26.5%	1	2.9%	0	0.0%
19. Instructional Technology department?	8	22.9%	13	37.1%	11	31.4%	3	8.6%	0	0.0%
20. Personnel department?	10	29.4%	14	41.2%	10	29.4%	0	0.0%	0	0.0%
21. Choice plan?	3	11.1%	4	14.8%	11	40.7%	7	25.9%	2	7.4%
22. Budget department?	5	15.2%	6	18.2%	5	15.2%	7	21.2%	10	30.3%
23. Auditing department?	9	29.0%	13	41.9%	8	25.8%	1	3.2%	0	0.0%
24. MIS department?	7	28.0%	5	20.0%	12	48.0%	1	4.0%	0	0.0%
25. Office of Professional Standards?	6	17.6%	6	17.6%	8	23.5%	10	29.4%	4	11.8%
26. School Board in Pinellas County?	2	5.3%	4	10.5%	9	23.7%	14	36.8%	9	23.7%

	Very	y Well Well		Well		sfactorily	Very Unsatisfactoril	
	Count	Row N %	Count	Row N %	Count	Row N %	Count	Row N %
27. If you're school was included in year one of the "refresh" how well did the process go at your school?	9	25.0%	24	66.7%	3	8.3%	0	0.0%

	Very Ex	tensively	Exter	sively	Son	newhat	N	ot At All
	Count	Row N %	Count	Row N %	Count	Row N %	Count	Row N %
28. To what extent does your school use currently available technology	10	24.4%	25	61.0%	6	14.6%	0	0.0%
29. Is the behavior of your students on campus better?	4	11.8%	13	38.2%	12	35.3%	5	14.7%
30. To what extent has faculty and staff morale improved on your campus?	2	5.3%	5	13.2%	7	18.4%	24	63.2%

SCHOOL	SOUTH WARD	Count
SCHOOL	ELEM	27

ı	Strong	ly Agree	Ag	gree	Ne	utral	I	Disagree	Strongly	y Disagree
	Count	Row N %	Count	Row N %	Count	Row N %	Count	Row N %	Count	Row N %
1. Teachers set high, appropriate, and achievable goals for each student.	12	44.4%	13	48.1%	2	7.4%	0	0.0%	0	0.0%
2. School personnel sent good example for students at this school.	11	40.7%	14	51.9%	1	3.7%	1	3.7%	0	0.0%
3. An atmosphere of respect, trust, and pride towards adult exists and this school.	11	42.3%	8	30.8%	6	23.1%	1	3.8%	0	0.0%
4. There is open communication among parents/guardians, faculty and administrators.	8	29.6%	12	44.4%	5	18.5%	2	7.4%	0	0.0%
5. Teachers and administrators work well together at this school.	15	55.6%	8	29.6%	3	11.1%	1	3.7%	0	0.0%
6. We have fully implemented Professional Learning Communities.	15	57.7%	9	34.6%	2	7.7%	0	0.0%	0	0.0%
7. This school campus safe.	6	22.2%	14	51.9%	4	14.8%	3	11.1%	0	0.0%
8. This school campuses is kept clean and attractive.	3	11.1%	17	63.0%	4	14.8%	3	11.1%	0	0.0%
9. Schoolwide rules are enforced with fairness by school administrators.	5	18.5%	16	59.3%	4	14.8%	2	7.4%	0	0.0%
10. Principal and assistant principals listen to my concerns.	14	53.8%	10	38.5%	1	3.8%	1	3.8%	0	0.0%
11. Adequate instructional materials are available in the school.	12	44.4%	12	44.4%	2	7.4%	1	3.7%	0	0.0%
12. Quality leadership is provided by the Superintendent.	1	3.7%	2	7.4%	11	40.7%	5	18.5%	8	29.6%
13. Quality leadership is provided by the School Board.	1	3.7%	3	11.1%	15	55.6%	5	18.5%	3	11.1%

		A		В		С	D			F
	Count	Row N %								
14. Teachers in your school?	21	77.8%	4	14.8%	2	7.4%	0	0.0%	0	0.0%
15. Administrative staff in your school?	18	66.7%	4	14.8%	5	18.5%	0	0.0%	0	0.0%
16. Regional office?	6	22.2%	11	40.7%	7	25.9%	2	7.4%	1	3.7%
17. Transportation Department?	4	14.8%	11	40.7%	7	25.9%	4	14.8%	1	3.7%
18. Curriculum and Instruction department?	7	26.9%	12	46.2%	6	23.1%	1	3.8%	0	0.0%
19. Instructional Technology department?	5	18.5%	14	51.9%	5	18.5%	2	7.4%	1	3.7%
20. Personnel department?	8	30.8%	8	30.8%	7	26.9%	2	7.7%	1	3.8%
21. Choice plan?	1	3.8%	1	3.8%	10	38.5%	7	26.9%	7	26.9%
22. Budget department?	1	3.8%	2	7.7%	8	30.8%	8	30.8%	7	26.9%
23. Auditing department?	3	12.0%	6	24.0%	15	60.0%	0	0.0%	1	4.0%
24. MIS department?	2	7.7%	8	30.8%	15	57.7%	0	0.0%	1	3.8%
25. Office of Professional Standards?	2	7.7%	11	42.3%	12	46.2%	0	0.0%	1	3.8%
26. School Board in Pinellas County?	1	3.7%	6	22.2%	11	40.7%	6	22.2%	3	11.1%

	Very	Well	W	'ell	Unsati	sfactorily	Very Unsatisfactorily	
	Count	Row N %	Count	Row N %	Count	Row N %	Count	Row N %
27. If you're school was included in year one of the "refresh" how well did the process go at your school?	2	8.3%	20	83.3%	2	8.3%	0	0.0%

	Very Extensively		Extensively		sively Somew		N	ot At All
	Count	Row N %	Count	Row N %	Count	Row N %	Count	Row N %
28. To what extent does your school use currently available technology	7	25.9%	15	55.6%	5	18.5%	0	0.0%
29. Is the behavior of your students on campus better?	2	8.0%	9	36.0%	12	48.0%	2	8.0%
30. To what extent has faculty and staff morale improved on your campus?	0	0.0%	7	28.0%	12	48.0%	6	24.0%

0/

	Strong	ly Agree	Ag	ree	Ne	eutral	I	Disagree	Strongly	Disagree
	Count	Row N %	Count	Row N %	Count	Row N %	Count	Row N %	Count	Row N %
1. Teachers set high, appropriate, and achievable goals for each student.	55	82.1%	12	17.9%	0	0.0%	0	0.0%	0	0.0%
2. School personnel sent good example for students at this school.	53	79.1%	14	20.9%	0	0.0%	0	0.0%	0	0.0%
3. An atmosphere of respect, trust, and pride towards adult exists and this school.	37	55.2%	25	37.3%	4	6.0%	1	1.5%	0	0.0%
4. There is open communication among parents/guardians, faculty and administrators.	39	58.2%	22	32.8%	5	7.5%	1	1.5%	0	0.0%
5. Teachers and administrators work well together at this school.	30	44.8%	30	44.8%	6	9.0%	1	1.5%	0	0.0%
6. We have fully implemented Professional Learning Communities.	32	50.0%	22	34.4%	8	12.5%	2	3.1%	0	0.0%
7. This school campus safe.	33	49.3%	24	35.8%	10	14.9%	0	0.0%	0	0.0%
8. This school campuses is kept clean and attractive.	42	63.6%	21	31.8%	0	0.0%	3	4.5%	0	0.0%
9. Schoolwide rules are enforced with fairness by school administrators.	29	44.6%	30	46.2%	2	3.1%	4	6.2%	0	0.0%
10. Principal and assistant principals listen to my concerns.	35	53.8%	21	32.3%	5	7.7%	4	6.2%	0	0.0%
11. Adequate instructional materials are available in the school.	47	73.4%	15	23.4%	1	1.6%	1	1.6%	0	0.0%
12. Quality leadership is provided by the Superintendent.	5	7.8%	18	28.1%	20	31.3%	12	18.8%	9	14.1%
13. Quality leadership is provided by the School Board.	6	9.5%	24	38.1%	18	28.6%	13	20.6%	2	3.2%

		A]	В		C		D		F
	Count	Row N %								
14. Teachers in your school?	57	85.1%	10	14.9%	0	0.0%	0	0.0%	0	0.0%
15. Administrative staff in your school?	46	70.8%	15	23.1%	4	6.2%	0	0.0%	0	0.0%
16. Regional office?	15	27.3%	24	43.6%	15	27.3%	1	1.8%	0	0.0%
17. Transportation Department?	8	13.1%	27	44.3%	23	37.7%	2	3.3%	1	1.6%
18. Curriculum and Instruction department?	18	30.5%	33	55.9%	6	10.2%	2	3.4%	0	0.0%
19. Instructional Technology department?	11	20.8%	27	50.9%	12	22.6%	3	5.7%	0	0.0%
20. Personnel department?	19	31.1%	31	50.8%	11	18.0%	0	0.0%	0	0.0%
21. Choice plan?	3	5.2%	10	17.2%	23	39.7%	16	27.6%	6	10.3%
22. Budget department?	4	7.3%	15	27.3%	16	29.1%	13	23.6%	7	12.7%
23. Auditing department?	6	11.3%	23	43.4%	21	39.6%	3	5.7%	0	0.0%
24. MIS department?	5	9.8%	17	33.3%	24	47.1%	4	7.8%	1	2.0%
25. Office of Professional Standards?	12	21.4%	28	50.0%	16	28.6%	0	0.0%	0	0.0%
26. School Board in Pinellas County?	3	4.9%	28	45.9%	15	24.6%	12	19.7%	3	4.9%

	Very	Well	Well		Unsati	sfactorily	Very Unsatisfactorily	
	Count	Row N %	Count	Row N %	Count	Row N %	Count	Row N %
27. If you're school was included in year one of the "refresh" how well did the process go at your school?	4	16.7%	16	66.7%	3	12.5%	1	4.2%

	Very Ex	Very Extensively		Extensively		newhat	N	ot At All
	Count	Row N %	Count	Row N %	Count	Row N %	Count	Row N %
28. To what extent does your school use currently available technology	21	35.0%	36	60.0%	3	5.0%	0	0.0%
29. Is the behavior of your students on campus better?	8	14.5%	26	47.3%	18	32.7%	3	5.5%
30. To what extent has faculty and staff morale improved on your campus?	8	14.3%	28	50.0%	19	33.9%	1	1.8%

	RAWLINGS ELEM	Count 65
--	---------------	-------------

	Strongl	ly Agree	Ag	gree	Ne	eutral	I	Disagree	Strongly	Disagree
	Count	Row N %	Count	Row N %	Count	Row N %	Count	Row N %	Count	Row N %
1. Teachers set high, appropriate, and achievable goals for each student.	24	36.9%	36	55.4%	4	6.2%	1	1.5%	0	0.0%
2. School personnel sent good example for students at this school.	14	21.9%	41	64.1%	9	14.1%	0	0.0%	0	0.0%
3. An atmosphere of respect, trust, and pride towards adult exists and this school.	7	10.8%	30	46.2%	17	26.2%	10	15.4%	1	1.5%
4. There is open communication among parents/guardians, faculty and administrators.	4	6.2%	43	66.2%	15	23.1%	3	4.6%	0	0.0%
5. Teachers and administrators work well together at this school.	6	9.5%	28	44.4%	23	36.5%	6	9.5%	0	0.0%
6. We have fully implemented Professional Learning Communities.	14	21.5%	32	49.2%	13	20.0%	6	9.2%	0	0.0%
7. This school campus safe.	20	30.8%	39	60.0%	5	7.7%	1	1.5%	0	0.0%
8. This school campuses is kept clean and attractive.	14	22.2%	32	50.8%	9	14.3%	5	7.9%	3	4.8%
9. Schoolwide rules are enforced with fairness by school administrators.	7	10.8%	36	55.4%	11	16.9%	9	13.8%	2	3.1%
10. Principal and assistant principals listen to my concerns.	18	28.1%	29	45.3%	13	20.3%	3	4.7%	1	1.6%
11. Adequate instructional materials are available in the school.	11	17.5%	36	57.1%	12	19.0%	4	6.3%	0	0.0%
12. Quality leadership is provided by the Superintendent.	2	3.3%	25	41.7%	24	40.0%	6	10.0%	3	5.0%
13. Quality leadership is provided by the School Board.	1	1.7%	28	46.7%	25	41.7%	5	8.3%	1	1.7%

		A]	В		C		D		F
	Count	Row N %								
14. Teachers in your school?	37	57.8%	24	37.5%	3	4.7%	0	0.0%	0	0.0%
15. Administrative staff in your school?	18	28.6%	21	33.3%	18	28.6%	4	6.3%	2	3.2%
16. Regional office?	12	21.4%	23	41.1%	19	33.9%	2	3.6%	0	0.0%
17. Transportation Department?	11	18.6%	12	20.3%	21	35.6%	10	16.9%	5	8.5%
18. Curriculum and Instruction department?	13	22.4%	24	41.4%	18	31.0%	3	5.2%	0	0.0%
19. Instructional Technology department?	11	18.0%	28	45.9%	19	31.1%	3	4.9%	0	0.0%
20. Personnel department?	19	32.8%	21	36.2%	17	29.3%	0	0.0%	1	1.7%
21. Choice plan?	8	13.6%	7	11.9%	24	40.7%	7	11.9%	13	22.0%
22. Budget department?	7	13.0%	10	18.5%	20	37.0%	10	18.5%	7	13.0%
23. Auditing department?	10	20.0%	12	24.0%	22	44.0%	2	4.0%	4	8.0%
24. MIS department?	10	21.3%	15	31.9%	20	42.6%	1	2.1%	1	2.1%
25. Office of Professional Standards?	13	26.0%	18	36.0%	17	34.0%	1	2.0%	1	2.0%
26. School Board in Pinellas County?	9	16.7%	17	31.5%	23	42.6%	2	3.7%	3	5.6%

	Very Well		Well		Unsatisfactorily		Very Unsatisfactori	
	Count	Row N %	Count	Row N %	Count	Row N %	Count	Row N %
27. If you're school was included in year one of the "refresh" how well did the process go at your school?	4	9.1%	33	75.0%	5	11.4%	2	4.5%

	Very Extensively		Extensively		Somewhat		N	ot At All
	Count	Row N %	Count	Row N %	Count	Row N %	Count	Row N %
28. To what extent does your school use currently available technology	7	11.1%	32	50.8%	24	38.1%	0	0.0%
29. Is the behavior of your students on campus better?	4	6.6%	15	24.6%	35	57.4%	7	11.5%
30. To what extent has faculty and staff morale improved on your campus?	1	1.8%	12	21.1%	31	54.4%	13	22.8%

SCHOOL	SUNSET HILLS	Count
SCHOOL	ELEM	60

	Strong	y Agree	Ag	gree	Ne	eutral	Disagree		Strongly	Disagree
	Count	Row N %	Count	Row N %	Count	Row N %	Count	Row N %	Count	Row N %
1. Teachers set high, appropriate, and achievable goals for each student.	42	70.0%	18	30.0%	0	0.0%	0	0.0%	0	0.0%
2. School personnel sent good example for students at this school.	42	70.0%	17	28.3%	1	1.7%	0	0.0%	0	0.0%
3. An atmosphere of respect, trust, and pride towards adult exists and this school.	24	40.7%	30	50.8%	4	6.8%	1	1.7%	0	0.0%
4. There is open communication among parents/guardians, faculty and administrators.	24	40.0%	30	50.0%	6	10.0%	0	0.0%	0	0.0%
5. Teachers and administrators work well together at this school.	24	40.0%	27	45.0%	7	11.7%	2	3.3%	0	0.0%
6. We have fully implemented Professional Learning Communities.	39	65.0%	18	30.0%	3	5.0%	0	0.0%	0	0.0%
7. This school campus safe.	37	62.7%	21	35.6%	0	0.0%	1	1.7%	0	0.0%
8. This school campuses is kept clean and attractive.	35	59.3%	19	32.2%	4	6.8%	1	1.7%	0	0.0%
9. Schoolwide rules are enforced with fairness by school administrators.	23	39.0%	27	45.8%	6	10.2%	3	5.1%	0	0.0%
10. Principal and assistant principals listen to my concerns.	33	55.0%	21	35.0%	3	5.0%	3	5.0%	0	0.0%
11. Adequate instructional materials are available in the school.	28	47.5%	21	35.6%	7	11.9%	3	5.1%	0	0.0%
12. Quality leadership is provided by the Superintendent.	6	10.0%	12	20.0%	22	36.7%	13	21.7%	7	11.7%
13. Quality leadership is provided by the School Board.	4	6.7%	17	28.3%	23	38.3%	11	18.3%	5	8.3%

		A]	В		C		D		F
	Count	Row N %								
14. Teachers in your school?	52	86.7%	8	13.3%	0	0.0%	0	0.0%	0	0.0%
15. Administrative staff in your school?	37	63.8%	13	22.4%	8	13.8%	0	0.0%	0	0.0%
16. Regional office?	18	31.6%	16	28.1%	21	36.8%	2	3.5%	0	0.0%
17. Transportation Department?	9	15.5%	23	39.7%	21	36.2%	5	8.6%	0	0.0%
18. Curriculum and Instruction department?	13	23.2%	24	42.9%	13	23.2%	6	10.7%	0	0.0%
19. Instructional Technology department?	15	25.4%	18	30.5%	20	33.9%	4	6.8%	2	3.4%
20. Personnel department?	24	42.9%	21	37.5%	11	19.6%	0	0.0%	0	0.0%
21. Choice plan?	3	5.3%	9	15.8%	22	38.6%	12	21.1%	11	19.3%
22. Budget department?	5	8.9%	13	23.2%	21	37.5%	11	19.6%	6	10.7%
23. Auditing department?	11	19.6%	23	41.1%	19	33.9%	3	5.4%	0	0.0%
24. MIS department?	3	5.3%	17	29.8%	18	31.6%	15	26.3%	4	7.0%
25. Office of Professional Standards?	13	22.4%	23	39.7%	21	36.2%	1	1.7%	0	0.0%
26. School Board in Pinellas County?	6	10.2%	14	23.7%	23	39.0%	11	18.6%	5	8.5%

	Very Well		Well		Unsatisfactorily		Very Unsatisfactor	
	Count	Row N %	Count	Row N %	Count	Row N %	Count	Row N %
27. If you're school was included in year one of the "refresh" how well did the process go at your school?	10	20.0%	35	70.0%	3	6.0%	2	4.0%

	Very Extensively		Extensively		Somewhat		N	ot At All
	Count	Row N %	Count	Row N %	Count	Row N %	Count	Row N %
28. To what extent does your school use currently available technology	16	27.6%	33	56.9%	9	15.5%	0	0.0%
29. Is the behavior of your students on campus better?	8	13.8%	14	24.1%	33	56.9%	3	5.2%
30. To what extent has faculty and staff morale improved on your campus?	5	8.6%	24	41.4%	22	37.9%	7	12.1%

COMPA	TARPON SPGS	Count
SCHOOL	ELEM	70

		ly Agree		ree		eutral	Disagree			Disagree
	Count	Row N %	Count	Row N %	Count	Row N %	Count	Row N %	Count	Row N %
1. Teachers set high, appropriate, and achievable goals for each student.	46	67.6%	17	25.0%	4	5.9%	1	1.5%	0	0.0%
2. School personnel sent good example for students at this school.	41	59.4%	23	33.3%	5	7.2%	0	0.0%	0	0.0%
3. An atmosphere of respect, trust, and pride towards adult exists and this school.	34	50.0%	17	25.0%	15	22.1%	2	2.9%	0	0.0%
4. There is open communication among parents/guardians, faculty and administrators.	33	48.5%	24	35.3%	8	11.8%	3	4.4%	0	0.0%
5. Teachers and administrators work well together at this school.	35	51.5%	21	30.9%	11	16.2%	1	1.5%	0	0.0%
6. We have fully implemented Professional Learning Communities.	42	61.8%	20	29.4%	6	8.8%	0	0.0%	0	0.0%
7. This school campus safe.	34	48.6%	28	40.0%	5	7.1%	3	4.3%	0	0.0%
8. This school campuses is kept clean and attractive.	31	44.3%	28	40.0%	8	11.4%	2	2.9%	1	1.4%
9. Schoolwide rules are enforced with fairness by school administrators.	29	42.6%	24	35.3%	8	11.8%	5	7.4%	2	2.9%
10. Principal and assistant principals listen to my concerns.	36	52.2%	20	29.0%	9	13.0%	4	5.8%	0	0.0%
11. Adequate instructional materials are available in the school.	35	51.5%	20	29.4%	11	16.2%	2	2.9%	0	0.0%
12. Quality leadership is provided by the Superintendent.	12	18.2%	15	22.7%	11	16.7%	16	24.2%	12	18.2%
13. Quality leadership is provided by the School Board.	14	20.9%	19	28.4%	17	25.4%	11	16.4%	6	9.0%

		A]	В		C		D		F
	Count	Row N %	Count	Row N %	Count	Row N %	Count	Row N %	Count	Row N %
14. Teachers in your school?	54	79.4%	12	17.6%	2	2.9%	0	0.0%	0	0.0%
15. Administrative staff in your school?	39	56.5%	22	31.9%	6	8.7%	2	2.9%	0	0.0%
16. Regional office?	17	27.0%	21	33.3%	22	34.9%	1	1.6%	2	3.2%
17. Transportation Department?	4	6.5%	25	40.3%	25	40.3%	5	8.1%	3	4.8%
18. Curriculum and Instruction department?	20	32.3%	27	43.5%	12	19.4%	2	3.2%	1	1.6%
19. Instructional Technology department?	31	47.0%	22	33.3%	10	15.2%	2	3.0%	1	1.5%
20. Personnel department?	24	35.3%	32	47.1%	12	17.6%	0	0.0%	0	0.0%
21. Choice plan?	7	10.4%	9	13.4%	17	25.4%	11	16.4%	23	34.3%
22. Budget department?	10	15.4%	13	20.0%	21	32.3%	12	18.5%	9	13.8%
23. Auditing department?	13	22.0%	14	23.7%	31	52.5%	1	1.7%	0	0.0%
24. MIS department?	10	16.9%	21	35.6%	24	40.7%	2	3.4%	2	3.4%
25. Office of Professional Standards?	14	21.9%	24	37.5%	21	32.8%	3	4.7%	2	3.1%
26. School Board in Pinellas County?	13	19.1%	18	26.5%	24	35.3%	11	16.2%	2	2.9%

	Very Well		Well		Unsatis	sfactorily	rily Very Unsatisfacto	
	Count	Row N %	Count	Row N %	Count	Row N %	Count	Row N %
27. If you're school was included in year one of the "refresh" how well did the process go at your school?	9	18.0%	39	78.0%	0	0.0%	2	4.0%

	Very Extensively		Extensively		Somewhat		N	ot At All
	Count	Row N %	Count	Row N %	Count	Row N %	Count	Row N %
28. To what extent does your school use currently available technology	9	13.4%	37	55.2%	21	31.3%	0	0.0%
29. Is the behavior of your students on campus better?	2	2.9%	30	44.1%	26	38.2%	10	14.7%
30. To what extent has faculty and staff morale improved on your campus?	4	6.3%	31	48.4%	27	42.2%	2	3.1%

	Strong	ly Agree	Ag	ree	Ne	eutral	Disagree		Strongly	Disagree
	Count	Row N %	Count	Row N %	Count	Row N %	Count	Row N %	Count	Row N %
1. Teachers set high, appropriate, and achievable goals for each student.	26	22.2%	58	49.6%	24	20.5%	8	6.8%	1	0.9%
2. School personnel sent good example for students at this school.	24	20.5%	51	43.6%	27	23.1%	13	11.1%	2	1.7%
3. An atmosphere of respect, trust, and pride towards adult exists and this school.	8	6.9%	33	28.4%	24	20.7%	39	33.6%	12	10.3%
4. There is open communication among parents/guardians, faculty and administrators.	11	9.5%	51	44.0%	23	19.8%	25	21.6%	6	5.2%
5. Teachers and administrators work well together at this school.	8	6.9%	38	32.8%	30	25.9%	29	25.0%	11	9.5%
6. We have fully implemented Professional Learning Communities.	14	12.3%	41	36.0%	35	30.7%	14	12.3%	10	8.8%
7. This school campus safe.	16	13.7%	58	49.6%	21	17.9%	14	12.0%	8	6.8%
8. This school campuses is kept clean and attractive.	14	12.0%	57	48.7%	28	23.9%	12	10.3%	6	5.1%
9. Schoolwide rules are enforced with fairness by school administrators.	7	6.0%	23	19.8%	15	12.9%	41	35.3%	30	25.9%
10. Principal and assistant principals listen to my concerns.	19	16.1%	45	38.1%	21	17.8%	22	18.6%	11	9.3%
11. Adequate instructional materials are available in the school.	16	13.7%	44	37.6%	28	23.9%	20	17.1%	9	7.7%
12. Quality leadership is provided by the Superintendent.	4	3.4%	11	9.5%	38	32.8%	33	28.4%	30	25.9%
13. Quality leadership is provided by the School Board.	3	2.6%	20	17.2%	40	34.5%	33	28.4%	20	17.2%

		A]	В		C		D		F
	Count	Row N %								
14. Teachers in your school?	20	17.2%	69	59.5%	25	21.6%	1	0.9%	1	0.9%
15. Administrative staff in your school?	12	10.4%	32	27.8%	42	36.5%	22	19.1%	7	6.1%
16. Regional office?	4	4.0%	23	22.8%	56	55.4%	15	14.9%	3	3.0%
17. Transportation Department?	7	6.7%	41	39.0%	49	46.7%	3	2.9%	5	4.8%
18. Curriculum and Instruction department?	9	8.6%	36	34.3%	49	46.7%	8	7.6%	3	2.9%
19. Instructional Technology department?	6	5.7%	38	35.8%	43	40.6%	14	13.2%	5	4.7%
20. Personnel department?	16	15.0%	41	38.3%	43	40.2%	5	4.7%	2	1.9%
21. Choice plan?	1	0.9%	9	8.3%	26	24.1%	24	22.2%	48	44.4%
22. Budget department?	3	2.8%	8	7.4%	30	27.8%	28	25.9%	39	36.1%
23. Auditing department?	2	1.9%	18	17.3%	52	50.0%	18	17.3%	14	13.5%
24. MIS department?	4	4.2%	12	12.5%	68	70.8%	7	7.3%	5	5.2%
25. Office of Professional Standards?	3	2.9%	27	26.5%	43	42.2%	16	15.7%	13	12.7%
26. School Board in Pinellas County?	2	1.8%	20	18.3%	41	37.6%	27	24.8%	19	17.4%

	Very Well		Well		Unsatisfactorily		Very Unsatisfactori	
	Count	Row N %	Count	Row N %	Count	Row N %	Count	Row N %
27. If you're school was included in year one of the "refresh" how well did the process go at your school?	23	21.9%	68	64.8%	13	12.4%	1	1.0%

	Very Extensively		Extensively		Somewhat		N	ot At All
	Count	Row N %	Count	Row N %	Count	Row N %	Count	Row N %
28. To what extent does your school use currently available technology	14	12.5%	54	48.2%	44	39.3%	0	0.0%
29. Is the behavior of your students on campus better?	2	1.8%	7	6.1%	66	57.9%	39	34.2%
30. To what extent has faculty and staff morale improved on your campus?	2	1.8%	11	9.6%	51	44.7%	50	43.9%

|--|

	Strong	ly Agree	Ag	ree	Ne	eutral	Disagree		Strongly	y Disagree
	Count	Row N %	Count	Row N %	Count	Row N %	Count	Row N %	Count	Row N %
1. Teachers set high, appropriate, and achievable goals for each student.	35	43.8%	35	43.8%	9	11.3%	0	0.0%	1	1.3%
2. School personnel sent good example for students at this school.	23	29.1%	37	46.8%	12	15.2%	6	7.6%	1	1.3%
3. An atmosphere of respect, trust, and pride towards adult exists and this school.	12	15.4%	30	38.5%	18	23.1%	6	7.7%	12	15.4%
4. There is open communication among parents/guardians, faculty and administrators.	5	6.4%	23	29.5%	13	16.7%	21	26.9%	16	20.5%
5. Teachers and administrators work well together at this school.	4	5.0%	15	18.8%	19	23.8%	20	25.0%	22	27.5%
6. We have fully implemented Professional Learning Communities.	9	11.7%	19	24.7%	30	39.0%	7	9.1%	12	15.6%
7. This school campus safe.	12	15.0%	36	45.0%	16	20.0%	7	8.8%	9	11.3%
8. This school campuses is kept clean and attractive.	20	25.3%	42	53.2%	13	16.5%	3	3.8%	1	1.3%
9. Schoolwide rules are enforced with fairness by school administrators.	6	7.8%	18	23.4%	18	23.4%	19	24.7%	16	20.8%
10. Principal and assistant principals listen to my concerns.	8	10.3%	24	30.8%	13	16.7%	19	24.4%	14	17.9%
11. Adequate instructional materials are available in the school.	14	18.4%	28	36.8%	21	27.6%	8	10.5%	5	6.6%
12. Quality leadership is provided by the Superintendent.	2	2.6%	6	7.7%	17	21.8%	19	24.4%	34	43.6%
13. Quality leadership is provided by the School Board.	2	2.6%	13	16.7%	21	26.9%	18	23.1%	24	30.8%

		A]	В		C		D		F
	Count	Row N %								
14. Teachers in your school?	35	44.3%	35	44.3%	8	10.1%	0	0.0%	1	1.3%
15. Administrative staff in your school?	7	8.8%	14	17.5%	24	30.0%	19	23.8%	16	20.0%
16. Regional office?	4	5.5%	12	16.4%	35	47.9%	13	17.8%	9	12.3%
17. Transportation Department?	8	11.6%	17	24.6%	40	58.0%	3	4.3%	1	1.4%
18. Curriculum and Instruction department?	10	13.2%	22	28.9%	37	48.7%	4	5.3%	3	3.9%
19. Instructional Technology department?	16	20.8%	25	32.5%	31	40.3%	3	3.9%	2	2.6%
20. Personnel department?	11	14.7%	23	30.7%	32	42.7%	5	6.7%	4	5.3%
21. Choice plan?	6	8.2%	14	19.2%	35	47.9%	9	12.3%	9	12.3%
22. Budget department?	4	5.6%	13	18.1%	40	55.6%	7	9.7%	8	11.1%
23. Auditing department?	4	5.6%	18	25.4%	40	56.3%	6	8.5%	3	4.2%
24. MIS department?	5	7.0%	20	28.2%	38	53.5%	6	8.5%	2	2.8%
25. Office of Professional Standards?	5	7.0%	11	15.5%	39	54.9%	9	12.7%	7	9.9%
26. School Board in Pinellas County?	3	3.8%	10	12.5%	35	43.8%	15	18.8%	17	21.3%

	Very Well		Well		Unsatisfactorily		Very Unsatisfactori	
	Count	Row N %	Count	Row N %	Count	Row N %	Count	Row N %
27. If you're school was included in year one of the "refresh" how well did the process go at your school?	3	9.1%	21	63.6%	4	12.1%	5	15.2%

	Very Extensively		Extensively		Somewhat		N	ot At All
	Count	Row N %	Count	Row N %	Count	Row N %	Count	Row N %
28. To what extent does your school use currently available technology	14	18.9%	27	36.5%	33	44.6%	0	0.0%
29. Is the behavior of your students on campus better?	2	2.9%	11	15.9%	46	66.7%	10	14.5%
30. To what extent has faculty and staff morale improved on your campus?	1	1.4%	3	4.1%	11	14.9%	59	79.7%

SCHOOL TARP	RPON SPGS MID	Count 108
-------------	---------------	--------------

	Strong	ly Agree	Ag	ree	Ne	eutral	Disagree		Strongly	Disagree
	Count	Row N %	Count	Row N %	Count	Row N %	Count	Row N %	Count	Row N %
1. Teachers set high, appropriate, and achievable goals for each student.	47	45.2%	47	45.2%	6	5.8%	2	1.9%	2	1.9%
2. School personnel sent good example for students at this school.	42	40.8%	47	45.6%	8	7.8%	5	4.9%	1	1.0%
3. An atmosphere of respect, trust, and pride towards adult exists and this school.	14	13.6%	25	24.3%	22	21.4%	30	29.1%	12	11.7%
4. There is open communication among parents/guardians, faculty and administrators.	19	18.4%	31	30.1%	32	31.1%	15	14.6%	6	5.8%
5. Teachers and administrators work well together at this school.	16	15.5%	33	32.0%	28	27.2%	21	20.4%	5	4.9%
6. We have fully implemented Professional Learning Communities.	22	22.2%	29	29.3%	29	29.3%	18	18.2%	1	1.0%
7. This school campus safe.	9	8.9%	28	27.7%	20	19.8%	27	26.7%	17	16.8%
8. This school campuses is kept clean and attractive.	6	5.7%	24	22.6%	26	24.5%	37	34.9%	13	12.3%
9. Schoolwide rules are enforced with fairness by school administrators.	13	12.5%	23	22.1%	22	21.2%	29	27.9%	17	16.3%
10. Principal and assistant principals listen to my concerns.	33	31.4%	26	24.8%	30	28.6%	11	10.5%	5	4.8%
11. Adequate instructional materials are available in the school.	27	26.7%	45	44.6%	18	17.8%	10	9.9%	1	1.0%
12. Quality leadership is provided by the Superintendent.	6	5.9%	9	8.8%	24	23.5%	27	26.5%	36	35.3%
13. Quality leadership is provided by the School Board.	7	7.1%	12	12.1%	30	30.3%	35	35.4%	15	15.2%

		4]	В		C	D			F
	Count	Row N %								
14. Teachers in your school?	59	59.0%	31	31.0%	7	7.0%	3	3.0%	0	0.0%
15. Administrative staff in your school?	26	25.7%	32	31.7%	28	27.7%	13	12.9%	2	2.0%
16. Regional office?	10	10.9%	20	21.7%	43	46.7%	14	15.2%	5	5.4%
17. Transportation Department?	12	13.5%	34	38.2%	38	42.7%	4	4.5%	1	1.1%
18. Curriculum and Instruction department?	15	16.5%	33	36.3%	36	39.6%	6	6.6%	1	1.1%
19. Instructional Technology department?	12	14.0%	29	33.7%	35	40.7%	9	10.5%	1	1.2%
20. Personnel department?	21	22.8%	29	31.5%	35	38.0%	7	7.6%	0	0.0%
21. Choice plan?	4	4.2%	3	3.1%	30	31.3%	27	28.1%	32	33.3%
22. Budget department?	6	6.5%	7	7.6%	29	31.5%	25	27.2%	25	27.2%
23. Auditing department?	6	7.4%	16	19.8%	41	50.6%	11	13.6%	7	8.6%
24. MIS department?	5	6.0%	18	21.7%	43	51.8%	11	13.3%	6	7.2%
25. Office of Professional Standards?	12	14.0%	16	18.6%	47	54.7%	9	10.5%	2	2.3%
26. School Board in Pinellas County?	6	6.1%	16	16.2%	36	36.4%	25	25.3%	16	16.2%

	Very Well		W	'ell	Unsati	sfactorily	Very Unsatisfactorily	
	Count	Row N %	Count	Row N %	Count	Row N %	Count	Row N %
27. If you're school was included in year one of the "refresh" how well did the process go at your school?	11	14.1%	47	60.3%	17	21.8%	3	3.8%

	Very Ex	Very Extensively		sively	Somewhat		N	ot At All
	Count	Row N %	Count	Row N %	Count	Row N %	Count	Row N %
28. To what extent does your school use currently available technology	12	13.2%	34	37.4%	44	48.4%	1	1.1%
29. Is the behavior of your students on campus better?	4	4.3%	5	5.3%	34	36.2%	51	54.3%
30. To what extent has faculty and staff morale improved on your campus?	3	3.2%	12	12.9%	29	31.2%	49	52.7%

SCHOOL TYRONE ELEM Count 75

		ly Agree		ree		eutral	Disagree			Disagree
	Count	Row N %	Count	Row N %	Count	Row N %	Count	Row N %	Count	Row N %
1. Teachers set high, appropriate, and achievable goals for each student.	32	42.7%	42	56.0%	0	0.0%	1	1.3%	0	0.0%
2. School personnel sent good example for students at this school.	18	24.0%	49	65.3%	5	6.7%	3	4.0%	0	0.0%
3. An atmosphere of respect, trust, and pride towards adult exists and this school.	7	9.3%	40	53.3%	11	14.7%	11	14.7%	6	8.0%
4. There is open communication among parents/guardians, faculty and administrators.	9	12.3%	38	52.1%	15	20.5%	7	9.6%	4	5.5%
5. Teachers and administrators work well together at this school.	15	20.8%	37	51.4%	6	8.3%	9	12.5%	5	6.9%
6. We have fully implemented Professional Learning Communities.	19	26.0%	36	49.3%	15	20.5%	3	4.1%	0	0.0%
7. This school campus safe.	6	8.1%	33	44.6%	15	20.3%	16	21.6%	4	5.4%
8. This school campuses is kept clean and attractive.	9	12.3%	31	42.5%	23	31.5%	7	9.6%	3	4.1%
9. Schoolwide rules are enforced with fairness by school administrators.	16	21.3%	29	38.7%	12	16.0%	11	14.7%	7	9.3%
10. Principal and assistant principals listen to my concerns.	28	37.8%	29	39.2%	6	8.1%	8	10.8%	3	4.1%
11. Adequate instructional materials are available in the school.	17	23.0%	36	48.6%	11	14.9%	10	13.5%	0	0.0%
12. Quality leadership is provided by the Superintendent.	0	0.0%	14	18.7%	27	36.0%	22	29.3%	12	16.0%
13. Quality leadership is provided by the School Board.	0	0.0%	19	26.0%	29	39.7%	18	24.7%	7	9.6%

		A]	В		C		D		F
	Count	Row N %								
14. Teachers in your school?	34	45.3%	37	49.3%	4	5.3%	0	0.0%	0	0.0%
15. Administrative staff in your school?	32	42.7%	22	29.3%	10	13.3%	6	8.0%	5	6.7%
16. Regional office?	9	12.2%	28	37.8%	26	35.1%	6	8.1%	5	6.8%
17. Transportation Department?	6	8.1%	33	44.6%	30	40.5%	3	4.1%	2	2.7%
18. Curriculum and Instruction department?	12	16.0%	42	56.0%	19	25.3%	1	1.3%	1	1.3%
19. Instructional Technology department?	16	21.9%	31	42.5%	22	30.1%	4	5.5%	0	0.0%
20. Personnel department?	14	18.7%	38	50.7%	18	24.0%	3	4.0%	2	2.7%
21. Choice plan?	2	2.7%	9	12.3%	28	38.4%	19	26.0%	15	20.5%
22. Budget department?	3	4.1%	11	15.1%	27	37.0%	12	16.4%	20	27.4%
23. Auditing department?	3	4.2%	17	23.6%	40	55.6%	7	9.7%	5	6.9%
24. MIS department?	4	5.8%	22	31.9%	39	56.5%	3	4.3%	1	1.4%
25. Office of Professional Standards?	7	9.9%	33	46.5%	25	35.2%	3	4.2%	3	4.2%
26. School Board in Pinellas County?	4	5.4%	20	27.0%	27	36.5%	16	21.6%	7	9.5%

	Very Well		W	ell	Unsati	sfactorily	Very Unsatisfactorily		
	Count	Row N %	Count	Row N %	Count	Row N %	Count	Row N %	
27. If you're school was included in year one of the "refresh" how well did the process go at your school?	10	18.2%	36	65.5%	5	9.1%	4	7.3%	

	Very Ex	tensively	Exter	sively	Son	newhat	N	ot At All
	Count	Row N %	Count	Row N %	Count	Row N %	Count	Row N %
28. To what extent does your school use currently available technology	8	11.9%	30	44.8%	29	43.3%	0	0.0%
29. Is the behavior of your students on campus better?	2	3.0%	14	20.9%	36	53.7%	15	22.4%
30. To what extent has faculty and staff morale improved on your campus?	1	1.5%	21	30.9%	29	42.6%	17	25.0%

SCHOOL TYRONE MIDDLE	Count 67
----------------------	-------------

	Strong	y Agree	Ag	gree	Ne	utral	Disagree		Strongly	Disagree
	Count	Row N %	Count	Row N %	Count	Row N %	Count	Row N %	Count	Row N %
1. Teachers set high, appropriate, and achievable goals for each student.	19	28.4%	40	59.7%	4	6.0%	4	6.0%	0	0.0%
2. School personnel sent good example for students at this school.	13	19.4%	41	61.2%	10	14.9%	2	3.0%	1	1.5%
3. An atmosphere of respect, trust, and pride towards adult exists and this school.	2	3.0%	14	20.9%	10	14.9%	21	31.3%	20	29.9%
4. There is open communication among parents/guardians, faculty and administrators.	5	7.6%	29	43.9%	11	16.7%	18	27.3%	3	4.5%
5. Teachers and administrators work well together at this school.	5	7.7%	17	26.2%	18	27.7%	20	30.8%	5	7.7%
6. We have fully implemented Professional Learning Communities.	11	16.7%	30	45.5%	19	28.8%	6	9.1%	0	0.0%
7. This school campus safe.	5	7.7%	21	32.3%	14	21.5%	20	30.8%	5	7.7%
8. This school campuses is kept clean and attractive.	2	3.0%	18	27.3%	14	21.2%	27	40.9%	5	7.6%
9. Schoolwide rules are enforced with fairness by school administrators.	4	6.0%	18	26.9%	15	22.4%	24	35.8%	6	9.0%
10. Principal and assistant principals listen to my concerns.	14	20.9%	21	31.3%	15	22.4%	15	22.4%	2	3.0%
11. Adequate instructional materials are available in the school.	4	6.0%	20	29.9%	15	22.4%	25	37.3%	3	4.5%
12. Quality leadership is provided by the Superintendent.	3	4.6%	6	9.2%	21	32.3%	18	27.7%	17	26.2%
13. Quality leadership is provided by the School Board.	2	3.1%	14	21.5%	25	38.5%	17	26.2%	7	10.8%

		A]	В		C	D			F
	Count	Row N %	Count	Row N %	Count	Row N %	Count	Row N %	Count	Row N %
14. Teachers in your school?	20	30.3%	31	47.0%	13	19.7%	2	3.0%	0	0.0%
15. Administrative staff in your school?	15	22.4%	18	26.9%	19	28.4%	12	17.9%	3	4.5%
16. Regional office?	7	10.6%	20	30.3%	34	51.5%	4	6.1%	1	1.5%
17. Transportation Department?	8	12.3%	27	41.5%	26	40.0%	3	4.6%	1	1.5%
18. Curriculum and Instruction department?	5	7.9%	31	49.2%	24	38.1%	3	4.8%	0	0.0%
19. Instructional Technology department?	9	14.1%	24	37.5%	23	35.9%	5	7.8%	3	4.7%
20. Personnel department?	12	18.5%	30	46.2%	20	30.8%	3	4.6%	0	0.0%
21. Choice plan?	1	1.6%	11	17.2%	30	46.9%	10	15.6%	12	18.8%
22. Budget department?	1	1.6%	9	14.5%	27	43.5%	14	22.6%	11	17.7%
23. Auditing department?	3	4.8%	15	23.8%	38	60.3%	4	6.3%	3	4.8%
24. MIS department?	4	7.1%	13	23.2%	37	66.1%	2	3.6%	0	0.0%
25. Office of Professional Standards?	7	10.9%	24	37.5%	26	40.6%	7	10.9%	0	0.0%
26. School Board in Pinellas County?	5	8.1%	14	22.6%	26	41.9%	16	25.8%	1	1.6%

	Very Well		Well		Unsatisfactorily		Very Unsatisfactoril	
	Count	Row N %	Count	Row N %	Count	Row N %	Count	Row N %
27. If you're school was included in year one of the "refresh" how well did the process go at your school?	9	17.0%	30	56.6%	11	20.8%	3	5.7%

	Very Ex	tensively	Extensively		Somewhat		N	ot At All
	Count	Row N %	Count	Row N %	Count	Row N %	Count	Row N %
28. To what extent does your school use currently available technology	4	6.2%	20	30.8%	40	61.5%	1	1.5%
29. Is the behavior of your students on campus better?	0	0.0%	8	12.5%	23	35.9%	33	51.6%
30. To what extent has faculty and staff morale improved on your campus?	0	0.0%	9	14.3%	16	25.4%	38	60.3%

SCHOOL	THURGOOD	Count
SCHOOL	MARSHALL MID	55

		y Agree		gree		eutral		Disagree		Disagree
	Count	Row N %	Count	Row N %						
1. Teachers set high, appropriate, and achievable goals for each student.	38	70.4%	16	29.6%	0	0.0%	0	0.0%	0	0.0%
2. School personnel sent good example for students at this school.	35	64.8%	18	33.3%	1	1.9%	0	0.0%	0	0.0%
3. An atmosphere of respect, trust, and pride towards adult exists and this school.	24	43.6%	22	40.0%	6	10.9%	2	3.6%	1	1.8%
4. There is open communication among parents/guardians, faculty and administrators.	30	55.6%	17	31.5%	2	3.7%	4	7.4%	1	1.9%
5. Teachers and administrators work well together at this school.	26	48.1%	17	31.5%	6	11.1%	1	1.9%	4	7.4%
6. We have fully implemented Professional Learning Communities.	19	39.6%	20	41.7%	5	10.4%	3	6.3%	1	2.1%
7. This school campus safe.	37	67.3%	17	30.9%	1	1.8%	0	0.0%	0	0.0%
8. This school campuses is kept clean and attractive.	49	89.1%	6	10.9%	0	0.0%	0	0.0%	0	0.0%
9. Schoolwide rules are enforced with fairness by school administrators.	23	42.6%	20	37.0%	4	7.4%	6	11.1%	1	1.9%
10. Principal and assistant principals listen to my concerns.	26	47.3%	18	32.7%	6	10.9%	0	0.0%	5	9.1%
11. Adequate instructional materials are available in the school.	16	33.3%	23	47.9%	5	10.4%	4	8.3%	0	0.0%
12. Quality leadership is provided by the Superintendent.	0	0.0%	9	16.4%	15	27.3%	16	29.1%	15	27.3%
13. Quality leadership is provided by the School Board.	0	0.0%	13	23.6%	27	49.1%	12	21.8%	3	5.5%

		A]	В		C		D		F
	Count	Row N %								
14. Teachers in your school?	42	77.8%	10	18.5%	2	3.7%	0	0.0%	0	0.0%
15. Administrative staff in your school?	29	54.7%	12	22.6%	4	7.5%	7	13.2%	1	1.9%
16. Regional office?	5	12.2%	17	41.5%	17	41.5%	2	4.9%	0	0.0%
17. Transportation Department?	5	11.4%	21	47.7%	16	36.4%	2	4.5%	0	0.0%
18. Curriculum and Instruction department?	8	18.2%	22	50.0%	12	27.3%	1	2.3%	1	2.3%
19. Instructional Technology department?	11	26.8%	11	26.8%	17	41.5%	2	4.9%	0	0.0%
20. Personnel department?	7	13.5%	32	61.5%	13	25.0%	0	0.0%	0	0.0%
21. Choice plan?	2	4.3%	13	28.3%	17	37.0%	10	21.7%	4	8.7%
22. Budget department?	3	6.0%	15	30.0%	13	26.0%	13	26.0%	6	12.0%
23. Auditing department?	7	16.7%	15	35.7%	17	40.5%	2	4.8%	1	2.4%
24. MIS department?	4	11.8%	13	38.2%	16	47.1%	1	2.9%	0	0.0%
25. Office of Professional Standards?	8	20.0%	11	27.5%	17	42.5%	3	7.5%	1	2.5%
26. School Board in Pinellas County?	2	3.8%	16	30.2%	16	30.2%	15	28.3%	4	7.5%

	Very	Well	Well		Unsatisfactoril		Very Unsatisfactor	
	Count	Row N %	Count	Row N %	Count	Row N %	Count	Row N %
27. If you're school was included in year one of the "refresh" how well did the process go at your school?	6	25.0%	14	58.3%	4	16.7%	0	0.0%

	Very Ex	tensively	Exter	Extensively		newhat	N	ot At All
	Count	Row N %	Count	Row N %	Count	Row N %	Count	Row N %
28. To what extent does your school use currently available technology	12	26.7%	25	55.6%	8	17.8%	0	0.0%
29. Is the behavior of your students on campus better?	16	32.0%	19	38.0%	13	26.0%	2	4.0%
30. To what extent has faculty and staff morale improved on your campus?	8	17.4%	16	34.8%	14	30.4%	8	17.4%

SCHOOL	TARPON SPGS FUND	Count
SCHOOL	ELEM	32

	Strong	ly Agree	Ag	ree	Ne	utral	Ι	Disagree	Strongly	Disagree
	Count	Row N %	Count	Row N %	Count	Row N %	Count	Row N %	Count	Row N %
1. Teachers set high, appropriate, and achievable goals for each student.	20	66.7%	10	33.3%	0	0.0%	0	0.0%	0	0.0%
2. School personnel sent good example for students at this school.	21	65.6%	11	34.4%	0	0.0%	0	0.0%	0	0.0%
3. An atmosphere of respect, trust, and pride towards adult exists and this school.	21	65.6%	11	34.4%	0	0.0%	0	0.0%	0	0.0%
4. There is open communication among parents/guardians, faculty and administrators.	21	65.6%	10	31.3%	1	3.1%	0	0.0%	0	0.0%
5. Teachers and administrators work well together at this school.	22	68.8%	9	28.1%	1	3.1%	0	0.0%	0	0.0%
6. We have fully implemented Professional Learning Communities.	19	63.3%	11	36.7%	0	0.0%	0	0.0%	0	0.0%
7. This school campus safe.	22	68.8%	7	21.9%	3	9.4%	0	0.0%	0	0.0%
8. This school campuses is kept clean and attractive.	29	90.6%	3	9.4%	0	0.0%	0	0.0%	0	0.0%
9. Schoolwide rules are enforced with fairness by school administrators.	20	62.5%	10	31.3%	2	6.3%	0	0.0%	0	0.0%
10. Principal and assistant principals listen to my concerns.	28	87.5%	4	12.5%	0	0.0%	0	0.0%	0	0.0%
11. Adequate instructional materials are available in the school.	20	71.4%	7	25.0%	1	3.6%	0	0.0%	0	0.0%
12. Quality leadership is provided by the Superintendent.	7	22.6%	16	51.6%	5	16.1%	1	3.2%	2	6.5%
13. Quality leadership is provided by the School Board.	7	22.6%	13	41.9%	10	32.3%	1	3.2%	0	0.0%

		A]	В		C		D		F
	Count	Row N %								
14. Teachers in your school?	28	87.5%	4	12.5%	0	0.0%	0	0.0%	0	0.0%
15. Administrative staff in your school?	28	87.5%	3	9.4%	1	3.1%	0	0.0%	0	0.0%
16. Regional office?	13	44.8%	11	37.9%	4	13.8%	1	3.4%	0	0.0%
17. Transportation Department?	9	34.6%	7	26.9%	9	34.6%	0	0.0%	1	3.8%
18. Curriculum and Instruction department?	13	43.3%	14	46.7%	3	10.0%	0	0.0%	0	0.0%
19. Instructional Technology department?	10	33.3%	18	60.0%	2	6.7%	0	0.0%	0	0.0%
20. Personnel department?	11	36.7%	16	53.3%	3	10.0%	0	0.0%	0	0.0%
21. Choice plan?	4	13.8%	6	20.7%	10	34.5%	6	20.7%	3	10.3%
22. Budget department?	2	6.9%	7	24.1%	11	37.9%	5	17.2%	4	13.8%
23. Auditing department?	7	25.0%	9	32.1%	11	39.3%	1	3.6%	0	0.0%
24. MIS department?	5	17.9%	11	39.3%	11	39.3%	1	3.6%	0	0.0%
25. Office of Professional Standards?	8	27.6%	12	41.4%	9	31.0%	0	0.0%	0	0.0%
26. School Board in Pinellas County?	2	6.9%	12	41.4%	13	44.8%	2	6.9%	0	0.0%

	Very	Well	Well		Unsatisfactorily		Very Unsatisfactor	
	Count	Row N %	Count	Row N %	Count	Row N %	Count	Row N %
27. If you're school was included in year one of the "refresh" how well did the process go at your school?	8	42.1%	11	57.9%	0	0.0%	0	0.0%

	Very Ex	tensively	Extensively		Somewhat		N	ot At All
	Count	Row N %	Count	Row N %	Count	Row N %	Count	Row N %
28. To what extent does your school use currently available technology	9	31.0%	18	62.1%	2	6.9%	0	0.0%
29. Is the behavior of your students on campus better?	9	32.1%	13	46.4%	5	17.9%	1	3.6%
30. To what extent has faculty and staff morale improved on your campus?	5	17.2%	18	62.1%	4	13.8%	2	6.9%

SCHOOL	PALM HARBOR UNIV HIGH	Count 167
	0111111111	107

	Strong	ly Agree	Ag	ree	Ne	eutral	I	Disagree	Strongly	y Disagree
	Count	Row N %	Count	Row N %	Count	Row N %	Count	Row N %	Count	Row N %
1. Teachers set high, appropriate, and achievable goals for each student.	66	42.0%	73	46.5%	15	9.6%	2	1.3%	1	0.6%
2. School personnel sent good example for students at this school.	61	37.9%	79	49.1%	13	8.1%	7	4.3%	1	0.6%
3. An atmosphere of respect, trust, and pride towards adult exists and this school.	37	23.1%	66	41.3%	23	14.4%	26	16.3%	8	5.0%
4. There is open communication among parents/guardians, faculty and administrators.	52	32.3%	58	36.0%	25	15.5%	18	11.2%	8	5.0%
5. Teachers and administrators work well together at this school.	44	27.5%	63	39.4%	30	18.8%	16	10.0%	7	4.4%
6. We have fully implemented Professional Learning Communities.	49	31.0%	66	41.8%	30	19.0%	11	7.0%	2	1.3%
7. This school campus safe.	58	35.8%	82	50.6%	16	9.9%	6	3.7%	0	0.0%
8. This school campuses is kept clean and attractive.	67	40.9%	56	34.1%	22	13.4%	15	9.1%	4	2.4%
9. Schoolwide rules are enforced with fairness by school administrators.	39	24.4%	64	40.0%	29	18.1%	22	13.8%	6	3.8%
10. Principal and assistant principals listen to my concerns.	56	35.2%	54	34.0%	22	13.8%	15	9.4%	12	7.5%
11. Adequate instructional materials are available in the school.	49	32.2%	63	41.4%	29	19.1%	9	5.9%	2	1.3%
12. Quality leadership is provided by the Superintendent.	9	5.7%	29	18.2%	44	27.7%	35	22.0%	42	26.4%
13. Quality leadership is provided by the School Board.	9	5.5%	36	22.1%	51	31.3%	39	23.9%	28	17.2%

		4]	В		C		D		F
	Count	Row N %								
14. Teachers in your school?	92	57.9%	57	35.8%	10	6.3%	0	0.0%	0	0.0%
15. Administrative staff in your school?	60	37.0%	52	32.1%	32	19.8%	12	7.4%	6	3.7%
16. Regional office?	22	15.4%	55	38.5%	48	33.6%	14	9.8%	4	2.8%
17. Transportation Department?	17	11.6%	65	44.5%	52	35.6%	7	4.8%	5	3.4%
18. Curriculum and Instruction department?	42	28.8%	68	46.6%	33	22.6%	3	2.1%	0	0.0%
19. Instructional Technology department?	44	29.9%	61	41.5%	37	25.2%	5	3.4%	0	0.0%
20. Personnel department?	26	18.1%	69	47.9%	34	23.6%	12	8.3%	3	2.1%
21. Choice plan?	8	5.6%	20	14.1%	43	30.3%	33	23.2%	38	26.8%
22. Budget department?	10	7.0%	13	9.1%	53	37.1%	28	19.6%	39	27.3%
23. Auditing department?	14	10.9%	19	14.7%	68	52.7%	13	10.1%	15	11.6%
24. MIS department?	22	17.9%	37	30.1%	54	43.9%	6	4.9%	4	3.3%
25. Office of Professional Standards?	16	11.9%	44	32.6%	44	32.6%	16	11.9%	15	11.1%
26. School Board in Pinellas County?	10	6.4%	22	14.1%	60	38.5%	37	23.7%	27	17.3%

	Very	Well We		ell	Unsatisfactorily		Very U	Insatisfactorily
	Count	Row N %	Count	Row N %	Count	Row N %	Count	Row N %
27. If you're school was included in year one of the "refresh" how well did the process go at your school?	43	30.9%	89	64.0%	6	4.3%	1	0.7%

	Very Ex	tensively	vely Extens		Somewhat		N	ot At All
	Count	Row N %	Count	Row N %	Count	Row N %	Count	Row N %
28. To what extent does your school use currently available technology	43	28.3%	83	54.6%	24	15.8%	2	1.3%
29. Is the behavior of your students on campus better?	17	11.2%	43	28.3%	77	50.7%	15	9.9%
30. To what extent has faculty and staff morale improved on your campus?	13	8.3%	40	25.6%	48	30.8%	55	35.3%

SCHOOL	PALM HARBOR	Count
SCHOOL	COMMUN	13

	Strong	ly Agree	Ag	ree	Ne	eutral	I	Disagree	Strongly	Disagree
	Count	Row N %	Count	Row N %	Count	Row N %	Count	Row N %	Count	Row N %
1. Teachers set high, appropriate, and achievable goals for each student.	10	76.9%	3	23.1%	0	0.0%	0	0.0%	0	0.0%
2. School personnel sent good example for students at this school.	10	76.9%	3	23.1%	0	0.0%	0	0.0%	0	0.0%
3. An atmosphere of respect, trust, and pride towards adult exists and this school.	10	76.9%	3	23.1%	0	0.0%	0	0.0%	0	0.0%
4. There is open communication among parents/guardians, faculty and administrators.	9	75.0%	3	25.0%	0	0.0%	0	0.0%	0	0.0%
5. Teachers and administrators work well together at this school.	10	76.9%	3	23.1%	0	0.0%	0	0.0%	0	0.0%
6. We have fully implemented Professional Learning Communities.	8	80.0%	2	20.0%	0	0.0%	0	0.0%	0	0.0%
7. This school campus safe.	9	69.2%	4	30.8%	0	0.0%	0	0.0%	0	0.0%
8. This school campuses is kept clean and attractive.	10	76.9%	3	23.1%	0	0.0%	0	0.0%	0	0.0%
9. Schoolwide rules are enforced with fairness by school administrators.	11	91.7%	1	8.3%	0	0.0%	0	0.0%	0	0.0%
10. Principal and assistant principals listen to my concerns.	12	92.3%	1	7.7%	0	0.0%	0	0.0%	0	0.0%
11. Adequate instructional materials are available in the school.	9	75.0%	2	16.7%	1	8.3%	0	0.0%	0	0.0%
12. Quality leadership is provided by the Superintendent.	2	15.4%	6	46.2%	1	7.7%	3	23.1%	1	7.7%
13. Quality leadership is provided by the School Board.	2	15.4%	6	46.2%	1	7.7%	4	30.8%	0	0.0%

		A]	В		C		D		F
	Count	Row N %	Count	Row N %	Count	Row N %	Count	Row N %	Count	Row N %
14. Teachers in your school?	12	92.3%	1	7.7%	0	0.0%	0	0.0%	0	0.0%
15. Administrative staff in your school?	12	92.3%	1	7.7%	0	0.0%	0	0.0%	0	0.0%
16. Regional office?	6	60.0%	2	20.0%	2	20.0%	0	0.0%	0	0.0%
17. Transportation Department?	1	20.0%	2	40.0%	2	40.0%	0	0.0%	0	0.0%
18. Curriculum and Instruction department?	11	91.7%	1	8.3%	0	0.0%	0	0.0%	0	0.0%
19. Instructional Technology department?	4	40.0%	4	40.0%	2	20.0%	0	0.0%	0	0.0%
20. Personnel department?	6	60.0%	3	30.0%	1	10.0%	0	0.0%	0	0.0%
21. Choice plan?	2	18.2%	2	18.2%	5	45.5%	0	0.0%	2	18.2%
22. Budget department?	0	0.0%	2	40.0%	3	60.0%	0	0.0%	0	0.0%
23. Auditing department?	0	0.0%	3	60.0%	2	40.0%	0	0.0%	0	0.0%
24. MIS department?	2	33.3%	2	33.3%	2	33.3%	0	0.0%	0	0.0%
25. Office of Professional Standards?	3	30.0%	5	50.0%	2	20.0%	0	0.0%	0	0.0%
26. School Board in Pinellas County?	3	23.1%	4	30.8%	3	23.1%	3	23.1%	0	0.0%

	Very	Well	Vell Well			sfactorily	Very Unsatisfactorily	
	Count	Row N %	Count	Row N %	Count	Row N %	Count	Row N %
27. If you're school was included in year one of the "refresh" how well did the process go at your school?	0	0.0%	1	100.0%	0	0.0%	0	0.0%

	Very Ex	tensively	sively Extensi		Somewhat		N	ot At All
	Count	Row N %	Count	Row N %	Count	Row N %	Count	Row N %
28. To what extent does your school use currently available technology	2	15.4%	7	53.8%	4	30.8%	0	0.0%
29. Is the behavior of your students on campus better?	0	0.0%	3	75.0%	0	0.0%	1	25.0%
30. To what extent has faculty and staff morale improved on your campus?	3	42.9%	4	57.1%	0	0.0%	0	0.0%

SCHOOL	WALSINGHAM	Count
SCHOOL	ELEM	59

		ly Agree		gree		eutral		Disagree		Disagree
	Count	Row N %	Count	Row N %	Count	Row N %	Count	Row N %	Count	Row N %
1. Teachers set high, appropriate, and achievable goals for each student.	34	58.6%	23	39.7%	1	1.7%	0	0.0%	0	0.0%
2. School personnel sent good example for students at this school.	24	40.7%	33	55.9%	1	1.7%	1	1.7%	0	0.0%
3. An atmosphere of respect, trust, and pride towards adult exists and this school.	18	30.5%	30	50.8%	7	11.9%	3	5.1%	1	1.7%
4. There is open communication among parents/guardians, faculty and administrators.	19	32.2%	30	50.8%	3	5.1%	6	10.2%	1	1.7%
5. Teachers and administrators work well together at this school.	19	32.8%	31	53.4%	4	6.9%	2	3.4%	2	3.4%
6. We have fully implemented Professional Learning Communities.	29	50.0%	23	39.7%	4	6.9%	2	3.4%	0	0.0%
7. This school campus safe.	28	47.5%	25	42.4%	5	8.5%	1	1.7%	0	0.0%
8. This school campuses is kept clean and attractive.	10	17.2%	22	37.9%	14	24.1%	9	15.5%	3	5.2%
9. Schoolwide rules are enforced with fairness by school administrators.	18	30.5%	30	50.8%	6	10.2%	4	6.8%	1	1.7%
10. Principal and assistant principals listen to my concerns.	25	42.4%	25	42.4%	5	8.5%	3	5.1%	1	1.7%
11. Adequate instructional materials are available in the school.	21	35.6%	21	35.6%	10	16.9%	5	8.5%	2	3.4%
12. Quality leadership is provided by the Superintendent.	4	7.0%	20	35.1%	16	28.1%	11	19.3%	6	10.5%
13. Quality leadership is provided by the School Board.	5	8.9%	18	32.1%	21	37.5%	11	19.6%	1	1.8%

		A]	В		C		D		F
	Count	Row N %								
14. Teachers in your school?	43	72.9%	16	27.1%	0	0.0%	0	0.0%	0	0.0%
15. Administrative staff in your school?	25	43.1%	25	43.1%	5	8.6%	2	3.4%	1	1.7%
16. Regional office?	7	14.6%	21	43.8%	16	33.3%	4	8.3%	0	0.0%
17. Transportation Department?	10	18.9%	26	49.1%	14	26.4%	3	5.7%	0	0.0%
18. Curriculum and Instruction department?	12	22.6%	27	50.9%	12	22.6%	2	3.8%	0	0.0%
19. Instructional Technology department?	6	11.1%	28	51.9%	13	24.1%	5	9.3%	2	3.7%
20. Personnel department?	13	24.1%	29	53.7%	12	22.2%	0	0.0%	0	0.0%
21. Choice plan?	4	7.1%	9	16.1%	27	48.2%	9	16.1%	7	12.5%
22. Budget department?	1	2.0%	9	17.6%	19	37.3%	16	31.4%	6	11.8%
23. Auditing department?	2	4.0%	17	34.0%	27	54.0%	3	6.0%	1	2.0%
24. MIS department?	2	4.3%	17	37.0%	23	50.0%	4	8.7%	0	0.0%
25. Office of Professional Standards?	5	10.2%	23	46.9%	18	36.7%	1	2.0%	2	4.1%
26. School Board in Pinellas County?	4	7.3%	22	40.0%	21	38.2%	8	14.5%	0	0.0%

	Very	Well	Well		Unsatisfacto		orily Very Unsatisfa	
	Count	Row N %	Count	Row N %	Count	Row N %	Count	Row N %
27. If you're school was included in year one of the "refresh" how well did the process go at your school?	11	22.9%	28	58.3%	6	12.5%	3	6.3%

	Very Ex	tensively	Exter	sively	Somewhat		N	ot At All
	Count	Row N %	Count	Row N %	Count	Row N %	Count	Row N %
28. To what extent does your school use currently available technology	17	29.8%	33	57.9%	7	12.3%	0	0.0%
29. Is the behavior of your students on campus better?	9	16.7%	25	46.3%	16	29.6%	4	7.4%
30. To what extent has faculty and staff morale improved on your campus?	5	8.9%	35	62.5%	16	28.6%	0	0.0%

	Strong	ly Agree	Ag	ree	Ne	eutral	Disagree		Strongly	y Disagree
	Count	Row N %	Count	Row N %	Count	Row N %	Count	Row N %	Count	Row N %
1. Teachers set high, appropriate, and achievable goals for each student.	53	73.6%	16	22.2%	3	4.2%	0	0.0%	0	0.0%
2. School personnel sent good example for students at this school.	49	68.1%	23	31.9%	0	0.0%	0	0.0%	0	0.0%
3. An atmosphere of respect, trust, and pride towards adult exists and this school.	38	53.5%	28	39.4%	5	7.0%	0	0.0%	0	0.0%
4. There is open communication among parents/guardians, faculty and administrators.	38	52.8%	25	34.7%	7	9.7%	2	2.8%	0	0.0%
5. Teachers and administrators work well together at this school.	44	61.1%	24	33.3%	4	5.6%	0	0.0%	0	0.0%
6. We have fully implemented Professional Learning Communities.	29	42.0%	35	50.7%	5	7.2%	0	0.0%	0	0.0%
7. This school campus safe.	37	51.4%	29	40.3%	3	4.2%	2	2.8%	1	1.4%
8. This school campuses is kept clean and attractive.	45	62.5%	21	29.2%	2	2.8%	2	2.8%	2	2.8%
9. Schoolwide rules are enforced with fairness by school administrators.	19	26.8%	35	49.3%	15	21.1%	2	2.8%	0	0.0%
10. Principal and assistant principals listen to my concerns.	43	60.6%	26	36.6%	2	2.8%	0	0.0%	0	0.0%
11. Adequate instructional materials are available in the school.	51	72.9%	15	21.4%	4	5.7%	0	0.0%	0	0.0%
12. Quality leadership is provided by the Superintendent.	2	2.9%	2	2.9%	18	25.7%	20	28.6%	28	40.0%
13. Quality leadership is provided by the School Board.	2	2.9%	9	12.9%	31	44.3%	23	32.9%	5	7.1%

		A]	В		C		D		F
	Count	Row N %								
14. Teachers in your school?	53	73.6%	16	22.2%	3	4.2%	0	0.0%	0	0.0%
15. Administrative staff in your school?	46	64.8%	22	31.0%	3	4.2%	0	0.0%	0	0.0%
16. Regional office?	14	21.2%	30	45.5%	22	33.3%	0	0.0%	0	0.0%
17. Transportation Department?	4	6.0%	21	31.3%	34	50.7%	7	10.4%	1	1.5%
18. Curriculum and Instruction department?	19	28.8%	30	45.5%	16	24.2%	1	1.5%	0	0.0%
19. Instructional Technology department?	25	37.9%	24	36.4%	17	25.8%	0	0.0%	0	0.0%
20. Personnel department?	24	36.4%	22	33.3%	19	28.8%	1	1.5%	0	0.0%
21. Choice plan?	3	4.6%	5	7.7%	26	40.0%	16	24.6%	15	23.1%
22. Budget department?	3	4.9%	8	13.1%	24	39.3%	14	23.0%	12	19.7%
23. Auditing department?	5	8.5%	12	20.3%	40	67.8%	2	3.4%	0	0.0%
24. MIS department?	5	8.5%	17	28.8%	35	59.3%	2	3.4%	0	0.0%
25. Office of Professional Standards?	5	8.3%	24	40.0%	29	48.3%	2	3.3%	0	0.0%
26. School Board in Pinellas County?	2	2.9%	19	27.5%	28	40.6%	15	21.7%	5	7.2%

	Very	Well	Well		Unsatisfact		sfactorily Very Unsatisfa	
	Count	Row N %	Count	Row N %	Count	Row N %	Count	Row N %
27. If you're school was included in year one of the "refresh" how well did the process go at your school?	31	58.5%	20	37.7%	2	3.8%	0	0.0%

	Very Ex	Very Extensively		sively	Somewhat		N	ot At All
	Count	Row N %	Count	Row N %	Count	Row N %	Count	Row N %
28. To what extent does your school use currently available technology	23	31.9%	46	63.9%	3	4.2%	0	0.0%
29. Is the behavior of your students on campus better?	3	4.3%	15	21.4%	42	60.0%	10	14.3%
30. To what extent has faculty and staff morale improved on your campus?	3	4.8%	26	41.9%	27	43.5%	6	9.7%

SCHOOL WOODLAWN ELEM Count 50

	Strong	ly Agree	Ag	ree	Ne	eutral	Disagree		Strongly	Disagree
	Count	Row N %	Count	Row N %	Count	Row N %	Count	Row N %	Count	Row N %
1. Teachers set high, appropriate, and achievable goals for each student.	17	34.0%	29	58.0%	3	6.0%	1	2.0%	0	0.0%
2. School personnel sent good example for students at this school.	17	34.0%	22	44.0%	10	20.0%	1	2.0%	0	0.0%
3. An atmosphere of respect, trust, and pride towards adult exists and this school.	6	12.2%	16	32.7%	14	28.6%	13	26.5%	0	0.0%
4. There is open communication among parents/guardians, faculty and administrators.	6	12.0%	25	50.0%	12	24.0%	7	14.0%	0	0.0%
5. Teachers and administrators work well together at this school.	10	20.0%	26	52.0%	6	12.0%	8	16.0%	0	0.0%
6. We have fully implemented Professional Learning Communities.	7	14.6%	25	52.1%	8	16.7%	5	10.4%	3	6.3%
7. This school campus safe.	3	6.0%	34	68.0%	7	14.0%	6	12.0%	0	0.0%
8. This school campuses is kept clean and attractive.	6	12.0%	24	48.0%	10	20.0%	8	16.0%	2	4.0%
9. Schoolwide rules are enforced with fairness by school administrators.	10	20.4%	15	30.6%	9	18.4%	12	24.5%	3	6.1%
10. Principal and assistant principals listen to my concerns.	17	34.0%	22	44.0%	5	10.0%	5	10.0%	1	2.0%
11. Adequate instructional materials are available in the school.	14	28.6%	24	49.0%	10	20.4%	1	2.0%	0	0.0%
12. Quality leadership is provided by the Superintendent.	0	0.0%	11	22.4%	14	28.6%	11	22.4%	13	26.5%
13. Quality leadership is provided by the School Board.	0	0.0%	15	31.3%	23	47.9%	6	12.5%	4	8.3%

		A]	В		C		D		F
	Count	Row N %								
14. Teachers in your school?	28	58.3%	15	31.3%	5	10.4%	0	0.0%	0	0.0%
15. Administrative staff in your school?	22	44.9%	17	34.7%	7	14.3%	1	2.0%	2	4.1%
16. Regional office?	3	6.7%	10	22.2%	25	55.6%	6	13.3%	1	2.2%
17. Transportation Department?	2	4.4%	19	42.2%	22	48.9%	2	4.4%	0	0.0%
18. Curriculum and Instruction department?	6	13.3%	20	44.4%	16	35.6%	3	6.7%	0	0.0%
19. Instructional Technology department?	5	10.6%	24	51.1%	14	29.8%	3	6.4%	1	2.1%
20. Personnel department?	8	17.8%	24	53.3%	12	26.7%	0	0.0%	1	2.2%
21. Choice plan?	0	0.0%	10	22.7%	17	38.6%	9	20.5%	8	18.2%
22. Budget department?	0	0.0%	3	6.8%	21	47.7%	11	25.0%	9	20.5%
23. Auditing department?	1	2.4%	14	33.3%	23	54.8%	4	9.5%	0	0.0%
24. MIS department?	1	2.4%	10	23.8%	26	61.9%	5	11.9%	0	0.0%
25. Office of Professional Standards?	4	9.3%	16	37.2%	16	37.2%	4	9.3%	3	7.0%
26. School Board in Pinellas County?	2	4.4%	12	26.7%	19	42.2%	7	15.6%	5	11.1%

	Very	Well	Well		Unsatisfactori		y Very Unsatisfact	
	Count	Row N %	Count	Row N %	Count	Row N %	Count	Row N %
27. If you're school was included in year one of the "refresh" how well did the process go at your school?	1	2.4%	32	76.2%	8	19.0%	1	2.4%

	Very Ex	tensively	Extensively		Somewhat		Not At All	
	Count	Row N %	Count	Row N %	Count	Row N %	Count	Row N %
28. To what extent does your school use currently available technology	4	8.2%	28	57.1%	17	34.7%	0	0.0%
29. Is the behavior of your students on campus better?	7	14.6%	17	35.4%	18	37.5%	6	12.5%
30. To what extent has faculty and staff morale improved on your campus?	4	8.5%	13	27.7%	19	40.4%	11	23.4%

|--|

		ly Agree		ree		eutral		Disagree		Disagree
	Count	Row N %	Count	Row N %	Count	Row N %	Count	Row N %	Count	Row N %
1. Teachers set high, appropriate, and achievable goals for each student.	42	45.2%	40	43.0%	3	3.2%	6	6.5%	2	2.2%
2. School personnel sent good example for students at this school.	45	48.4%	39	41.9%	6	6.5%	2	2.2%	1	1.1%
3. An atmosphere of respect, trust, and pride towards adult exists and this school.	31	33.3%	33	35.5%	16	17.2%	12	12.9%	1	1.1%
4. There is open communication among parents/guardians, faculty and administrators.	41	44.1%	36	38.7%	10	10.8%	6	6.5%	0	0.0%
5. Teachers and administrators work well together at this school.	36	38.3%	38	40.4%	12	12.8%	6	6.4%	2	2.1%
6. We have fully implemented Professional Learning Communities.	33	35.9%	36	39.1%	14	15.2%	6	6.5%	3	3.3%
7. This school campus safe.	35	38.5%	42	46.2%	13	14.3%	1	1.1%	0	0.0%
8. This school campuses is kept clean and attractive.	40	42.6%	34	36.2%	9	9.6%	9	9.6%	2	2.1%
9. Schoolwide rules are enforced with fairness by school administrators.	21	22.6%	37	39.8%	19	20.4%	12	12.9%	4	4.3%
10. Principal and assistant principals listen to my concerns.	36	39.1%	36	39.1%	13	14.1%	4	4.3%	3	3.3%
11. Adequate instructional materials are available in the school.	32	35.2%	30	33.0%	24	26.4%	3	3.3%	2	2.2%
12. Quality leadership is provided by the Superintendent.	4	4.3%	6	6.5%	20	21.7%	23	25.0%	39	42.4%
13. Quality leadership is provided by the School Board.	6	6.5%	11	11.8%	27	29.0%	17	18.3%	32	34.4%

		A]	В		C		D		F
	Count	Row N %	Count	Row N %	Count	Row N %	Count	Row N %	Count	Row N %
14. Teachers in your school?	52	56.5%	29	31.5%	7	7.6%	1	1.1%	3	3.3%
15. Administrative staff in your school?	37	39.4%	32	34.0%	18	19.1%	6	6.4%	1	1.1%
16. Regional office?	14	16.9%	26	31.3%	30	36.1%	11	13.3%	2	2.4%
17. Transportation Department?	16	19.5%	25	30.5%	33	40.2%	8	9.8%	0	0.0%
18. Curriculum and Instruction department?	23	26.1%	39	44.3%	22	25.0%	4	4.5%	0	0.0%
19. Instructional Technology department?	31	36.0%	34	39.5%	14	16.3%	5	5.8%	2	2.3%
20. Personnel department?	20	23.8%	31	36.9%	28	33.3%	4	4.8%	1	1.2%
21. Choice plan?	4	4.5%	11	12.4%	25	28.1%	8	9.0%	41	46.1%
22. Budget department?	9	10.5%	8	9.3%	28	32.6%	16	18.6%	25	29.1%
23. Auditing department?	11	14.1%	18	23.1%	37	47.4%	6	7.7%	6	7.7%
24. MIS department?	10	14.5%	15	21.7%	38	55.1%	3	4.3%	3	4.3%
25. Office of Professional Standards?	10	13.0%	26	33.8%	30	39.0%	9	11.7%	2	2.6%
26. School Board in Pinellas County?	4	4.4%	17	18.7%	32	35.2%	11	12.1%	27	29.7%

	Very	Well	Well		Unsatisfactorily		Very Unsatisfactoril	
	Count	Row N %	Count	Row N %	Count	Row N %	Count	Row N %
27. If you're school was included in year one of the "refresh" how well did the process go at your school?	23	32.9%	44	62.9%	3	4.3%	0	0.0%

	Very Extensively		Extensively		Somewhat		N	ot At All
	Count	Row N %	Count	Row N %	Count	Row N %	Count	Row N %
28. To what extent does your school use currently available technology	28	31.1%	47	52.2%	15	16.7%	0	0.0%
29. Is the behavior of your students on campus better?	3	3.5%	22	25.9%	44	51.8%	16	18.8%
30. To what extent has faculty and staff morale improved on your campus?	4	4.8%	19	22.9%	26	31.3%	34	41.0%

SCHOOL	SOUTHERN OAK	Count
SCHOOL	ELEM	50

		y Agree		gree		utral		Disagree		Disagree
	Count	Row N %	Count	Row N %						
1. Teachers set high, appropriate, and achievable goals for each student.	27	55.1%	21	42.9%	1	2.0%	0	0.0%	0	0.0%
2. School personnel sent good example for students at this school.	23	47.9%	24	50.0%	1	2.1%	0	0.0%	0	0.0%
3. An atmosphere of respect, trust, and pride towards adult exists and this school.	10	20.4%	28	57.1%	10	20.4%	0	0.0%	1	2.0%
4. There is open communication among parents/guardians, faculty and administrators.	9	18.4%	34	69.4%	6	12.2%	0	0.0%	0	0.0%
5. Teachers and administrators work well together at this school.	10	20.4%	31	63.3%	7	14.3%	0	0.0%	1	2.0%
6. We have fully implemented Professional Learning Communities.	12	25.5%	30	63.8%	4	8.5%	1	2.1%	0	0.0%
7. This school campus safe.	18	36.7%	28	57.1%	2	4.1%	1	2.0%	0	0.0%
8. This school campuses is kept clean and attractive.	16	33.3%	27	56.3%	4	8.3%	1	2.1%	0	0.0%
9. Schoolwide rules are enforced with fairness by school administrators.	8	16.7%	30	62.5%	9	18.8%	1	2.1%	0	0.0%
10. Principal and assistant principals listen to my concerns.	13	27.1%	30	62.5%	5	10.4%	0	0.0%	0	0.0%
11. Adequate instructional materials are available in the school.	20	41.7%	24	50.0%	4	8.3%	0	0.0%	0	0.0%
12. Quality leadership is provided by the Superintendent.	4	8.3%	21	43.8%	12	25.0%	7	14.6%	4	8.3%
13. Quality leadership is provided by the School Board.	5	10.4%	24	50.0%	11	22.9%	5	10.4%	3	6.3%

		A]	В		C		D		F
	Count	Row N %								
14. Teachers in your school?	23	46.9%	24	49.0%	2	4.1%	0	0.0%	0	0.0%
15. Administrative staff in your school?	18	37.5%	27	56.3%	3	6.3%	0	0.0%	0	0.0%
16. Regional office?	5	11.4%	28	63.6%	7	15.9%	3	6.8%	1	2.3%
17. Transportation Department?	2	4.3%	14	30.4%	26	56.5%	2	4.3%	2	4.3%
18. Curriculum and Instruction department?	6	13.3%	27	60.0%	11	24.4%	1	2.2%	0	0.0%
19. Instructional Technology department?	5	11.6%	21	48.8%	14	32.6%	0	0.0%	3	7.0%
20. Personnel department?	6	13.6%	23	52.3%	14	31.8%	0	0.0%	1	2.3%
21. Choice plan?	2	4.4%	13	28.9%	20	44.4%	5	11.1%	5	11.1%
22. Budget department?	2	4.9%	10	24.4%	16	39.0%	6	14.6%	7	17.1%
23. Auditing department?	3	7.5%	15	37.5%	19	47.5%	1	2.5%	2	5.0%
24. MIS department?	3	8.3%	16	44.4%	14	38.9%	2	5.6%	1	2.8%
25. Office of Professional Standards?	5	12.2%	19	46.3%	14	34.1%	1	2.4%	2	4.9%
26. School Board in Pinellas County?	3	6.4%	25	53.2%	13	27.7%	3	6.4%	3	6.4%

	Very Well		Well		Unsatisfactorily		Very Unsatisfactoril	
	Count	Row N %	Count	Row N %	Count	Row N %	Count	Row N %
27. If you're school was included in year one of the "refresh" how well did the process go at your school?	37	78.7%	9	19.1%	1	2.1%	0	0.0%

	Very Extensively		Extensively		Somewhat		N	ot At All
	Count	Row N %	Count	Row N %	Count	Row N %	Count	Row N %
28. To what extent does your school use currently available technology	17	36.2%	24	51.1%	6	12.8%	0	0.0%
29. Is the behavior of your students on campus better?	1	2.3%	14	32.6%	21	48.8%	7	16.3%
30. To what extent has faculty and staff morale improved on your campus?	14	31.8%	19	43.2%	8	18.2%	3	6.8%

SCHOOL	CYPRESS WOODS	Count
SCHOOL	ELEM	65

	Strong	ly Agree	Ag	ree	Ne	utral	Ι	Disagree	Strongly	y Disagree
	Count	Row N %	Count	Row N %	Count	Row N %	Count	Row N %	Count	Row N %
1. Teachers set high, appropriate, and achievable goals for each student.	54	84.4%	9	14.1%	1	1.6%	0	0.0%	0	0.0%
2. School personnel sent good example for students at this school.	52	80.0%	13	20.0%	0	0.0%	0	0.0%	0	0.0%
3. An atmosphere of respect, trust, and pride towards adult exists and this school.	43	66.2%	20	30.8%	1	1.5%	1	1.5%	0	0.0%
4. There is open communication among parents/guardians, faculty and administrators.	45	69.2%	19	29.2%	1	1.5%	0	0.0%	0	0.0%
5. Teachers and administrators work well together at this school.	46	70.8%	18	27.7%	1	1.5%	0	0.0%	0	0.0%
6. We have fully implemented Professional Learning Communities.	42	66.7%	16	25.4%	4	6.3%	1	1.6%	0	0.0%
7. This school campus safe.	54	84.4%	9	14.1%	0	0.0%	1	1.6%	0	0.0%
8. This school campuses is kept clean and attractive.	52	81.3%	7	10.9%	4	6.3%	1	1.6%	0	0.0%
9. Schoolwide rules are enforced with fairness by school administrators.	39	60.0%	22	33.8%	3	4.6%	1	1.5%	0	0.0%
10. Principal and assistant principals listen to my concerns.	47	72.3%	13	20.0%	4	6.2%	1	1.5%	0	0.0%
11. Adequate instructional materials are available in the school.	29	46.8%	21	33.9%	7	11.3%	5	8.1%	0	0.0%
12. Quality leadership is provided by the Superintendent.	13	20.6%	14	22.2%	18	28.6%	10	15.9%	8	12.7%
13. Quality leadership is provided by the School Board.	8	12.9%	15	24.2%	24	38.7%	8	12.9%	7	11.3%

		A]	В		C		D		F
	Count	Row N %	Count	Row N %	Count	Row N %	Count	Row N %	Count	Row N %
14. Teachers in your school?	59	90.8%	5	7.7%	1	1.5%	0	0.0%	0	0.0%
15. Administrative staff in your school?	51	78.5%	11	16.9%	2	3.1%	1	1.5%	0	0.0%
16. Regional office?	14	23.3%	22	36.7%	17	28.3%	3	5.0%	4	6.7%
17. Transportation Department?	14	21.5%	28	43.1%	15	23.1%	4	6.2%	4	6.2%
18. Curriculum and Instruction department?	19	31.1%	27	44.3%	11	18.0%	4	6.6%	0	0.0%
19. Instructional Technology department?	9	14.8%	24	39.3%	19	31.1%	6	9.8%	3	4.9%
20. Personnel department?	21	34.4%	22	36.1%	15	24.6%	1	1.6%	2	3.3%
21. Choice plan?	3	5.0%	5	8.3%	20	33.3%	17	28.3%	15	25.0%
22. Budget department?	4	7.0%	11	19.3%	26	45.6%	10	17.5%	6	10.5%
23. Auditing department?	9	17.0%	9	17.0%	31	58.5%	3	5.7%	1	1.9%
24. MIS department?	9	18.0%	5	10.0%	32	64.0%	2	4.0%	2	4.0%
25. Office of Professional Standards?	8	16.0%	15	30.0%	25	50.0%	1	2.0%	1	2.0%
26. School Board in Pinellas County?	7	11.7%	14	23.3%	22	36.7%	12	20.0%	5	8.3%

	Very Well		W	'ell	Unsati	sfactorily	Very Unsatisfactorily	
	Count	Row N %	Count	Row N %	Count	Row N %	Count	Row N %
27. If you're school was included in year one of the "refresh" how well did the process go at your school?	4	8.7%	21	45.7%	20	43.5%	1	2.2%

	Very Ex	tensively	Extensively		Son	newhat	N	ot At All
	Count	Row N %	Count	Row N %	Count	Row N %	Count	Row N %
28. To what extent does your school use currently available technology	13	21.0%	36	58.1%	13	21.0%	0	0.0%
29. Is the behavior of your students on campus better?	7	11.7%	28	46.7%	24	40.0%	1	1.7%
30. To what extent has faculty and staff morale improved on your campus?	16	26.2%	29	47.5%	12	19.7%	4	6.6%

TOOLIDS	SUTHERLAND	Count
SCHOOL	ELEM	70

	Strong	ly Agree	Ag	ree	Ne	eutral	I	Disagree	Strongly	Disagree
	Count	Row N %	Count	Row N %	Count	Row N %	Count	Row N %	Count	Row N %
1. Teachers set high, appropriate, and achievable goals for each student.	42	60.0%	23	32.9%	5	7.1%	0	0.0%	0	0.0%
2. School personnel sent good example for students at this school.	40	57.1%	24	34.3%	4	5.7%	2	2.9%	0	0.0%
3. An atmosphere of respect, trust, and pride towards adult exists and this school.	19	27.5%	27	39.1%	16	23.2%	6	8.7%	1	1.4%
4. There is open communication among parents/guardians, faculty and administrators.	16	22.9%	34	48.6%	14	20.0%	5	7.1%	1	1.4%
5. Teachers and administrators work well together at this school.	17	25.0%	23	33.8%	16	23.5%	10	14.7%	2	2.9%
6. We have fully implemented Professional Learning Communities.	26	37.7%	31	44.9%	12	17.4%	0	0.0%	0	0.0%
7. This school campus safe.	28	40.6%	29	42.0%	9	13.0%	3	4.3%	0	0.0%
8. This school campuses is kept clean and attractive.	43	61.4%	20	28.6%	4	5.7%	2	2.9%	1	1.4%
9. Schoolwide rules are enforced with fairness by school administrators.	16	23.5%	24	35.3%	16	23.5%	9	13.2%	3	4.4%
10. Principal and assistant principals listen to my concerns.	23	33.3%	28	40.6%	11	15.9%	4	5.8%	3	4.3%
11. Adequate instructional materials are available in the school.	24	36.4%	24	36.4%	13	19.7%	5	7.6%	0	0.0%
12. Quality leadership is provided by the Superintendent.	5	7.4%	17	25.0%	24	35.3%	11	16.2%	11	16.2%
13. Quality leadership is provided by the School Board.	2	3.0%	20	29.9%	24	35.8%	13	19.4%	8	11.9%

		A]	В		C		D		F
	Count	Row N %								
14. Teachers in your school?	50	71.4%	18	25.7%	2	2.9%	0	0.0%	0	0.0%
15. Administrative staff in your school?	31	44.9%	19	27.5%	10	14.5%	7	10.1%	2	2.9%
16. Regional office?	11	19.6%	16	28.6%	21	37.5%	8	14.3%	0	0.0%
17. Transportation Department?	7	11.5%	18	29.5%	27	44.3%	4	6.6%	5	8.2%
18. Curriculum and Instruction department?	11	19.0%	21	36.2%	16	27.6%	8	13.8%	2	3.4%
19. Instructional Technology department?	12	20.7%	20	34.5%	14	24.1%	11	19.0%	1	1.7%
20. Personnel department?	18	28.1%	24	37.5%	18	28.1%	2	3.1%	2	3.1%
21. Choice plan?	3	4.5%	6	9.1%	19	28.8%	16	24.2%	22	33.3%
22. Budget department?	6	10.5%	11	19.3%	21	36.8%	7	12.3%	12	21.1%
23. Auditing department?	7	14.9%	12	25.5%	22	46.8%	5	10.6%	1	2.1%
24. MIS department?	6	14.6%	7	17.1%	26	63.4%	2	4.9%	0	0.0%
25. Office of Professional Standards?	9	18.8%	13	27.1%	20	41.7%	3	6.3%	3	6.3%
26. School Board in Pinellas County?	6	9.7%	12	19.4%	25	40.3%	10	16.1%	9	14.5%

	Very Well		W	'ell	Unsati	sfactorily	Very Unsatisfactorily	
	Count	Row N %	Count	Row N %	Count	Row N %	Count	Row N %
27. If you're school was included in year one of the "refresh" how well did the process go at your school?	7	22.6%	19	61.3%	5	16.1%	0	0.0%

	Very Ex	Very Extensively		nsively	Son	newhat	N	ot At All
	Count	Row N %	Count	Row N %	Count	Row N %	Count	Row N %
28. To what extent does your school use currently available technology	8	13.1%	31	50.8%	22	36.1%	0	0.0%
29. Is the behavior of your students on campus better?	4	6.5%	13	21.0%	28	45.2%	17	27.4%
30. To what extent has faculty and staff morale improved on your campus?	2	3.2%	14	22.2%	27	42.9%	20	31.7%

TOOLOG	LAKE ST. GEORGE	Count
SCHOOL	ELEM	42

	Strong	ly Agree	Ag	ree	Ne	utral	Ι	Disagree	Strongly	Disagree
	Count	Row N %	Count	Row N %	Count	Row N %	Count	Row N %	Count	Row N %
1. Teachers set high, appropriate, and achievable goals for each student.	38	90.5%	4	9.5%	0	0.0%	0	0.0%	0	0.0%
2. School personnel sent good example for students at this school.	36	85.7%	6	14.3%	0	0.0%	0	0.0%	0	0.0%
3. An atmosphere of respect, trust, and pride towards adult exists and this school.	32	76.2%	7	16.7%	3	7.1%	0	0.0%	0	0.0%
4. There is open communication among parents/guardians, faculty and administrators.	29	69.0%	12	28.6%	1	2.4%	0	0.0%	0	0.0%
5. Teachers and administrators work well together at this school.	38	90.5%	3	7.1%	1	2.4%	0	0.0%	0	0.0%
6. We have fully implemented Professional Learning Communities.	35	83.3%	5	11.9%	2	4.8%	0	0.0%	0	0.0%
7. This school campus safe.	31	73.8%	11	26.2%	0	0.0%	0	0.0%	0	0.0%
8. This school campuses is kept clean and attractive.	34	81.0%	6	14.3%	2	4.8%	0	0.0%	0	0.0%
9. Schoolwide rules are enforced with fairness by school administrators.	30	71.4%	11	26.2%	1	2.4%	0	0.0%	0	0.0%
10. Principal and assistant principals listen to my concerns.	33	78.6%	8	19.0%	1	2.4%	0	0.0%	0	0.0%
11. Adequate instructional materials are available in the school.	32	78.0%	8	19.5%	1	2.4%	0	0.0%	0	0.0%
12. Quality leadership is provided by the Superintendent.	4	9.8%	8	19.5%	17	41.5%	7	17.1%	5	12.2%
13. Quality leadership is provided by the School Board.	5	12.2%	15	36.6%	15	36.6%	6	14.6%	0	0.0%

		A]	В		C		D		F
	Count	Row N %								
14. Teachers in your school?	37	88.1%	5	11.9%	0	0.0%	0	0.0%	0	0.0%
15. Administrative staff in your school?	38	90.5%	4	9.5%	0	0.0%	0	0.0%	0	0.0%
16. Regional office?	19	50.0%	15	39.5%	4	10.5%	0	0.0%	0	0.0%
17. Transportation Department?	7	18.4%	18	47.4%	10	26.3%	2	5.3%	1	2.6%
18. Curriculum and Instruction department?	17	44.7%	19	50.0%	2	5.3%	0	0.0%	0	0.0%
19. Instructional Technology department?	11	28.9%	18	47.4%	6	15.8%	3	7.9%	0	0.0%
20. Personnel department?	20	55.6%	13	36.1%	3	8.3%	0	0.0%	0	0.0%
21. Choice plan?	5	13.2%	9	23.7%	11	28.9%	8	21.1%	5	13.2%
22. Budget department?	5	14.7%	9	26.5%	14	41.2%	5	14.7%	1	2.9%
23. Auditing department?	9	27.3%	13	39.4%	10	30.3%	1	3.0%	0	0.0%
24. MIS department?	8	29.6%	9	33.3%	8	29.6%	2	7.4%	0	0.0%
25. Office of Professional Standards?	11	34.4%	13	40.6%	7	21.9%	1	3.1%	0	0.0%
26. School Board in Pinellas County?	6	16.7%	15	41.7%	12	33.3%	3	8.3%	0	0.0%

	Very	Very Well Well		ell	Unsatisfactorily		Very Unsatisfactorily	
	Count	Row N %	Count	Row N %	Count	Row N %	Count	Row N %
27. If you're school was included in year one of the "refresh" how well did the process go at your school?	9	37.5%	14	58.3%	0	0.0%	1	4.2%

	Very Ex	tensively	Exter	sively	Somewhat		Not At All	
	Count	Row N %	Count	Row N %	Count	Row N %	Count	Row N %
28. To what extent does your school use currently available technology	11	29.7%	17	45.9%	9	24.3%	0	0.0%
29. Is the behavior of your students on campus better?	6	16.2%	22	59.5%	8	21.6%	1	2.7%
30. To what extent has faculty and staff morale improved on your campus?	8	25.0%	15	46.9%	6	18.8%	3	9.4%

|--|

	Strong	ly Agree	Ag	ree	Ne	eutral	I	Disagree	Strongly	Disagree
	Count	Row N %	Count	Row N %	Count	Row N %	Count	Row N %	Count	Row N %
1. Teachers set high, appropriate, and achievable goals for each student.	12	54.5%	10	45.5%	0	0.0%	0	0.0%	0	0.0%
2. School personnel sent good example for students at this school.	12	54.5%	9	40.9%	0	0.0%	1	4.5%	0	0.0%
3. An atmosphere of respect, trust, and pride towards adult exists and this school.	10	45.5%	9	40.9%	3	13.6%	0	0.0%	0	0.0%
4. There is open communication among parents/guardians, faculty and administrators.	9	40.9%	7	31.8%	5	22.7%	1	4.5%	0	0.0%
5. Teachers and administrators work well together at this school.	7	33.3%	10	47.6%	4	19.0%	0	0.0%	0	0.0%
6. We have fully implemented Professional Learning Communities.	4	18.2%	10	45.5%	8	36.4%	0	0.0%	0	0.0%
7. This school campus safe.	15	68.2%	6	27.3%	1	4.5%	0	0.0%	0	0.0%
8. This school campuses is kept clean and attractive.	18	81.8%	3	13.6%	0	0.0%	1	4.5%	0	0.0%
9. Schoolwide rules are enforced with fairness by school administrators.	8	36.4%	11	50.0%	2	9.1%	1	4.5%	0	0.0%
10. Principal and assistant principals listen to my concerns.	10	45.5%	8	36.4%	4	18.2%	0	0.0%	0	0.0%
11. Adequate instructional materials are available in the school.	7	33.3%	9	42.9%	5	23.8%	0	0.0%	0	0.0%
12. Quality leadership is provided by the Superintendent.	3	14.3%	2	9.5%	13	61.9%	2	9.5%	1	4.8%
13. Quality leadership is provided by the School Board.	2	9.1%	5	22.7%	10	45.5%	4	18.2%	1	4.5%

		4]	В		C		D		F
	Count	Row N %								
14. Teachers in your school?	16	72.7%	4	18.2%	2	9.1%	0	0.0%	0	0.0%
15. Administrative staff in your school?	13	59.1%	7	31.8%	1	4.5%	1	4.5%	0	0.0%
16. Regional office?	4	21.1%	6	31.6%	9	47.4%	0	0.0%	0	0.0%
17. Transportation Department?	9	45.0%	7	35.0%	3	15.0%	0	0.0%	1	5.0%
18. Curriculum and Instruction department?	9	45.0%	5	25.0%	6	30.0%	0	0.0%	0	0.0%
19. Instructional Technology department?	11	55.0%	5	25.0%	4	20.0%	0	0.0%	0	0.0%
20. Personnel department?	7	36.8%	8	42.1%	4	21.1%	0	0.0%	0	0.0%
21. Choice plan?	3	15.0%	2	10.0%	11	55.0%	2	10.0%	2	10.0%
22. Budget department?	2	11.1%	2	11.1%	11	61.1%	1	5.6%	2	11.1%
23. Auditing department?	2	10.5%	4	21.1%	13	68.4%	0	0.0%	0	0.0%
24. MIS department?	2	11.1%	1	5.6%	13	72.2%	2	11.1%	0	0.0%
25. Office of Professional Standards?	2	10.5%	7	36.8%	10	52.6%	0	0.0%	0	0.0%
26. School Board in Pinellas County?	3	15.0%	4	20.0%	9	45.0%	2	10.0%	2	10.0%

	Very	Well	Well		Unsatisfactorily		Very U	Insatisfactorily
	Count	Row N %	Count	Row N %	Count	Row N %	Count	Row N %
27. If you're school was included in year one of the "refresh" how well did the process go at your school?	7	46.7%	7	46.7%	1	6.7%	0	0.0%

	Very Ex	tensively	Extensively		Somewhat		Not At All	
	Count	Row N %	Count	Row N %	Count	Row N %	Count	Row N %
28. To what extent does your school use currently available technology	10	50.0%	9	45.0%	1	5.0%	0	0.0%
29. Is the behavior of your students on campus better?	2	11.8%	7	41.2%	7	41.2%	1	5.9%
30. To what extent has faculty and staff morale improved on your campus?	5	27.8%	5	27.8%	6	33.3%	2	11.1%

SCHOOL	HOSPITAL/HOMEBOUND	Count 31
--------	--------------------	-------------

	Strong	ly Agree	Ag	ree	Ne	eutral	I	Disagree	Strongly	Disagree
	Count	Row N %	Count	Row N %	Count	Row N %	Count	Row N %	Count	Row N %
1. Teachers set high, appropriate, and achievable goals for each student.	19	65.5%	5	17.2%	2	6.9%	3	10.3%	0	0.0%
2. School personnel sent good example for students at this school.	23	74.2%	4	12.9%	4	12.9%	0	0.0%	0	0.0%
3. An atmosphere of respect, trust, and pride towards adult exists and this school.	18	58.1%	8	25.8%	2	6.5%	2	6.5%	1	3.2%
4. There is open communication among parents/guardians, faculty and administrators.	14	45.2%	13	41.9%	1	3.2%	1	3.2%	2	6.5%
5. Teachers and administrators work well together at this school.	19	61.3%	7	22.6%	2	6.5%	1	3.2%	2	6.5%
6. We have fully implemented Professional Learning Communities.	19	61.3%	8	25.8%	3	9.7%	1	3.2%	0	0.0%
7. This school campus safe.	17	54.8%	11	35.5%	2	6.5%	1	3.2%	0	0.0%
8. This school campuses is kept clean and attractive.	10	32.3%	12	38.7%	3	9.7%	4	12.9%	2	6.5%
9. Schoolwide rules are enforced with fairness by school administrators.	15	53.6%	7	25.0%	4	14.3%	0	0.0%	2	7.1%
10. Principal and assistant principals listen to my concerns.	18	60.0%	7	23.3%	2	6.7%	2	6.7%	1	3.3%
11. Adequate instructional materials are available in the school.	12	41.4%	12	41.4%	4	13.8%	1	3.4%	0	0.0%
12. Quality leadership is provided by the Superintendent.	2	6.7%	7	23.3%	8	26.7%	6	20.0%	7	23.3%
13. Quality leadership is provided by the School Board.	2	6.7%	9	30.0%	7	23.3%	5	16.7%	7	23.3%

		A]	В		C		D		F
	Count	Row N %								
14. Teachers in your school?	24	80.0%	2	6.7%	2	6.7%	2	6.7%	0	0.0%
15. Administrative staff in your school?	19	65.5%	4	13.8%	3	10.3%	1	3.4%	2	6.9%
16. Regional office?	4	16.7%	8	33.3%	10	41.7%	2	8.3%	0	0.0%
17. Transportation Department?	1	5.9%	3	17.6%	12	70.6%	1	5.9%	0	0.0%
18. Curriculum and Instruction department?	9	32.1%	7	25.0%	11	39.3%	1	3.6%	0	0.0%
19. Instructional Technology department?	13	46.4%	7	25.0%	7	25.0%	1	3.6%	0	0.0%
20. Personnel department?	4	16.7%	10	41.7%	6	25.0%	2	8.3%	2	8.3%
21. Choice plan?	0	0.0%	1	4.3%	10	43.5%	6	26.1%	6	26.1%
22. Budget department?	0	0.0%	3	13.0%	12	52.2%	2	8.7%	6	26.1%
23. Auditing department?	1	6.7%	3	20.0%	11	73.3%	0	0.0%	0	0.0%
24. MIS department?	5	26.3%	4	21.1%	7	36.8%	1	5.3%	2	10.5%
25. Office of Professional Standards?	2	11.1%	5	27.8%	9	50.0%	1	5.6%	1	5.6%
26. School Board in Pinellas County?	2	6.5%	7	22.6%	9	29.0%	6	19.4%	7	22.6%

	Very	Well	Well		Unsatisfactorily		Very Unsatisfactorily	
	Count	Row N %	Count	Row N %	Count	Row N %	Count	Row N %
27. If you're school was included in year one of the "refresh" how well did the process go at your school?	14	60.9%	9	39.1%	0	0.0%	0	0.0%

	Very Ex	tensively	Exter	sively	Somewhat		Not At All	
	Count	Row N %	Count	Row N %	Count	Row N %	Count	Row N %
28. To what extent does your school use currently available technology	11	36.7%	14	46.7%	5	16.7%	0	0.0%
29. Is the behavior of your students on campus better?	4	22.2%	5	27.8%	7	38.9%	2	11.1%
30. To what extent has faculty and staff morale improved on your campus?	7	25.9%	7	25.9%	8	29.6%	5	18.5%

COLOGI	NORTH PINELLAS	Count
SCHOOL	SECONDARY	27

	Strongly Agree		Agree		Neutral		Disagree		Strongly	y Disagree	
	Count	Row N %	Count	Row N %	Count	Row N %	Count	Row N %	Count	Row N %	
1. Teachers set high, appropriate, and achievable goals for each student.	3	11.5%	15	57.7%	6	23.1%	2	7.7%	0	0.0%	
2. School personnel sent good example for students at this school.	8	30.8%	14	53.8%	2	7.7%	1	3.8%	1	3.8%	
3. An atmosphere of respect, trust, and pride towards adult exists and this school.	3	11.5%	5	19.2%	5	19.2%	7	26.9%	6	23.1%	
4. There is open communication among parents/guardians, faculty and administrators.	3	11.5%	16	61.5%	5	19.2%	1	3.8%	1	3.8%	
5. Teachers and administrators work well together at this school.	7	26.9%	11	42.3%	7	26.9%	0	0.0%	1	3.8%	
6. We have fully implemented Professional Learning Communities.	4	16.0%	11	44.0%	6	24.0%	3	12.0%	1	4.0%	
7. This school campus safe.	2	7.7%	1	3.8%	4	15.4%	8	30.8%	11	42.3%	
8. This school campuses is kept clean and attractive.	1	3.8%	13	50.0%	5	19.2%	5	19.2%	2	7.7%	
9. Schoolwide rules are enforced with fairness by school administrators.	6	23.1%	11	42.3%	4	15.4%	4	15.4%	1	3.8%	
10. Principal and assistant principals listen to my concerns.	11	42.3%	11	42.3%	1	3.8%	2	7.7%	1	3.8%	
11. Adequate instructional materials are available in the school.	2	7.7%	6	23.1%	6	23.1%	9	34.6%	3	11.5%	
12. Quality leadership is provided by the Superintendent.	0	0.0%	0	0.0%	4	16.0%	9	36.0%	12	48.0%	
13. Quality leadership is provided by the School Board.	0	0.0%	3	12.0%	7	28.0%	7	28.0%	8	32.0%	

	A		В		С		D			F
	Count	Row N %								
14. Teachers in your school?	6	23.1%	13	50.0%	5	19.2%	2	7.7%	0	0.0%
15. Administrative staff in your school?	12	46.2%	9	34.6%	3	11.5%	1	3.8%	1	3.8%
16. Regional office?	0	0.0%	4	19.0%	8	38.1%	6	28.6%	3	14.3%
17. Transportation Department?	1	4.0%	6	24.0%	14	56.0%	2	8.0%	2	8.0%
18. Curriculum and Instruction department?	0	0.0%	8	33.3%	8	33.3%	8	33.3%	0	0.0%
19. Instructional Technology department?	6	23.1%	14	53.8%	5	19.2%	1	3.8%	0	0.0%
20. Personnel department?	4	15.4%	9	34.6%	9	34.6%	2	7.7%	2	7.7%
21. Choice plan?	0	0.0%	5	20.0%	8	32.0%	4	16.0%	8	32.0%
22. Budget department?	0	0.0%	1	4.3%	8	34.8%	6	26.1%	8	34.8%
23. Auditing department?	1	5.0%	4	20.0%	11	55.0%	1	5.0%	3	15.0%
24. MIS department?	5	23.8%	7	33.3%	9	42.9%	0	0.0%	0	0.0%
25. Office of Professional Standards?	1	4.5%	6	27.3%	8	36.4%	5	22.7%	2	9.1%
26. School Board in Pinellas County?	0	0.0%	5	20.0%	10	40.0%	4	16.0%	6	24.0%

	Very Well		Very Well		Well		Unsatisfactorily		Very Unsatisfactoril	
	Count	Row N %	Count	Row N %	Count	Row N %	Count	Row N %		
27. If you're school was included in year one of the "refresh" how well did the process go at your school?	2	12.5%	14	87.5%	0	0.0%	0	0.0%		

	Very Extensively		nsively Extens		Somewhat		Not At All	
	Count	Row N %	Count	Row N %	Count	Row N %	Count	Row N %
28. To what extent does your school use currently available technology	3	12.0%	13	52.0%	9	36.0%	0	0.0%
29. Is the behavior of your students on campus better?	0	0.0%	5	21.7%	6	26.1%	12	52.2%
30. To what extent has faculty and staff morale improved on your campus?	0	0.0%	1	4.0%	6	24.0%	18	72.0%