New Construction

I. PROGRAM PHILOSOPHY

The primary program is viewed as part of the early childhood unit and incorporates developmentally appropriate practices into the curriculum. The intermediate program encompasses appropriate practices for that age group. The program provides a variety of learning experiences for students in all curricular areas including the academic subjects, physical development and an appreciation for the aesthetics.

II. PROGRAM GOALS

To provide students the opportunity to work individually and in small groups.

To provide students ready access to technology as tools for writing across the curriculum.

To provide the students with the opportunity to participate in large group interaction.

To provide the students with the opportunity to explore, to conjecture, to reason logically, as well as to use a variety of mathematical methods and technology effectively to solve problems.

To provide the students with the opportunity to read, write, speak, and listen.

To provide the opportunity for students to acquire knowledge of and appreciation of self, family, community, country, world, and culture.

To provide the students with the opportunity to use the scientific processes to acquire new knowledge.

To provide the opportunity for students to extend their knowledge and express themselves through the arts.

To provide the opportunity for students to be actively involved in the learning process with frequent movement to meet their developmental needs.

To prepare students to be thinkers, problem solvers, responsible, and self-directing.

To prepare students to be readers for information and enjoyment.

To prepare students to be writers for practical, academic, and creative purposes.

To prepare students to be lifelong learners.

III. PROGRAM ACTIVITIES

The elementary academic program activities include the following:

<u>Student Activities</u> - Students will engage in silent and oral reading, process writing and literature appreciation, small and large group discussions, and independent and group research. They will listen to tapes and other audio devices; view TV and other projected images, overhead projections, films and videotapes; work on projects, study maps, globes, charts, and use computers.

<u>Teacher Activities</u> - Teachers will plan, instruct, research, grade papers, develop tests and lesson plans, lead large and small group discussions, preview materials, and counsel.

New Construction

IV. ORGANIZATIONAL NOMENCLATURE

Teacher - Student Ratio:	1:18 (1-3) Class Size Reduction (CSR) 1:22 (4-5) (CSR)
Student Capacity per Period:	18 Primary for design, 108 per grade level 22 Intermediate for design, 110 per grade level
Total Number of Teachers:	18
Total Number of Aides:	1:13 teachers (If applicable)
Grade Levels or Age Levels for Which Program is intended:	1-3, 4-5
Hours per Day Space Will Be Used:	6

V. INNOVATIONS, EXPERIMENTAL IDEAS, OTHER PLANNED USES

NA

VI. SQUARE FOOTAGE CHANGES EXPLANATION THAT VARIES FROM APPROVED FACILITIES LIST

NA

Melrose Elementary School Primary Classroom - New Construction

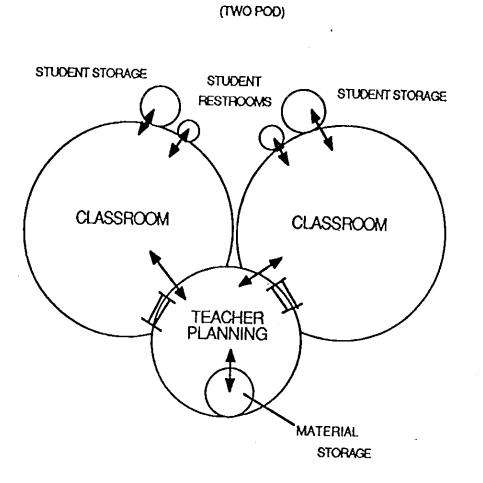
VII. PROGRAM FACILITIES LIST

	-						
FISH CODE	NO. OF AREAS	DESCRIPTION OF AREAS	NO. OF STAFF PER AREA	NO. OF STUDENTS PER AREA	NO. OF STUDENTS TOTAL	NET SQ. FT. PER UNIT	NET SQ. FT. TOTAL
		NEW CONSTRUCTION:					
001	10	Primary (1-3) Classrooms	1	18	288	755	7,550
808	10	Material Storage				100	1,000
811	4	Storage, Outside (5 @ 50 sq. ft. comb	pined)			250	
813	10	Student Storage				40	
814	10	Student Restrooms				45	450
		Total Teacher Stations	10				
		·		•	SUBTOTAL N		10,400
					6% FOR ME		624
			004055			ET SQ. FT.	11,024
		27% FOR	GRADES	PRE-SCHOOL	. THROUGH G 5 FOR MIDDLE		2,976
		<u> </u>			4% FOR HIGH		
CIRCULATION, WALLS, ETC.				3	TOTAL GROS		14,000
							14,000
L	1		1	I			L

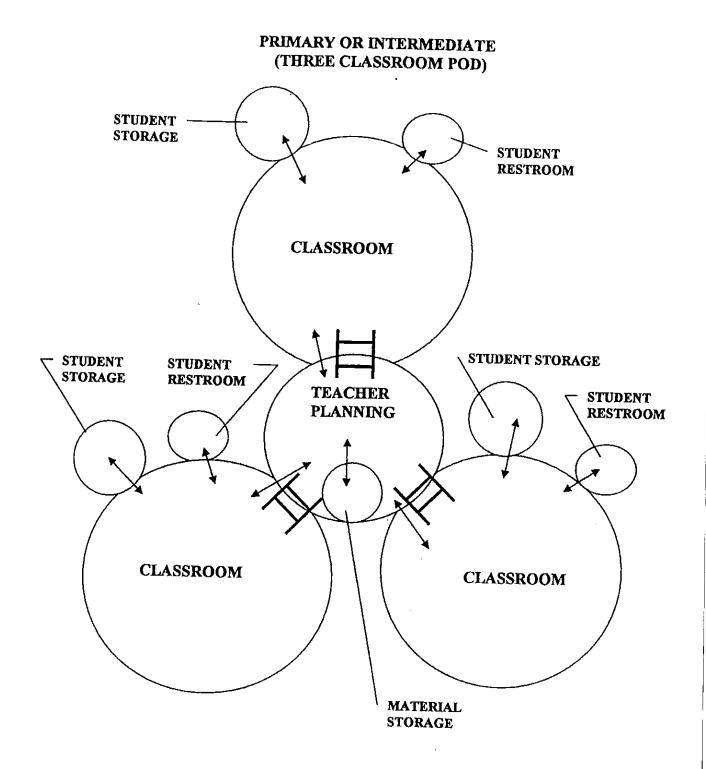
Melrose Elementary School Intermediate Classroom - New Construction

VII. PROGRAM FACILITIES LIST

FISH CODE	NO. OF AREAS	DESCRIPTION OF AREAS	NO. OF STAFF PER AREA	NO. OF STUDENTS PER AREA	NO. OF STUDENTS TOTAL	NET SQ. FT. PER UNIT	NET SQ. FT. TOTAL
		NEW CONSTRUCTION:	//				
		NEW CONSTRUCTION:					
002	8	Intermediate (4-5) Classrooms	1	22	176	800	6,400
808	8	Material Storage	1		170	100	
811	8	Storage, Outside				50	400
815	3	Student Restrooms - Maile (from stud	lont allocati	() ()		60	180
816	3	Student Restrooms - Female (from stud				60	180
816	3	Student Restrooms - Female (from st	udent alloca	atilon)		60	180
		Total Teacher Stations	8				
					SUBTOTAL N		7,960
					6% FOR ME		478
		~~~~~~~~~~~~~~~~~~~~~~~~~~~~~~~~~~~~~~~	004555			ET SQ. FT.	8,438
		27% FOR	GRADES		THROUGH G		2,278
CIRCULATION, WALLS, ETC.							
					TOTAL GROS	SS SQ. FT.	10,716



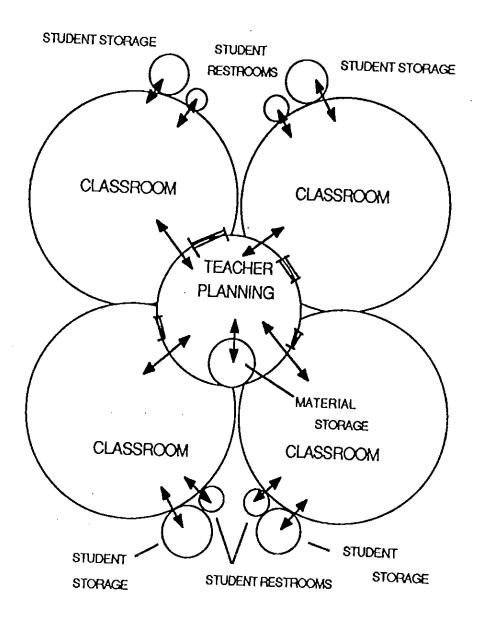
PRIMARY OR INTERMEDIATE



٩.

# PRIMARY OR INTERMEDIATE

(FOUR CLASSROOM POD).



## New Construction

#### VIII. PROGRAM FURNITURE AND EQUIPMENT REQUEST FORM *Shown on Plans #purchased and Installed by Contractor

Space or Area Nu Four-Teacher Units

Number of Items (Per Pod) Description of Furniture/Equipment Needed

Instructional Pod (4 teacher units) Primary and Intermediate

	Interm.	<u>FURNITURE</u>
*112	*132	Individual Student Tables with adjustable legs
*8	*8	Trapezoidal Tables with adjustable legs
*4	*4	Kidney Shaped Tables, 48" diameter,
		w/adjustable legs
40		14" Stackable Chairs
85	60	16" Stackable Chairs
4	80	18" Stackable Chairs
*8	*8	Freestanding Storage Units, 48"W x 24"D x
°,	•	30"H, with adjustable shelves with doors and
		recessed hinges
*4	*4	Freestanding Shelving, 60"H x 12"D x 36"W,
4	4	with adjustable shelves
*0	*0	
*8	*8	Freestanding Shelving, 40"H x 12"D x 36"W,
		with adjustable shelves
4	4	File Cabinets, Four-Drawer, Steel, Suspension,
		without Locks
4	4	Study Carrels, Two Place, Wet, with adjustable
		legs
4	4	Computer Tables
4		Library Display Shelves
4		Big Book Display and Storage
		EQUIPMENT
4	4	Document Cameras
4	4	Cassette Recorders
4	1	Record Players
*#4	*#4	All-in-One Smart Board (interactive white board)
		Including an attached projector.
*4	*4	Sound enhancement equipment system
•	·	including amplifiers, speakers and microphones.
4	4	Video Recorders
4	4	Listening Centers
-	-	Drojector Cort 42" H
1	1	Projector Cart 42" H
4	4	Projector Carts 26" H
8	8	Wastebaskets
8	8	Wall Maps, Spring Roller, Assorted (U.S. and
		World)
1	1	Map and Globe Cart (One Primary and One
		Intermediate per school)
4	4	Pencil Sharpeners
4	4	Flags and Wall Holders
*#	*#	Paper Towel and Soap Dispensers should be
		adjacent to all sink areas (must fit county bid
		paper towels)
4		Easels
4	4	Computers
•		

New Construction

#### VIII. PROGRAM FURNITURE AND EQUIPMENT REQUEST FORM *Shown on Plans #purchased and Installed by Contractor

<u>Space or Area</u> <u>Number of Items (Per Pod)</u> <u>Description of Furniture/Equipment Needed</u> Four-Teacher Units (continued)

Teacher Preparation, Conference, Storage (per 4 member pod)

<u>Prim.</u> *4 8 *1 *1 4 1	<u>Interm</u> . *4 8 *1 *1 4 1	<b>FURNITURE</b> Teacher Stations with One Lockable Drawer Adult Chairs Rectangular Table, 30" x 60" Wardrobe, 60"H x 48"W x 30"D with Key Lock and Recessed Hinges File Cabinets, Four-Drawer, Steel, Suspension Step Stool, 15" High, with Ribbed Rubber Stair Tread
1 4 1 *#	1 4 1 *#	<b>EQUIPMENT</b> Pencil Sharpener Wastebaskets Paper Cutter, 18" Paper Towel and soap dispensers should be adjacent to all sink areas (must fit county bid

paper towels)

#### New Construction

#### VIII. PROGRAM FURNITURE AND EQUIPMENT REQUEST FORM *Shown on Plans #purchased and Installed by Contractor

Space or Area Num Three-Teacher Units

Number of Items (Per Pod) Description of Furniture/Equipment Needed

Instructional pod (3 teachers units) Primary adjustable

<u>Primary</u> *84 *6	<u>FURNITURE</u> Individual Student Tables with adjustable legs Trapezoidal Tables with adjustable legs
*3	Kidney Shaped Tables, 48" diameter, with adjustable legs
30	14" Stackable Chairs
60	16" Stackable Chairs
3	18" Stackable Chairs
*6	Freestanding Storage Units, 48"W x 24"D x 30"H, with adjustable shelves with doors and recessed hinges
*3	Freestanding Shelving, 60"H x 12"D x 36"W, with adjustable shelves
*6	Freestanding Shelving, 40"H x 12"D x 36"W, with adjustable shelves
3	File Cabinets, Four-Drawer, Steel, Suspension, without Locks
3	Study Carrels, Two Place, Wet, with adjustable legs
3	Computer Tables
3	Library Display Shelves
3	Big Book Displays and Storage
	EQUIPMENT
3	Document Camera
3 3	Document Camera Cassette Recorders
3 3	Document Camera Cassette Recorders Record Players
3 3 *#3	Document Camera Cassette Recorders Record Players All-in-One Smart Board (interactive white board) including an attached projector.
3 3	Document Camera Cassette Recorders Record Players All-in-One Smart Board (interactive white board)
3 3 *#3 *3 3	Document Camera Cassette Recorders Record Players All-in-One Smart Board (interactive white board) including an attached projector. Sound enhancement equipment system including amplifiers, speakers and microphones. Video Recorders
3 3 *#3 *3 3 3	Document Camera Cassette Recorders Record Players All-in-One Smart Board (interactive white board) including an attached projector. Sound enhancement equipment system including amplifiers, speakers and microphones. Video Recorders Listening Centers
3 3 *#3 *3 3 3 1	Document Camera Cassette Recorders Record Players All-in-One Smart Board (interactive white board) including an attached projector. Sound enhancement equipment system including amplifiers, speakers and microphones. Video Recorders Listening Centers Projector Cart 42" H
3 3 *#3 *3 3 3 1 3	Document Camera Cassette Recorders Record Players All-in-One Smart Board (interactive white board) including an attached projector. Sound enhancement equipment system including amplifiers, speakers and microphones. Video Recorders Listening Centers Projector Cart 42" H Projector Carts 26" H
3 3 *#3 *3 3 3 1 3 6	Document Camera Cassette Recorders Record Players All-in-One Smart Board (interactive white board) including an attached projector. Sound enhancement equipment system including amplifiers, speakers and microphones. Video Recorders Listening Centers Projector Cart 42" H Projector Carts 26" H Wastebaskets
3 3 *#3 *3 3 3 1 3 6 6 6	Document Camera Cassette Recorders Record Players All-in-One Smart Board (interactive white board) including an attached projector. Sound enhancement equipment system including amplifiers, speakers and microphones. Video Recorders Listening Centers Projector Cart 42" H Projector Cart 42" H Projector Carts 26" H Wastebaskets Wall Maps, Spring Roller, Assorted (U.S. and World)
3 3 *#3 *3 3 3 1 3 6 6 6 1	Document Camera Cassette Recorders Record Players All-in-One Smart Board (interactive white board) including an attached projector. Sound enhancement equipment system including amplifiers, speakers and microphones. Video Recorders Listening Centers Projector Cart 42" H Projector Cart 26" H Wastebaskets Wall Maps, Spring Roller, Assorted (U.S. and World) Map and Globe Cart (one per school)
3 3 *#3 *3 3 3 1 3 6 6 6 1 3	Document Camera Cassette Recorders Record Players All-in-One Smart Board (interactive white board) including an attached projector. Sound enhancement equipment system including amplifiers, speakers and microphones. Video Recorders Listening Centers Projector Cart 42" H Projector Carts 26" H Wastebaskets Wall Maps, Spring Roller, Assorted (U.S. and World) Map and Globe Cart (one per school) Pencil Sharpeners
3 3 *#3 *3 3 3 1 3 6 6 6 1 3 3 3	Document Camera Cassette Recorders Record Players All-in-One Smart Board (interactive white board) including an attached projector. Sound enhancement equipment system including amplifiers, speakers and microphones. Video Recorders Listening Centers Projector Cart 42" H Projector Carts 26" H Wastebaskets Wall Maps, Spring Roller, Assorted (U.S. and World) Map and Globe Cart (one per school) Pencil Sharpeners Flags and Wall Holders
3 3 *#3 3 3 1 3 6 6 6 1 3 3 *#	Document Camera Cassette Recorders Record Players All-in-One Smart Board (interactive white board) including an attached projector. Sound enhancement equipment system including amplifiers, speakers and microphones. Video Recorders Listening Centers Projector Cart 42" H Projector Carts 26" H Wastebaskets Wall Maps, Spring Roller, Assorted (U.S. and World) Map and Globe Cart (one per school) Pencil Sharpeners Flags and Wall Holders Paper Towel and Soap Dispensers should be adjacent to all sink areas
3 3 *#3 *3 3 3 1 3 6 6 6 1 3 3 3	Document Camera Cassette Recorders Record Players All-in-One Smart Board (interactive white board) including an attached projector. Sound enhancement equipment system including amplifiers, speakers and microphones. Video Recorders Listening Centers Projector Cart 42" H Projector Carts 26" H Wastebaskets Wall Maps, Spring Roller, Assorted (U.S. and World) Map and Globe Cart (one per school) Pencil Sharpeners Flags and Wall Holders Paper Towel and Soap Dispensers should be

#### New Construction

#### VIII. PROGRAM FURNITURE AND EQUIPMENT REQUEST FORM *Shown on Plans #purchased and Installed by Contractor

<u>Space or Area</u> <u>Number of Items (Per Pod)</u> <u>Description of Furniture/Equipment Needed</u> Three-Teacher Units (continued)

Teacher Preparation, Conference, Storage (per 3 member unit)

<u>Primary</u> *3 6 *1 *1	<b>FURNITURE</b> Teacher Stations with One Lockable Drawer Adult Chairs Rectangular Table, 30" x 60" Wardrobe, 60"H x 48"W x 30"D, with key lock and recessed hinges
3 1	File Cabinets, Four-Drawer, Steel, Suspension Step Stool, 15" High with Ribbed Rubber Stair Tread
1 3 1 *#	<b>EQUIPMENT</b> Pencil Sharpener Wastebaskets Paper Cutter, 18" Paper Towel and Soap Dispensers should be adjacent to all sink areas (must fit county bid paper towels)

#### **Two-Teacher Units**

Instructional Pod (2 teacher units) Primary and Intermediate

	Interm.	FURNITURE
*56 *4	*66 *4	Individual Student Tables with adjustable legs
4 *2	4 *2	Trapezoidal Tables with adjustable legs
Z	Z	Kidney Shaped Tables, 48" diameter, w/adjustable legs
20	14"	Stackable Chairs
42	30	16" Stackable Chairs
2	40	18" Stackable Chairs
*4	*4	Freestanding Storage Units, 48"W x 24"D x
		30"H, with adjustable shelves with doors and
		recessed hinges
*2	*2	Freestanding Shelving, 60"H x 12"D x 36"W,
		with adjustable shelves
*4	*4	Freestanding Shelving, 40"H x 12"D x 36"W,
		with adjustable shelves
2	2	File Cabinets, Four-Drawer, Steel, Suspension,
		without Locks
2	2	Study Carrels, Two Place, Wet, with adjustable
		legs
2	2	Computer Tables
2		Library Display Shelves
2		Big Book Display and Storage

#### New Construction

#### PROGRAM FURNITURE AND EQUIPMENT REQUEST FORM VIII. *Shown on Plans #purchased and Installed by Contractor

<u>Space or Area</u> Number of Items (Per Pod) Description of Furniture/Equipment Needed **Two-Teacher Units (continued)** 

Instructional Pod (2 teacher units) Primary and Intermediate

Prim.	Interm.	EQUIPMENT
2	2	Document Cameras
2	2	Cassette Recorders
2	1	Record Players
*#2	*#2	All-in-One Smart Board (interactive white board) including an attached projector.
*2	*2	Sound enhancement equipment system
		including amplifiers, speakers and microphones.
2	2	Video Recorders
2	2	Listening Centers
2 1	1	Projector Cart 42" H
2	2	Projector Carts 26" H
4	4	Wastebaskets
4	4	Wall Maps, Spring Roller, Assorted (U.S. and World)
1	1	Map and Globe Cart (one Primary and one Intermediate per school)
2	2	Pencil Sharpeners
2	2	Flags and Wall Holders
- *#	_ *#	Paper Towel and Soap Dispensers should be adjacent to all sink areas (must fit county bid paper towels)
2		Easels
2	2	Computers

Teacher Preparation, Conference, Storage (per 2 member Pod)

<u>Prim.</u> *2 4 *1 *1	<u>Interm</u> . *2 4 *1 *1	<b>FURNITURE</b> Teacher Stations with One Lockable Drawer Adult Chairs Rectangular Table, 30" x 60" Wardrobe, 60"H x 48"W x 30"D with Key Lock
2 1	2 1	and Recessed Hinges File Cabinets, Four-Drawer, Steel, Suspension Step Stool, 15" High, with Ribbed Rubber Stair Tread
1 2 1 *#	1 2 1 *#	<b>EQUIPMENT</b> Pencil Sharpener Wastebaskets Paper Cutter, 18" Paper Towel and soap dispensers should be adjacent to all sink areas (must fit county bid paper towels)

#### New Construction

#### IX. SPECIAL CONSIDERATIONS

• <u>Water</u>

Classroom - Sinks (with counter) gooseneck, cold water only.

Restroom – Sinks – cold water only. (Accessible cabinetry acceptable)

One (1) refrigerated water fountain per classroom.

Each group restroom (toilet) shall have a hose bibb and a floor drain.

- Built-in Cabinetry
  - A. Built-in work counter

Counter - 30"H x 6'L x 24"D with plastic top - closed with adjustable shelving. One per classroom and one per teacher in each teacher planning area. A four member pod gets four, three member pod three and two member pod two.

B. Built-in cabinets/shelving

Above counter cabinets 30"H x 6'L x 16"D - closed with adjustable shelving. One per classroom and one per teacher in each teacher planning area. A four member pod gets four, three member pod three and two member pod two. Install 18" above base cabinets.

Shelving - one per classroom and one per teacher in each teacher planning area. 72"H x 6'L x 18"D with doors. Shelving for three-member pod 72"H x 9'L x 18"D with doors. NOTE: Clear span of all shelves shall be no more than 30 inches.

One cabinet lockable in classroom and one lockable in teacher planning.

Each classroom will have student storage built-ins. In the Primary Grades it will be cubbies 8" H x 1' L x 16" D minimum of 25. The same area in the Intermediate Grades will be open, adjustable shelving minimum of 16" deep. No drawers in any cabinets/counters.

Material Storage - Heavy Duty Metal One 4 foot section 30"D, 6'H One 8 foot section 18"D, 6'H

Provide a 3' x 3' corner cabinet with 24" deep adjustable shelves.

#### New Construction

#### IX. SPECIAL CONSIDERATIONS (continued)

- Built-in Cabinetry (continued)
  - C. Built-in Instructional Aids

Interchangeable board spaces for two 4 ft. x 8 ft. magnetic whiteboards and two 4 ft. x 8 ft. bulletin boards, and one 4 ft. x 4 ft. bulletin board. Frieze area above whiteboards and bulletin boards (12" wide - length of whiteboards and bulletin boards). Magnetic whiteboards to have Eraser Tray, Flag Holder and demountable Map Railing. Place frieze 84 to 97 inches from the floor. Allow space approximately 6'-0" on the teaching wall between the two magnetic whiteboards for the installation of an interactive white board to be provided by the district.

All adjustable wall mounts for boards are to be mounted to the wall 24" from the floor and to extend no more than 5' up the wall or the top of the board to be no more than 84 inches from the floor.

Provide cabinet with two shelves for sound enhancement equipment and amplifier. Cabinet and equipment shall be located at, or adjacent to, the major teaching wall on the interactive whiteboard connection side. The cabinet shall be 17 inches wide and 25 inches deep with a slide tray top (4 inches high), fold up side shelf (approximately 12 inches wide and 15 inches long) and two doors (one on front and the other on opposite side of fold up shelf). The slide Tray shall hold a document presenter provided by owner. The back of the cabinet must allow connections of white speaker wire for the four speakers used with sound enhancement equipment, a network connection, connection to interactive whiteboard and power.

The gathering area will have 3 open shelves for student's selection of reading books. Allow for up to a 16 inch tall book on at least one of the shelves.

All teaching spaces to have minimum per S.R.E.F.

• Other Considerations

Back Pack Storage: Built-in (minimum of 25 per classroom primary and 28 intermediate) 14 inches wide x 12 inches tall x 15 inches deep -- total approximately 48 inches high. The design for the back pack storage needs to be approved by the Prekindergarten-12 Curriculum Services.

See attached playground equipment specifications. The program supervisor will specify the exact playground equipment needed.

Outdoor Playground (Recreational and Physical Education Equipment) - All foundation must be at least 8" underground. Cement anchor must be sufficient as not to allow the structure to move when shaken. All equipment must meet or exceed the Consumer Product Safety Commission (CPSC), American Society for Testing Materials (ASTM), and the Americans with Disabilities Act (ADA) guidelines for construction, structure integrity and appropriate safety zones and fall depths below and around equipment. The installer should provide a performance bond. Interlocking safety tread mats (free draining design) to be installed under slide exit, under tire swings, and swinging bridge exit. See Physical Education section for additional installation requirements.